

Vietnam



Country report card - under-5s

This report card contains the latest data available on the Global Obesity Observatory on overweight and obesity for children under 5. Where available, data on common and relevant obesity drivers and comorbidities are also presented.




Rischio nazionale di obesitĂ *6,5/10This is a composite â obesity riskâ oscore (out of 10, the highest risk) based on obesity prevalence, rate of increase, likelihood of meeting the 2025 target, treatment indicator and childhood stunting levels. Rischio di obesitĂ infantile *4,5/11This is a â risk scoreâ for each countryâ s likelihood of having or acquiring a major childhood obesity problem during the 2020s, taking account of current prevalence levels and risk for future obesity (based on stunting among infants, maternal obesity, maternal smoking, and breastfeeding rates).
*Sulla base di dati stimati. Per maggiori informazioni consultare le Pubblicazioni



Prevalenza dell'obesitÃ

0-5 years, 2020



EtÃ:	0-5
Dimensioni del campione:	97920
Riferimenti:	Surveillance: Viet Nam National Nutrition Surveillance Network. 2020




Note (disponibile solo in inglese):	UNICEF/WHO/World Bank Joint Child Malnutrition Estimates Expanded Database: Overweight (Survey Estimates), May 2023, New York. For more information about the methodology, please consult https://data.unicef.org/resources/jme-2023-country-consultations/ Percentage of children under 5 years of age falling above 2 standard deviations (moderate and severe) from the median weight-for-height of the reference population.
Definizioni (disponibile solo in inglese):	=>+2SD



Sovrappeso/obesità per istruzione

0-5 years, 2010-2011



Dimensioni 3568 del campione:

Riferimenti: MICS: Viet Nam multiple indicator cluster survey 2011 (MICS), final report. Ha Noi, Viet Nam, 2011




Note (disponibile solo in inglese):	UNICEF/WHO/World Bank Joint Child Malnutrition Estimates Expanded Database: Overweight (Survey Estimates), May 2023, New York. For more information about the methodology, please consult https://data.unicef.org/resources/jme-2023-country-consultations/ Percentage of children under 5 years of age falling above 2 standard deviations (moderate and severe) from the median weight-for-height of the reference population.
Definizioni (disponibile solo in inglese):	=>+2SD



Sovrappeso/obesità per regione

0-5 years, 2010-2011



Dimensioni	3568
del campione:	

Riferimenti: MICS: Viet Nam multiple indicator cluster survey 2011 (MICS), final report. Ha Noi, Viet Nam, 2011

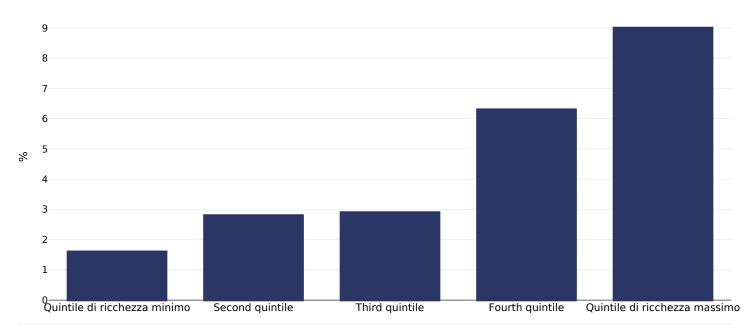


Note (disponibile solo in inglese):	UNICEF/WHO/World Bank Joint Child Malnutrition Estimates Expanded Database: Overweight (Survey Estimates), May 2023, New York. For more information about the methodology, please consult https://data.unicef.org/resources/jme-2023-country-consultations/ Percentage of children under 5 years of age falling above 2 standard deviations (moderate and severe) from the median weight-for-height of the reference population.
Definizioni (disponibile solo in inglese):	=>+2SD



Sovrappeso/obesità per gruppo socio-economico 0-5 years, 2010-2011

Sovrappeso o obesità



Dimensioni del campione:

Riferimenti: MICS: Viet Nam multiple indicator cluster survey 2011 (MICS), final report. Ha Noi, Viet Nam, 2011

Note (disponibile solo in inglese): UNICEF/WHO/World Bank Joint Child Malnutrition Estimates Expanded Database: Overweight (Survey Estimates), May 2023, New York. For more information about the methodology, please consult https://data.unicef.org/resources/jme-2023-country-consultations/ Percentage of children under 5 years of age falling above 2 standard deviations (moderate and severe) from the median weight-for-height of the reference population.

Definizioni (disponibile solo in inglese): =>+2SD




Sovrappeso/obesità per etnia

Ethnic groups are as defined by publication of origin and are not as defined by WOF. In some instances ethnicity is conflated with nationality and/or race.



Double burden of underweight & overweight

0-5 years, 2010-2011




Tipo di sondaggio:	Misurato
EtÃ:	0-5
Riferimenti:	UNICEF data available at https://data.unicef.org/topic/nutrition/malnutrition/ (last accessed 12.03.25)



Note (disponibile solo in inglese): Children under 5 falling below -2 standard deviations from the median height for age and falling at or above +2 standard deviations from the median weight-for-height of the reference population



% di neonati da 0-5 mesi allattati esclusivamente al seno 0-5 years, 2007-2023



Riferimenti:

Survey measuring Viet Nam Sustainable Development Goal indicators on Children and Women 2020-2021, Survey Findings Report. Ha Noi, Viet Nam: General Statistics Office

Note (disponibile solo in inglese): Full details are available. Original citation United Nations Children's Fund, Division of Data, Analysis, Planning and Monitoring (2023). Global UNICEF Global Databases: Infant and Young Child Feeding: Exclusive breastfeeding, New York, October 2023.



PDF created on July 16, 2025