

Report card Tokelau



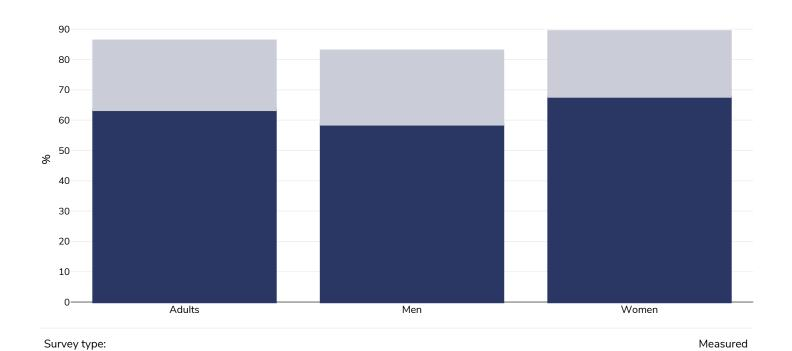
Contents	Page
Obesity prevalence	2
Prevalence of less than daily fruit consumption	3
Prevalence of less than daily vegetable consumption	4
Diabetes prevalence	5
Contextual factors	6



Obesity prevalence

Adults, 2005






Age: 15-64
Sample size: 586
Area covered: National
References: STEPS Survey Tokelau 2005, available at https://extranet.who.int/ncdsmicrodata/index.php/catalog/683 (last accessed 16.10.20)--

Unless otherwise noted, overweight refers to a BMI between 25kg and 29.9kg/m², obesity refers to a BMI greater than 30kg/m².



Prevalence of less than daily fruit consumption

Children, 2014



Survey type: Measured
Age: 12-17

References:

Global School-based Student Health Surveys. Beal et al (2019). Global Patterns of Adolescent Fruit, Vegetable, Carbonated Soft Drink, and Fast-food consumption: A meta-analysis of global school-based student health surveys. Food and Nutrition Bulletin. https://doi.org/10.1177/0379572119848287. Sourced from Food Systems Dashboard

 $\underline{\text{http://www.foodsystemsdashboard.org/food-system}}$


Definitions:

 $\label{prevalence} Prevalence\ of\ less-than-daily\ fruit\ consumption\ (\%\ less-than-daily\ fruit\ consumption)$



Prevalence of less than daily vegetable consumption

Children, 2014



Survey type: Measured
Age: 12-17

References:

Beal et al. (2019). Global Patterns of Adolescent Fruit, Vegetable, Carbonated Soft Drink, and Fast-food consumption: A meta-analysis of global school-based student health surveys. Food and Nutrition Bulletin.

 $\underline{\text{https://doi.org/10.1177/0379572119848287}} \ \text{sourced from Food Systems Dashboard}$

http://www.foodsystemsdashboard.org/food-system

Definitions:

Prevalence of less-than-daily vegetable consumption (% less-than-daily vegetable consumption)



Diabetes prevalence



Contextual factors

Disclaimer: These contextual factors should be interpreted with care. Results are updated as regularly as possible and use very specific criteria. The criteria used and full definitions are available for download at the bottom of this page.



Labelling

Is there mandatory nutrition labelling?	×
Front-of-package labelling?	×
Back-of-pack nutrition declaration?	×
Color coding?	×
Warning label?	×





Regulation and marketing

Are there fiscal policies on unhealthy products?	×
Tax on unhealthy foods?	X
Tax on unhealthy drinks?	×
Are there fiscal policies on healthy products?	X
Subsidy on fruits?	×
Subsidy on vegetables?	×
Subsidy on other healthy products?	×
Mandatory limit or ban of trans fat (all settings)?	X
Mandatory limit of trans fats in place (all settings)?	×
Ban on trans-fats or phos in place (all settings)?	X
Are there any mandatory policies/marketing restrictions on the promotion of unhealthy food/drinks to children?	X
Mandatory restriction on broadcast media?	X
Mandatory restriction on non-broadcast media?	×
Voluntary policies/marketing restrictions on the promotion of unhealthy food/drinks to children?	×
Are there mandatory standards for food in schools?	X
Are there any mandatory nutrient limits in any manufactured food products?	X
Nutrition standards for public sector procurement?	X





Political will and support

National obesity strategy or nutrition and physical activity national strategy?	X
National obesity strategy?	×
National childhood obesity strategy?	×
Comprehensive nutrition strategy?	×
Comprehensive physical activity strategy?	×
Evidence-based dietary guidelines and/or RDAs?	X
National target(s) on reducing obesity?	X
Guidelines/policy on obesity treatment?	X
Promotion of breastfeeding?	X
Monitoring and surveillance	
Monitoring of the prevalence and incidence for the main obesity-related NCDs and risk factors?	~
Within 5 years?	~
Governance and resource	
Multi-sectoral national co-ordination mechanism for obesity or nutrition (including obesity)?	X
Key	
Present Present (voluntary) Incoming Absent Duknow	n

Last updated September 13, 2022

PDF created on August 29, 2023