

Reunion



Country report card - adults

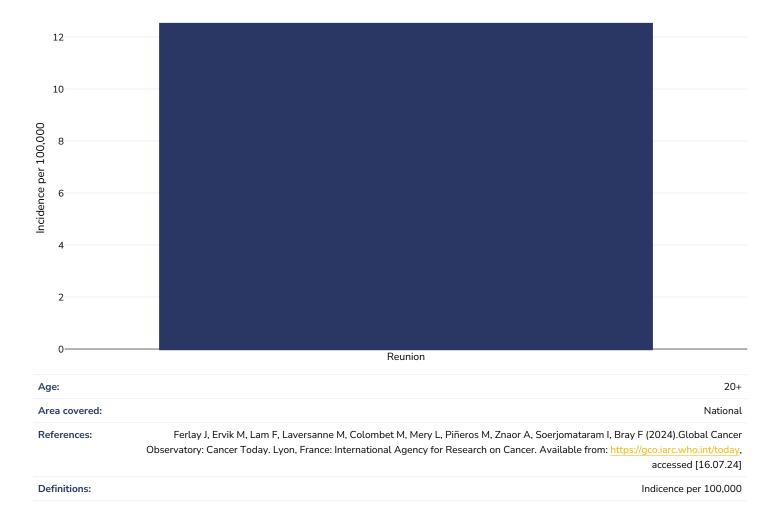
This report card contains the latest data available on the Global Obesity Observatory on overweight and obesity for adults. Where available, data on common and relevant obesity drivers and comorbidities are also presented.



| Contents | Page |
|---|------|
| Oesophageal cancer | 3 |
| Breast cancer | 5 |
| Colorectal cancer | 6 |
| Pancreatic cancer | 8 |
| Gallbladder cancer | 10 |
| Kidney cancer | 12 |
| Cancer of the uterus | 14 |
| Diabetes prevalence | 15 |
| Ovarian Cancer | 16 |
| Leukemia | 17 |
| Leukemia | 19 |
| Liver and intrahepatic bile duct Cancer | 21 |
| Multiple Myeloma | 23 |
| Non Hodgkin Lymphoma | 25 |
| Thyroid Cancer | 27 |



Oesophageal cancer







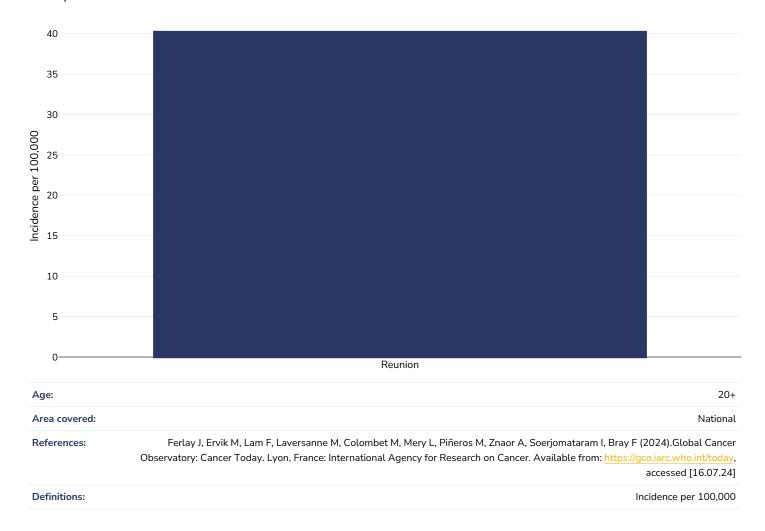


Breast cancer






Colorectal cancer









Pancreatic cancer





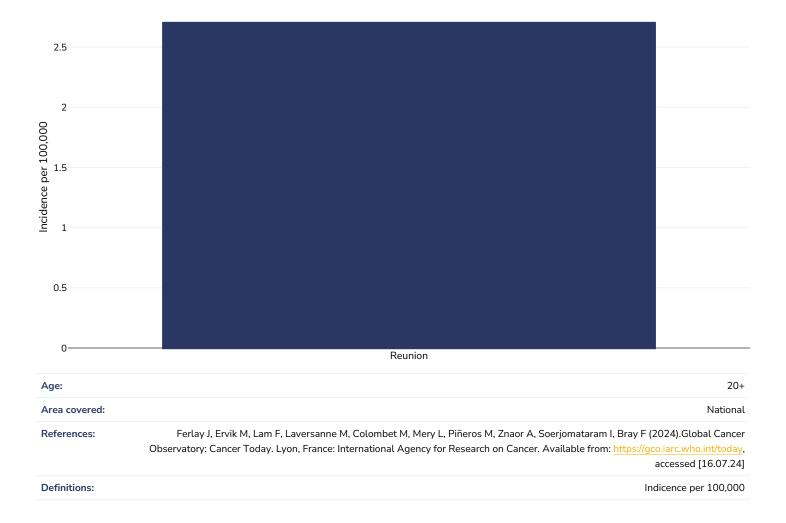




Gallbladder cancer

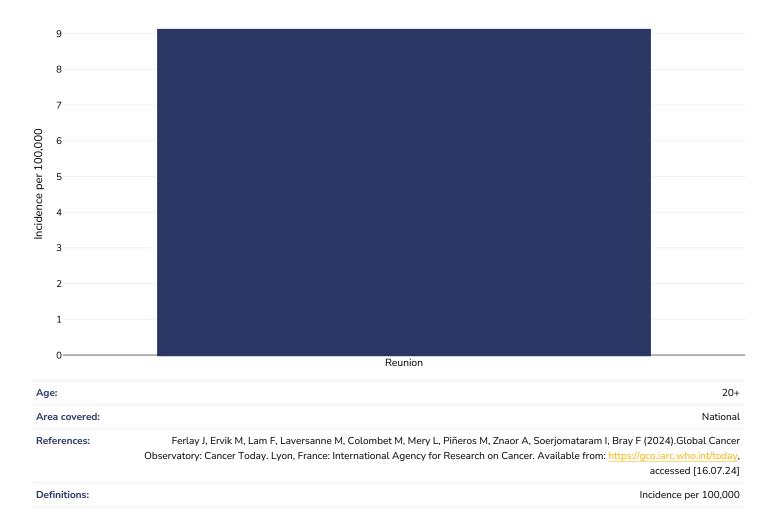




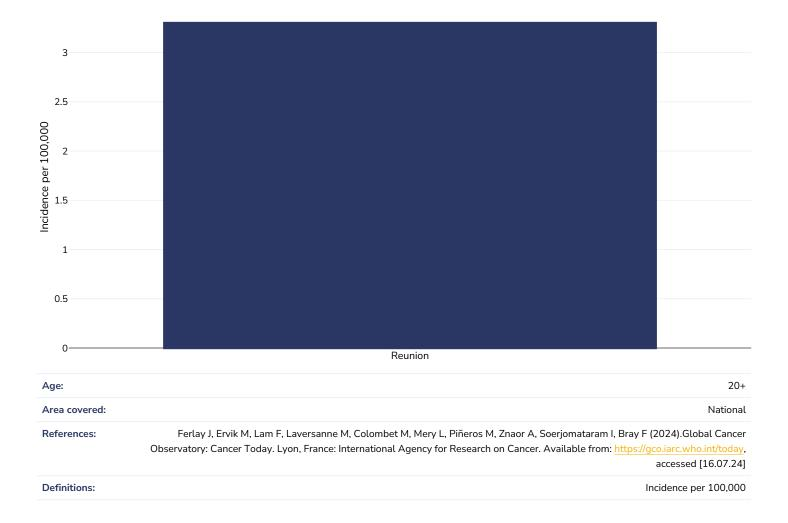




Kidney cancer











Cancer of the uterus





Diabetes prevalence

Adults, 2017



References:

Reproduced with kind permission of IDF, International Diabetes Federation. IDF Diabetes Atlas, 8th edition. Brussels, Belgium: International Diabetes Federation, 2017. http://www.diabetesatlas.org


Definitions:

Diabetes age-adjusted comparative prevalence (%).



Ovarian Cancer

Women, 2022



accessed [16.07.24]

Definitions: Incidence per 100,000



Leukemia

| Men, 2022 | | | | | | | |
|-----------------|-----------|----------------------|------------------------|---------------------|--|-----------------------|-------------|
| 4 | | | | | | | |
| 3 | | | | | | | |
| 2 | | | | | | | |
| 1 | | | | | | | |
| 0 | | | | | | | |
| ⁻¹ 1 | 0 | 1 | 2 | 3 | 4 | 5 | 6 |
| Age: | | | | | | | 20+ |
| Area covered: | | | | | | | National |
| References: | | | | | Znaor A, Soerjomataran n Cancer. Available fror | | .int/today, |
| Definitions: | | | | | | Incidence pe | r 100,000 |
| | Unless ot | herwise noted, overw | reight refers to a BMI | between 25kg and 29 | 0.9kg/m², obesity refers | to a BMI greater thar | 30kg/m². |



| Women, 202 | 22 | | | | | | |
|------------------|------------|----------------------|-------------------------|---|------------------------|-----------------------|-------------|
| 4 | | | | | | | |
| 3 | | | | | | | |
| 2 | | | | | | | |
| 1 | | | | | | | |
| 0 | | | | | | | |
| ⁻¹ _1 | 0 | 1 | 2 | 3 | 4 | 5 | 6 |
| Age: | | | | | | | 20+ |
| Area covered: | | | | | | | National |
| References: | | | | l, Mery L, Piñeros M, Zr gency for Research on | | | .int/today, |
| Definitions: | | | | | | Incidence pe | r 100,000 |
| | Unless oth | erwise noted, overwe | eight refers to a BMI I | between 25kg and 29. | 9kg/m², obesity refers | to a BMI greater thar | 30kg/m². |



Leukemia

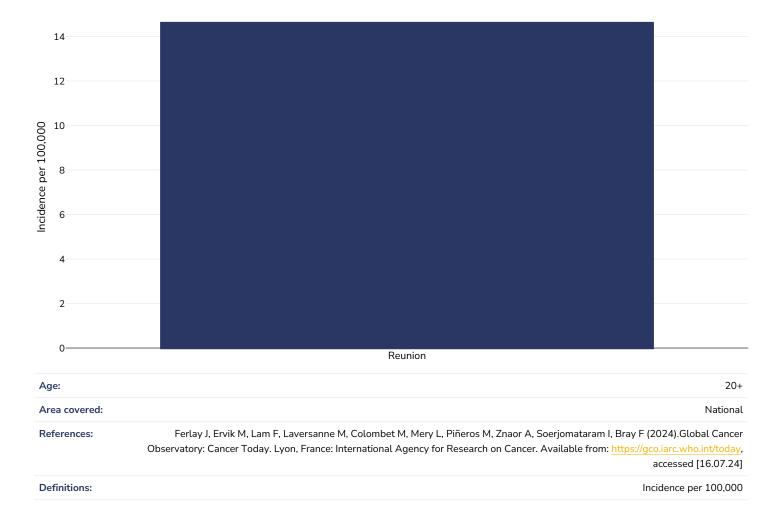
| Men, 2022 | | | | | | | |
|-----------------|-----------------|-----------------------|------------------------|-----------------------|---|-----------------------|-----------|
| 4 | | | | | | | |
| | | | | | | | |
| 3 | | | | | | | |
| | | | | | | | |
| 2 | | | | | | | |
| | | | | | | | |
| 1 | | | | | | | |
| 0 | | | | | | | |
| ū | | | | | | | |
| ⁻¹ 1 | 0 | 1 | 2 | 3 | 4 | 5 | 6 |
| Age: | 0 | 1 | 2 | 3 | - | 3 | 20+ |
| Area covered: | | | | | | | National |
| References: | | | | | naor A, Soerjomataran Cancer. Available fror | | |
| | Observatory. Co | ancer Today. Lyon, Fr | ance. International A | gency for Nesearch on | Cancer. Available Iroi | accessed | |
| Definitions: | | | | | | Incidence pe | r 100,000 |
| | Unless oth | nerwise noted, overw | reight refers to a BMI | between 25kg and 29 | .9kg/m², obesity refers | to a BMI greater than | 30kg/m². |



| Women, 20 | 22 | | | | | | |
|-----------------|-----------|----------------------|--------------------------|---------------------|---|------------------------|------------|
| 4 | | | | | | | |
| | | | | | | | |
| 3 | | | | | | | |
| | | | | | | | |
| 2 | | | | | | | |
| | | | | | | | |
| 1 | | | | | | | |
| | | | | | | | |
| 0 | | | | | | | |
| | | | | | | | |
| ⁻¹ 1 | 0 | 1 | 2 | 3 | 4 | 5 | 6 |
| Age: | | | | | | | 20+ |
| Area covered: | | | | | | | National |
| References: | | | | | naor A, Soerjomatarar Cancer. Available froi | | |
| | | | | | | | [16.07.24] |
| Definitions: | | | | | | Incidence pe | |
| | Unless ot | herwise noted, overw | reight refers to a BMI l | petween 25kg and 29 | .9kg/m², obesity refers | s to a BMI greater tha | n 30kg/m². |



Liver and intrahepatic bile duct Cancer

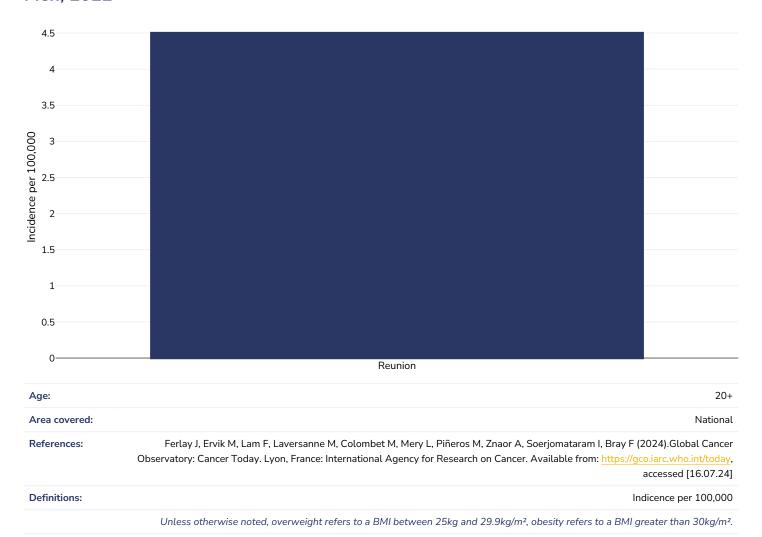




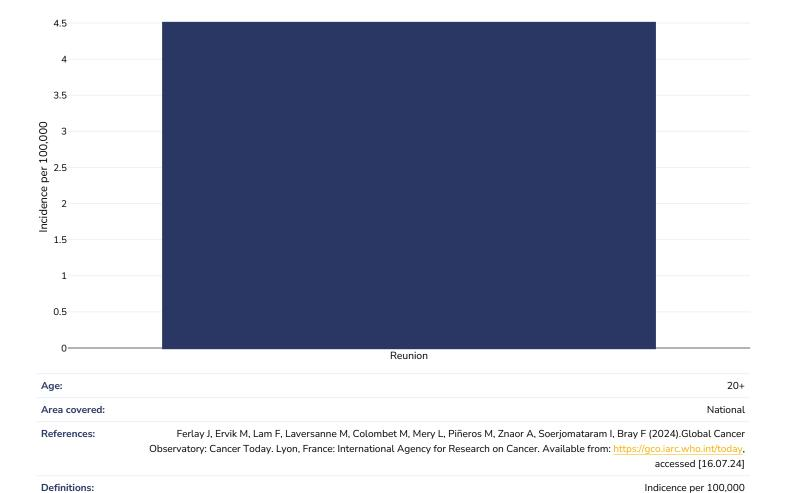




Multiple Myeloma








 $Unless \ otherwise \ noted, overweight \ refers \ to \ a \ BMI \ between \ 25kg \ and \ 29.9kg/m^2, obesity \ refers \ to \ a \ BMI \ greater \ than \ 30kg/m^2.$



Non Hodgkin Lymphoma



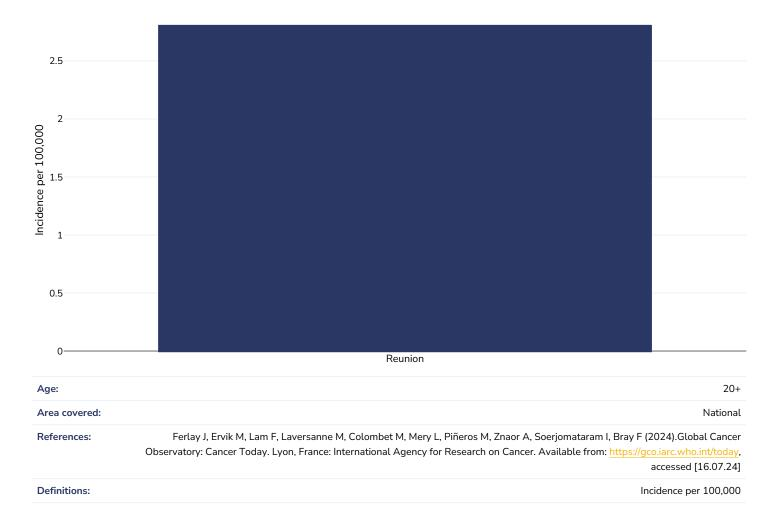




 $Unless \ otherwise \ noted, overweight \ refers \ to \ a \ BMI \ between \ 25kg \ and \ 29.9kg/m^2, obesity \ refers \ to \ a \ BMI \ greater \ than \ 30kg/m^2.$



Thyroid Cancer







PDF created on June 17, 2025