

Report card Portugal



	Page
Obesity prevalence	3
Trend: % Adults living with obesity in Portugal 1995-2015	6
Trend: % Adults living with overweight or obesity in Portugal 1995-2015	7
Trend: % Children living with overweight or obesity, 2016-2020 (WHO)	8
Trend: Trend adult overweight obesity 1999 2019	11
Trend: Trend adults obesity 1999 2019	13
Overweight/obesity by age and education	15
Overweight/obesity by education	18
Overweight/obesity by age	21
Overweight/obesity by region	23
Overweight/obesity by age and region	26
Overweight/obesity by age and socio-economic group	28
Overweight/obesity by socio-economic group	31
Overweight/obesity by age and limited activity	35
Insufficient physical activity	38
Sugar consumption	44
Estimated per capita sugar sweetened beverages intake	45
Prevalence of at least daily carbonated soft drink consumption	46
Prevalence of confectionery consumption	47
Prevalence of sweet/savoury snack consumption	48
Estimated per capita fruit intake	49
Prevalence of less than daily fruit consumption	50
Prevalence of less than daily vegetable consumption	51
Estimated per-capita processed meat intake	52
Estimated per capita whole grains intake	53
Mental health - depression disorders	54
Mental health - anxiety disorders	55
Oesophageal cancer	56
Breast cancer	58
Colorectal cancer	59
Pancreatic cancer	61
Gallbladder cancer	63
Kidney cancer	65
Cancer of the uterus	67
Raised blood pressure	68
Raised cholesterol	71
Raised fasting blood glucose	74
Diabetes prevalence	76

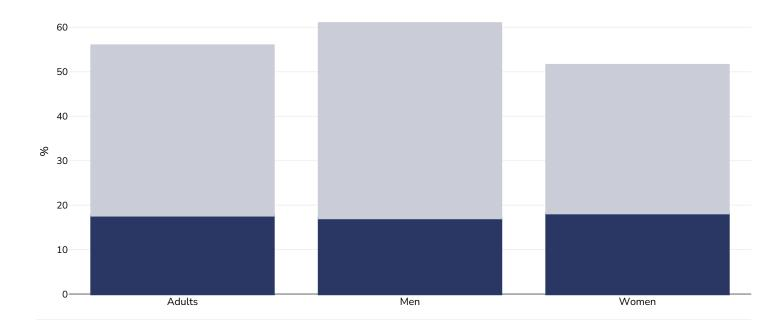
Contents	Page
Contextual factors	%%



Obesity prevalence

Adults, 2019





Survey type:

Age:

Area

covered:

References: Eurostat 2019. Data available at https://appsso.eurostat.ec.europa.eu/nui/show.do?dataset=hlth_ehis_bm1i&lang=en (last

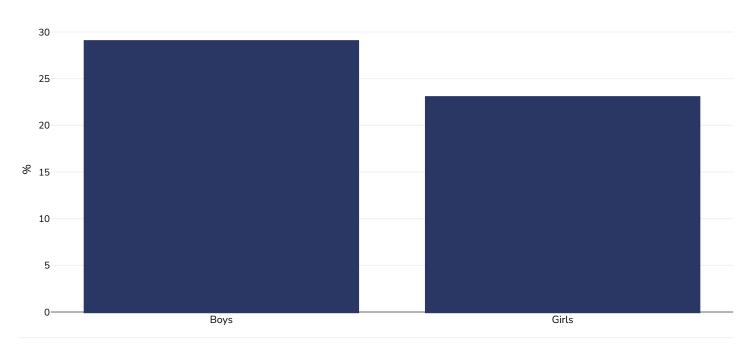
Unless otherwise noted, overweight refers to a BMI between 25kg and 29.9kg/m², obesity refers to a BMI greater than 30kg/m².

accessed 09.08.21)



Children, 2021-2022





Survey Self-reported type:

Age: 13

References: Rakic JG, Hamrik Z, Dzielska A, Felder-Puig R, Oja L, Bakalár P et al. A focus on adolescent physical activity, eating behaviours, weight status and body image in Europe, central Asia and Canada. Health Behaviour in School-aged Children (HBSC) international report from the 2021/2022 survey. Volume 4. Copenhagen: WHO Regional Office for Europe; 2024. 'Any translation was not created by the World Health Organization (WHO). WHO is not responsible for the content or accuracy of this translation. The original English edition shall be the binding and authentic edition'

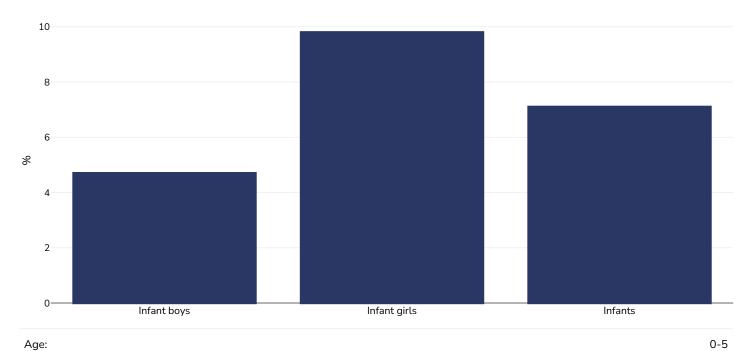
Notes: HBSC aims to survey approximately 1500 pupils per age group in each country or region (totaling around 4500)

Cutoffs: +2SD



Infants, 2015-2016





Sample 315401

References:

Other: Inquérito Alimentar Nacional e de Atividade Física, IAN-AF 2015-2016

Notes:

size:

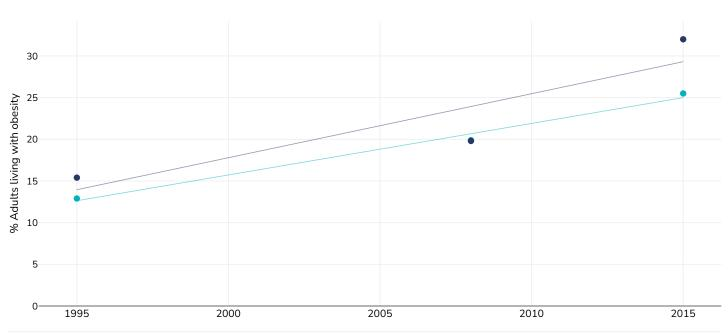
UNICEF/WHO/World Bank Joint Child Malnutrition Estimates Expanded Database: Overweight (Survey Estimates), May 2023, New York. For more information about the methodology, please consult https://data.unicef.org/resources/jme-2023-country-consultations/ Percentage of children under 5 years of age falling above 2 standard deviations (moderate and severe) from the median weight-for-height of the reference population.

Definitions: =>+2SD



% Adults living with obesity in Portugal 1995-2015





Survey Measured

References:

type:

1995: L do Caromo et al. Overweight and obesity in Portugal. Obesity Reviews 2008;9:11-19
2008: Sardinha LB, Santos DA, Silva AM, Coelho-e-Silva MJ, Raimundo AM, Moreira H, et al. (2012) Prevalence of
Overweight, Obesity, and Abdominal Obesity in a Representative Sample of Portuguese Adults. PLoS ONE 7(10): e47883.

doi:10.1371/journal.pone.0047883

2015: Gaio, V. et al. (2017) 'Prevalence of overweight and obesity in Portugal: Results from the First Portuguese Health
Examination Survey (INSEF 2015)', Obesity Research & Clinical Practice, ISSN 1871-403X. Available at:

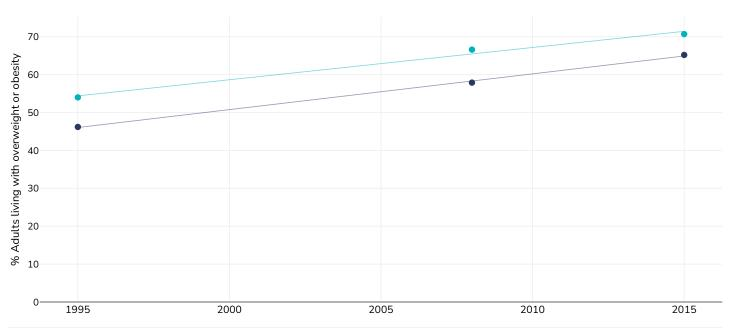
https://doi.org/10.1016/j.orcp.2017.08.002 (Accessed: 7 November 2017).

Unless otherwise noted, overweight refers to a BMI between 25kg and 29.9kg/m², obesity refers to a BMI greater than 30kg/m².



% Adults living with overweight or obesity in Portugal 1995-2015

Overweight or obesity, Men
 Overweight or obesity, Women



Survey Measured

References:

type:

1995: L do Caromo et al. Overweight and obesity in Portugal. Obesity Reviews 2008;9:11-19
2008: Sardinha LB, Santos DA, Silva AM, Coelho-e-Silva MJ, Raimundo AM, Moreira H, et al. (2012) Prevalence of
Overweight, Obesity, and Abdominal Obesity in a Representative Sample of Portuguese Adults. PLoS ONE 7(10): e47883.

doi:10.1371/journal.pone.0047883

2015: Gaio, V. et al. (2017) 'Prevalence of overweight and obesity in Portugal: Results from the First Portuguese Health

Examination Survey (INSEF 2015)', Obesity Research & Clinical Practice, ISSN 1871-403X. Available at:

https://doi.org/10.1016/j.orcp.2017.08.002 (Accessed: 7 November 2017).

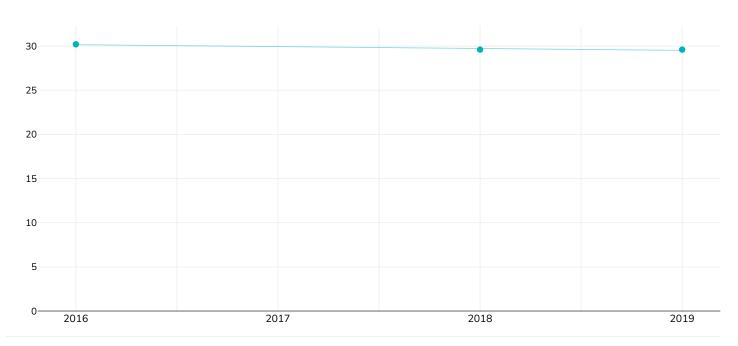
Unless otherwise noted, overweight refers to a BMI between 25kg and 29.9kg/m², obesity refers to a BMI greater than 30kg/m².



% Children living with overweight or obesity, 2016-2020 (WHO)

Boys

Overweight or obesity



Survey Measured

type:

References:

2016: COSI Portugal 2016. Childhood Obesity Surveillance Initiative. Available from:

http://repositorio.insa.pt/bitstream/10400.18/4857/8/COSI%202016_V2_fev2018.pdf [Accessed 15 April 2019].

2018: Report on the fifth round of data collection, 2018–2020: WHO European Childhood Obesity Surveillance Initiative (COSI). Copenhagen: WHO Regional Office for Europe; 2022. Licence: CC BY-NC-SA 3.0 IGO.

2019: COSI Portugal 2019. Available at: http://www.ceidss.com/wp-content/uploads/2020/03/COSI-2019_-FactSheet.pdf.

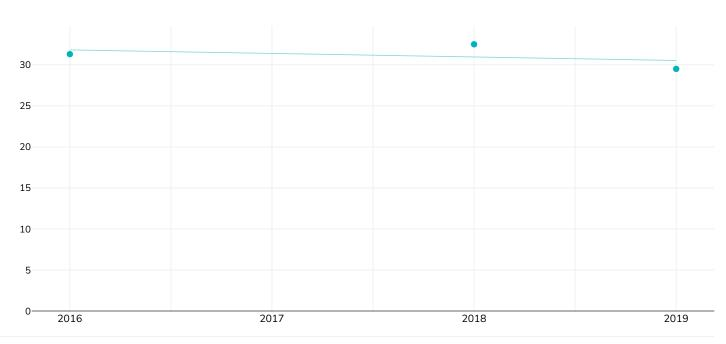
Last accessed: 18.05.21.

Definitions: WHO



Girls

Overweight or obesity



Survey Measured

References:

type:

2016: COSI Portugal 2016. Childhood Obesity Surveillance Initiative. Available from:

http://repositorio.insa.pt/bitstream/10400.18/4857/8/COSI%202016_V2_fev2018.pdf [Accessed 15 April 2019].

 $2018: Report \ on \ the \ fifth \ round \ of \ data \ collection, \ 2018-2020: \ WHO \ European \ Childhood \ Obesity \ Surveillance \ Initiative$

(COSI). Copenhagen: WHO Regional Office for Europe; 2022. Licence: CC BY-NC-SA 3.0 IGO.

2019: COSI Portugal 2019. Available at: http://www.ceidss.com/wp-content/uploads/2020/03/COSI-2019_-FactSheet.pdf.

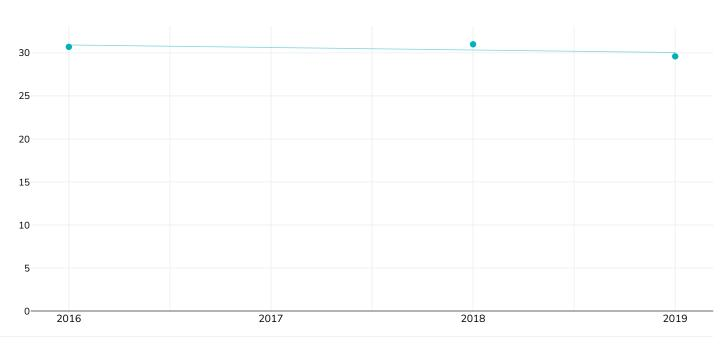
Last accessed: 18.05.21.

Definitions: WHO



Boys and girls

Overweight or obesity



Survey Measured

References:

type:

 $2016: COSI\ Portugal\ 2016.\ Childhood\ Obesity\ Surveillance\ Initiative.\ Available\ from:$

http://repositorio.insa.pt/bitstream/10400.18/4857/8/COSI%202016_V2_fev2018.pdf [Accessed 15 April 2019].

 $2018: Report \ on \ the \ fifth \ round \ of \ data \ collection, \ 2018-2020: \ WHO \ European \ Childhood \ Obesity \ Surveillance \ Initiative$

(COSI). Copenhagen: WHO Regional Office for Europe; 2022. Licence: CC BY-NC-SA 3.0 IGO.

2019: COSI Portugal 2019. Available at: http://www.ceidss.com/wp-content/uploads/2020/03/COSI-2019_-FactSheet.pdf.

Last accessed: 18.05.21.

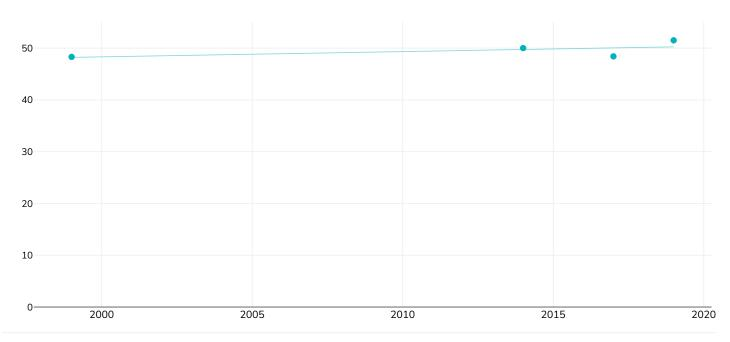
Definitions: WHO



Trend adult overweight obesity 1999 2019

Women

Overweight or obesity



Survey Self-reported

type:

References:

1999: Eurostat Yearbook 2006/07. A goldmine of statistical information. Available at

2014: 2014 Eurostat Database: http://appsso.eurostat.ec.europa.eu/nui/show.do?dataset=hlth_ehis_bm1e&lang=en (last accessed 25.08.20)

2017: EUROSTAT Database http://appsso.eurostat.ec.europa.eu/nui/show.do?dataset=ilc_hch10&lang=en (last accessed

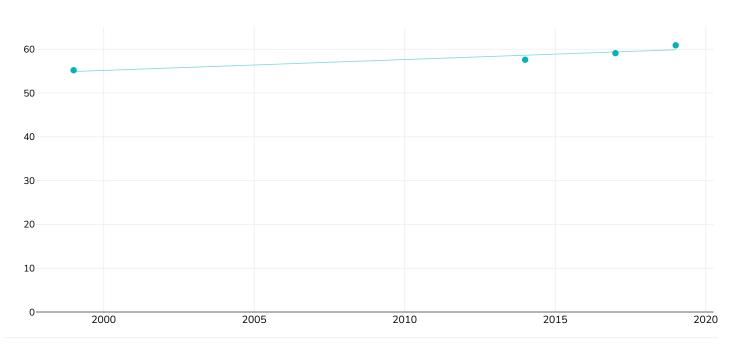
2019: Eurostat 2019. Data available at https://appsso.eurostat.ec.europa.eu/nui/show.do?dataset=hlth_ehis_bm1i&lang=en

(last accessed 09.08.21)



Men

Overweight or obesity



Survey Self-reported

type: References:

1999: Eurostat Yearbook 2006/07. A goldmine of statistical information. Available at

(last accessed 09.08.21)

https://ec.europa.eu/eurostat/documents/2995521/5059290/1-20022007-BP-EN.PDF.pdf/edab8c31-b9f3-4c8e-b4db-4137bd045efa?t=1414683510000 (last accessed 04.11.21)

2014: 2014 Eurostat Database: http://appsso.eurostat.ec.europa.eu/nui/show.do?dataset=hlth_ehis_bm1e&lang=en (last accessed 25.08.20)

2017: EUROSTAT Database http://appsso.eurostat.ec.europa.eu/nui/show.do?dataset=ilc_hch10&lang=en (last accessed 25.08.20)

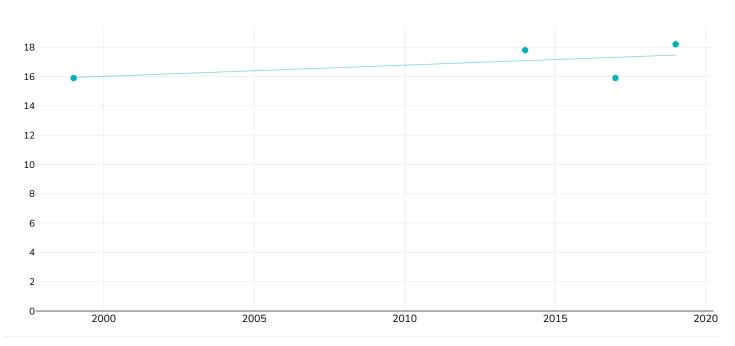
 $2019: Eurostat\ 2019.\ Data\ available\ at\ \underline{https://appsso.eurostat.ec.europa.eu/nui/show.do?dataset=hlth_ehis_bm1i\&lang=ender available\ at\ \underline{https://appsso.eurostat.ec.europa.eu/nui/show.do?dataset=hlth_ehis_bm1i\&lang=ender available\ at\ \underline{https://appsso.eurostat.ec.europa.eu/nui/show.do?dataset=hlth_ehis_bm1i&lang=ender available\ at\ \underline{https://appsso.eurostat.ec.europa.eu/nui/show.do?dataset=hlth_ehis_bm1i&lang=ender available\ at\ \underline{https://appsso.eurostat.ec.europa.eu/nui/show.do?dataset=hlth_ehis_bm1i&lang=ender available\ at\ \underline{https://appsso.eurostat.ec.europa.eu/nui/show.do?dataset=hlth_ehis_bm1i&lang=ender available\ at\ \underline{https://appsso.eurostat.ec.europa.eu/nui/show.do?dataset=hlth_ehis_bm1i&lang=ender available\ at\ \underline{https://appsso.europa.eu/nui/show.do?dataset=hlth.europa.eu/nui/show.do?dataset=hlth.europa.eu/nui/show.do?dataset=hlth.europa.eu/nui/show.do?dataset=hlth.europa.eu/nui/show.do?dataset=hlth.europa.eu/nui/show.do?dataset=hlth.europa.eu/nui/show.do?dataset=hlth.europa.eu/nui/show.do?dataset=hlth.europa.eu/nui/show.do?dataset=hlth.europa.eu/nui/show.do?dataset=hlth.europa.eu/nui/show.do?dataset=hlth.europa.eu/nui/show.do?dataset=hlth.europa.eu/nui/show.do?dataset=hlth.europa.eu/nui/show.do?dataset=hlth.europa.eu/nui/show.do?dataset=hlth.europa.eu/nui/show.do?dataset=hlth.europa.eu/nui/show.do.dui/show.do.dui/show.do.dui/show.do.dui/show.do.dui/show.do.dui/show.do.dui/show.do.dui/show.do.dui/s$



Trend adults obesity 1999 2019

Women

Obesity



Survey Self-reported

type:

References:

1999: Eurostat Yearbook 2006/07. A goldmine of statistical information. Available at

 $\frac{\text{https://ec.europa.eu/eurostat/documents/2995521/5059290/1-20022007-BP-EN.PDF.pdf/edab8c31-b9f3-4c8e-b4db-4137bd045efa?t=1414683510000} {\text{(last accessed 04.11.21)}}$

2014: 2014 Eurostat Database: http://appsso.eurostat.ec.europa.eu/nui/show.do?dataset=hlth_ehis_bm1e&lang=en (last accessed 25.08.20)

2017: EUROSTAT Database http://appsso.eurostat.ec.europa.eu/nui/show.do?dataset=ilc_hch10&lang=en (last accessed

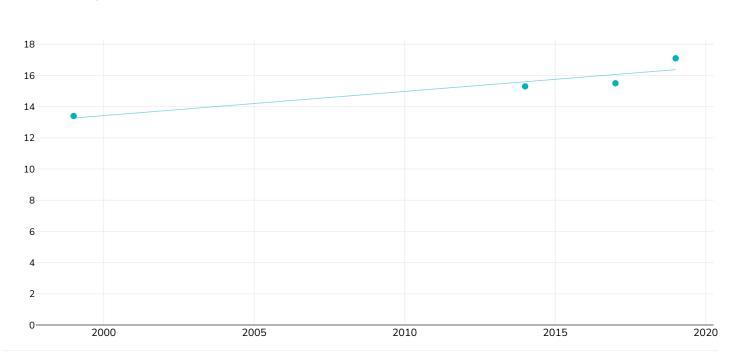
2019: Eurostat 2019. Data available at https://appsso.eurostat.ec.europa.eu/nui/show.do?dataset=hlth_ehis_bm1i&lang=en

(last accessed 09.08.21)



Men





Survey Self-reported

type:

References:

1999: Eurostat Yearbook 2006/07. A goldmine of statistical information. Available at

(last accessed 09.08.21)

https://ec.europa.eu/eurostat/documents/2995521/5059290/1-20022007-BP-EN.PDF.pdf/edab8c31-b9f3-4c8e-b4db-4137bd045efa?t=1414683510000 (last accessed 04.11.21)

2014: 2014 Eurostat Database: http://appsso.eurostat.ec.europa.eu/nui/show.do?dataset=hlth_ehis_bm1e&lang=en (last accessed 25.08.20)

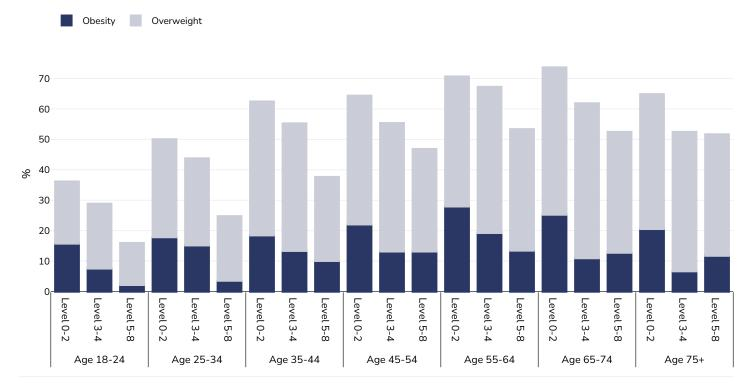
2017: EUROSTAT Database http://appsso.eurostat.ec.europa.eu/nui/show.do?dataset=ilc_hch10&lang=en (last accessed 25.08.20)

2019: Eurostat 2019. Data available at <a href="https://appsso.eurostat.ec.europa.eu/nui/show.do?dataset=hlth_ehis_bm1i&lang=en/nui/show.do?dataset=hlth_ehis_bm2i&lang=en/nui/show.do?dataset=hlth_ehis_bm2i&lang=en/nui/show.do?dataset=hlth_ehis_bm2i&lang=en/nui/show.do?dataset=hlth_ehis_bm2i&lang=en/nui/show.do?dataset=hlth_ehis_bm2i&lang=en/nui/show.do.do.dataset=hlth_ehis_bm2i&lang=en/nui/show.do.dataset=hlth_ehis_bm2i&lang=en/nui/show.do.dataset=hlth_ehis_bm2i&lang=en/nui/show.do.dataset=hlth_ehis_bm2i&lang=en/nui/show.do.dataset=hlth_ehis_bm2i&lang=en/nui/show.do.dataset=hlth_ehis_bm2i&lang=en/nui/show.do.dataset=hlth_ehis_bm2i&lang=en/nui/show.do.dataset=hlth_ehis_bm2i&lang=en/nui/show.do.dataset=hlth_ehis_bm2i&lang=en/nui/show.do.dataset=hlth_ehis_bm2i&lang=en/nui/show.do.dataset=hlt



Overweight/obesity by age and education

Adults, 2019



Survey type: Self-reported

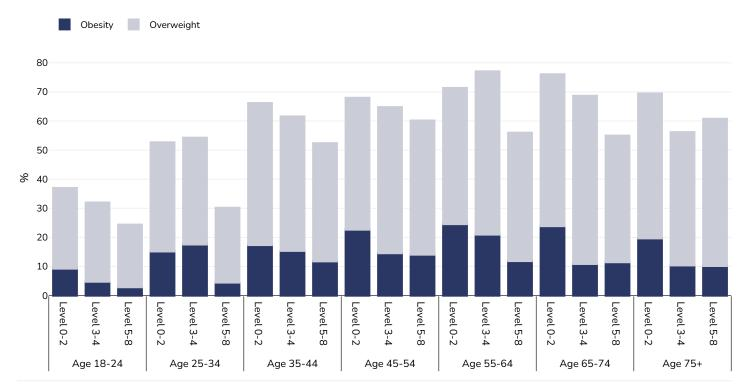
Area National covered:

References: Eurostat 2019. Available at https://appsso.eurostat.ec.europa.eu/nui/show.do?dataset=hlth_ehis_bm1e&lang=en (last

accessed 09.08.21).



Men, 2019



Survey type: Self-reported

Area National

covered:

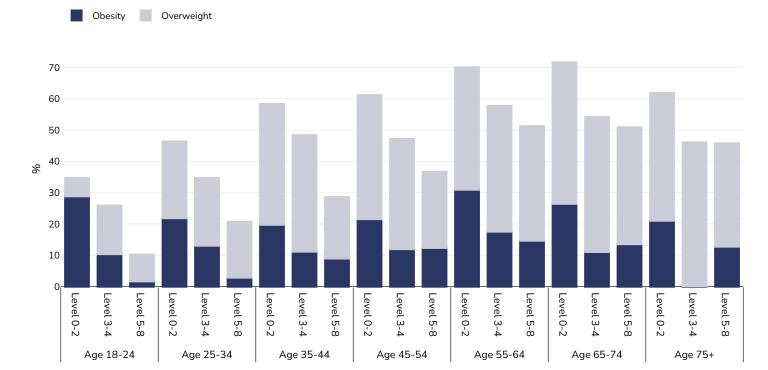
References: Eurostat 2019. Available at https://appsso.eurostat.ec.europa.eu/nui/show.do?dataset=hlth_ehis_bm1e&lang=en (last

accessed 09.08.21).

 $Unless \ otherwise \ noted, overweight \ refers \ to \ a \ BMI \ between \ 25kg \ and \ 29.9kg/m^2, obesity \ refers \ to \ a \ BMI \ greater \ than \ 30kg/m^2.$



Women, 2019



Survey type: Self-reported

Area National

covered:

References: Eurostat 2019. Available at https://appsso.eurostat.ec.europa.eu/nui/show.do?dataset=hlth_ehis_bm1e&lang=en (last

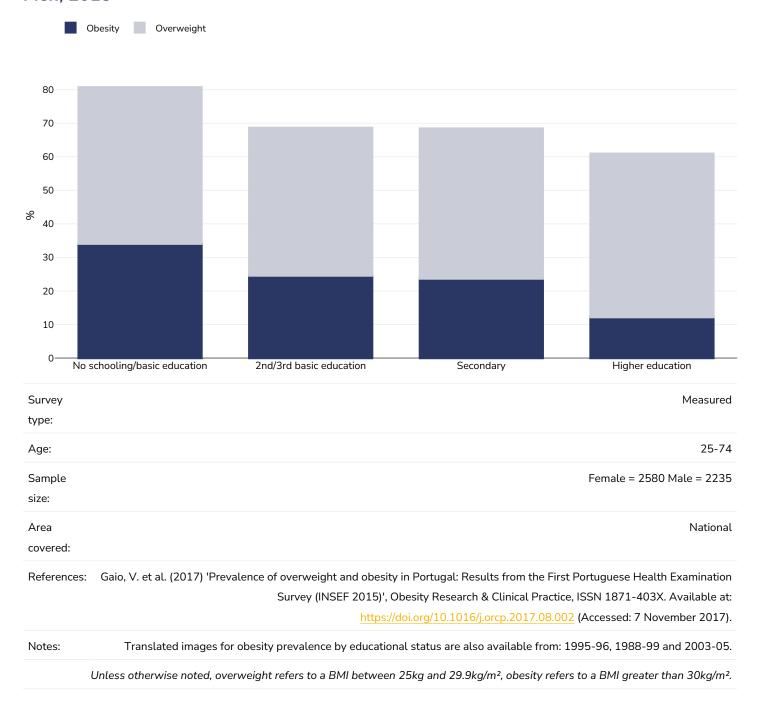
accessed 09.08.21).

 $Unless \ otherwise \ noted, overweight \ refers \ to \ a \ BMI \ between \ 25kg \ and \ 29.9kg/m^2, obesity \ refers \ to \ a \ BMI \ greater \ than \ 30kg/m^2.$



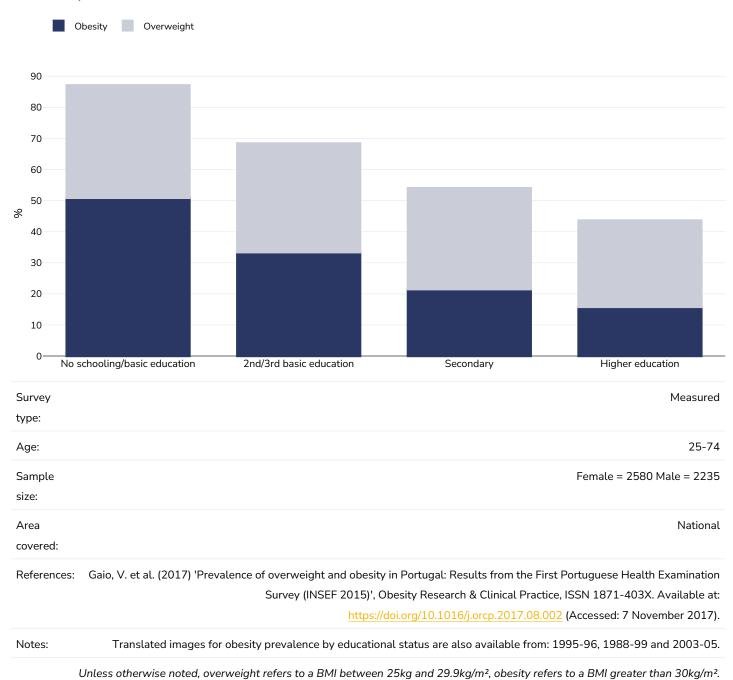
Overweight/obesity by education

Men, 2015





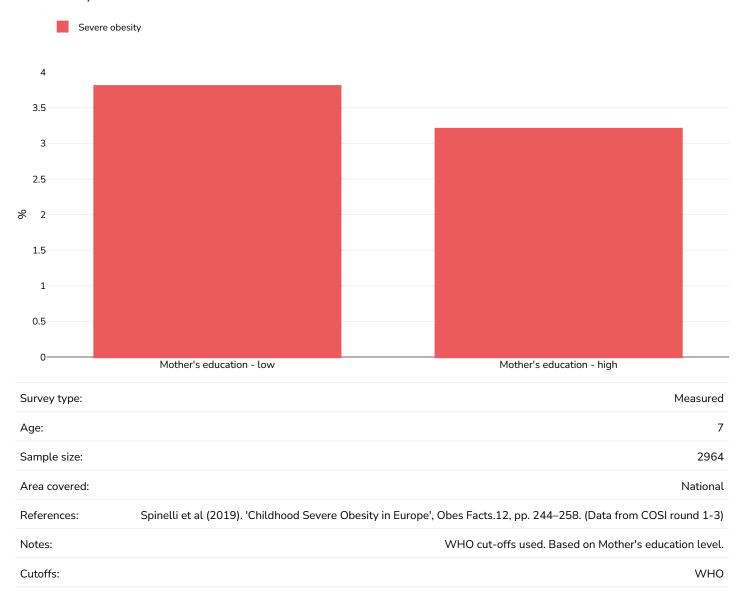
Women, 2015



19



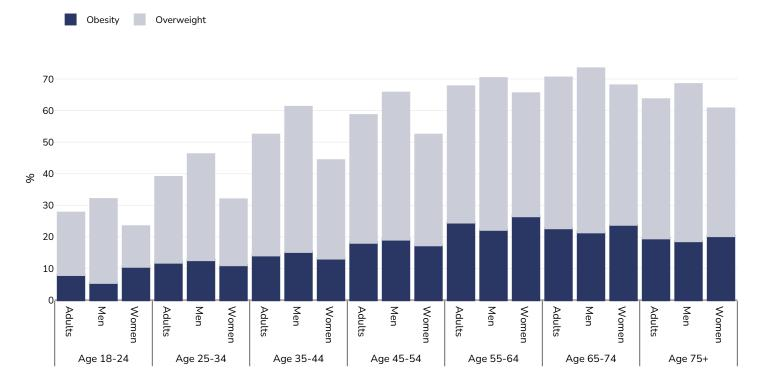
Children, 2007-2013





Overweight/obesity by age

Adults, 2019



Survey type: Self-reported

Area National covered:

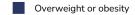
References:

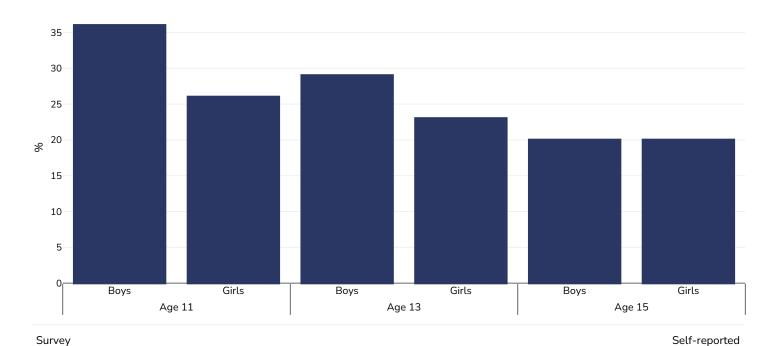
Eurostat 2019. Available at https://appsso.eurostat.ec.europa.eu/nui/show.do?dataset=hlth_ehis_bm1i&lang=en (last

accessed 09.08.21).



Children, 2021-2022





type:
Area See Report

References:

covered:

RakiÃ?â?¡ JG, Hamrik Z, Dzielska A, Felder-Puig R, Oja L, Bakalár P et al. A focus on adolescent physical activity, eating behaviours, weight status and body image in Europe, central Asia and Canada. Health Behaviour in School-aged Children (HBSC) international report from the 2021/2022 survey. Volume 4. Copenhagen: WHO Regional Office for Europe; 2024. 'Any translation was not created by the World Health Organization (WHO). WHO is not responsible for the content or accuracy of this translation. The original English edition shall be the binding and authentic edition'

Notes: HBSC aims to survey approximately 1500 pupils per age group in each country or region (totaling around 4500)

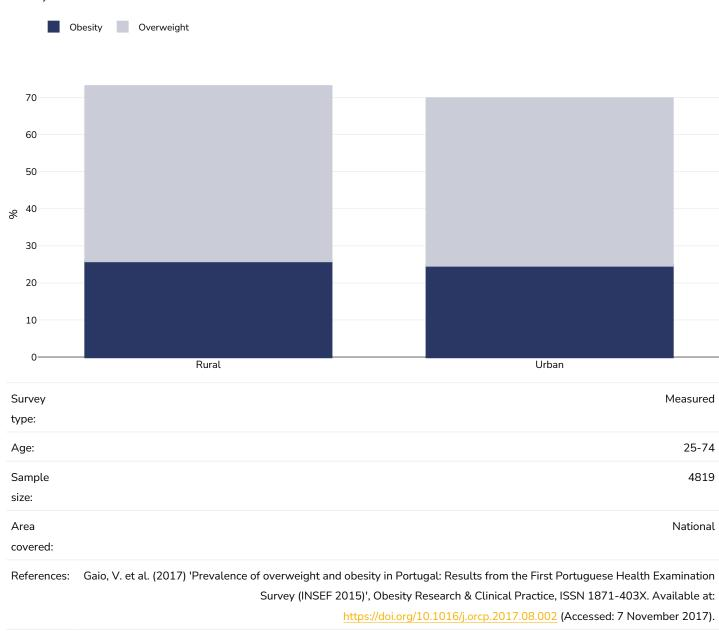
Cutoffs: +2SD



Overweight/obesity by region

Men, 2015

Notes:



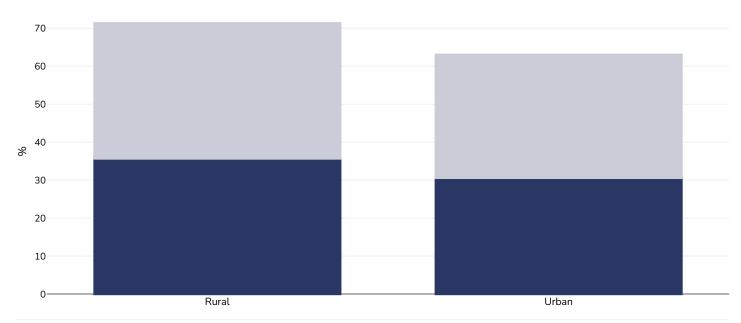
 $Unless \ otherwise \ noted, \ overweight \ refers \ to \ a \ BMI \ between \ 25kg \ and \ 29.9kg/m^2, \ obesity \ refers \ to \ a \ BMI \ greater \ than \ 30kg/m^2.$

Female = 2583, Male = 2236



Women, 2015





Survey	Measured
type:	
Age:	25-74
Sample	4819
size:	
Area	National
covered:	

References: Gaio, V. et al. (2017) 'Prevalence of overweight and obesity in Portugal: Results from the First Portuguese Health Examination Survey (INSEF 2015)', Obesity Research & Clinical Practice, ISSN 1871-403X. Available at:

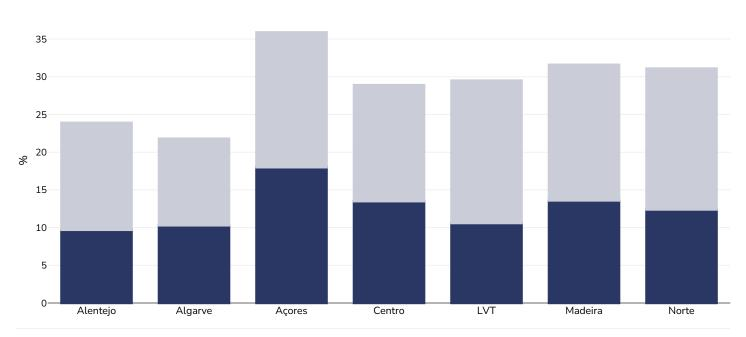
https://doi.org/10.1016/j.orcp.2017.08.002 (Accessed: 7 November 2017).

Notes: Female = 2583, Male = 2236



Children, 2019



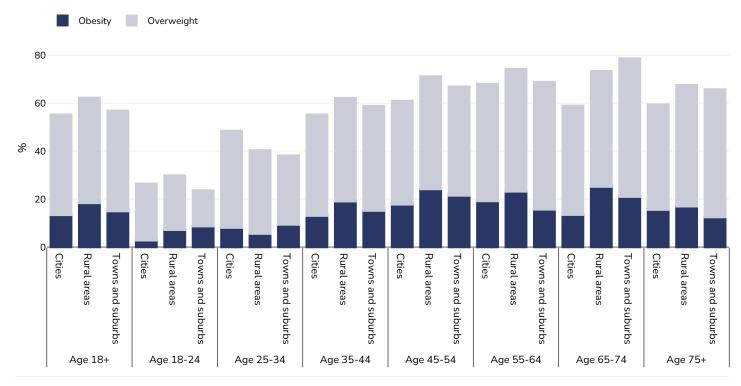


Survey type:	Measured
Age:	6-8
Sample size:	7,210
Area covered:	National
References:	COSI Portugal 2019. Available at: http://www.ceidss.com/wp-content/uploads/2020/03/COSI-2019FactSheet.pdf . Last accessed: 18.05.21.
Cutoffs:	WHO



Overweight/obesity by age and region

Men, 2014



Survey type: Self-reported

Area National

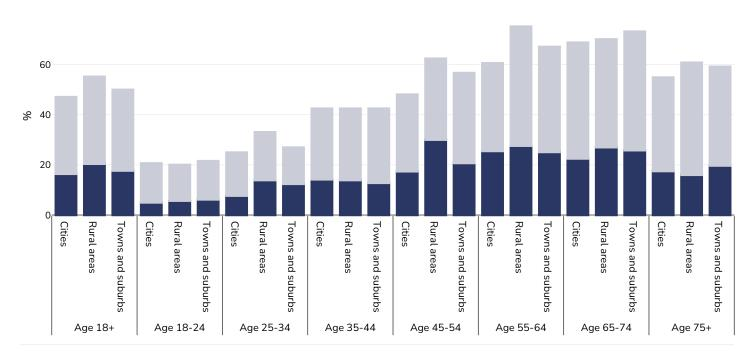
covered:

References: 2014 Eurostat Database: http://appsso.eurostat.ec.europa.eu/nui/show.do?dataset=hlth_ehis_bm1e&lang=en (last accessed 25.08.20)



Women, 2014





Survey type: Self-reported

Area National

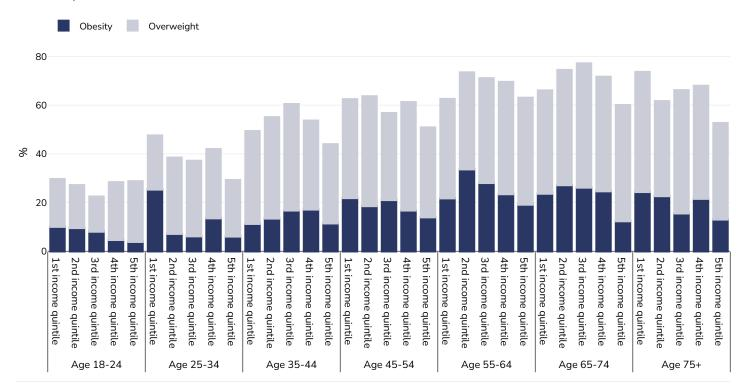
covered:

References: 2014 Eurostat Database: http://appsso.eurostat.ec.europa.eu/nui/show.do?dataset=hlth_ehis_bm1e&lang=en (last accessed 25.08.20)



Overweight/obesity by age and socio-economic group

Adults, 2019



Survey type: Self-reported

Area National covered:

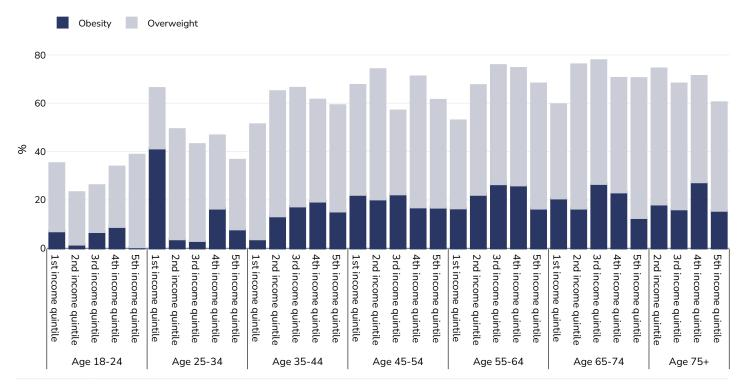
References:

Eurostat 2019. Available at https://appsso.eurostat.ec.europa.eu/nui/show.do?dataset=hlth_ehis_bm1i&lang=en (last

accessed 09.08.21).



Men, 2019



Survey type:

Area

National covered:

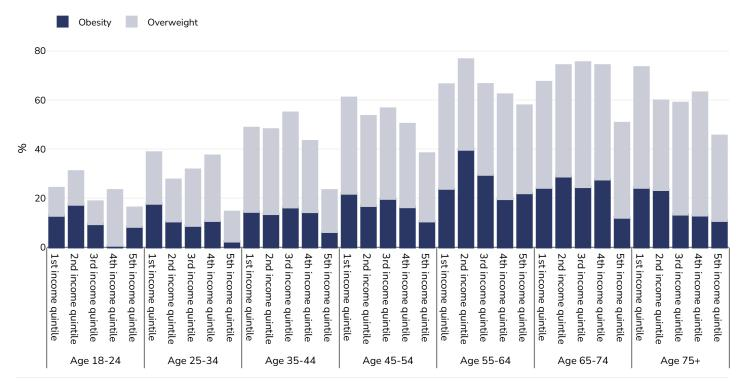
References: Eurostat 2019. Available at https://appsso.eurostat.ec.europa.eu/nui/show.do?dataset=hlth_ehis_bm1i&lang=en (last

accessed 09.08.21).

 $Unless \ otherwise \ noted, overweight \ refers \ to \ a \ BMI \ between \ 25kg \ and \ 29.9kg/m^2, obesity \ refers \ to \ a \ BMI \ greater \ than \ 30kg/m^2.$



Women, 2019



Survey type:

Area

National covered:

References: Eurostat 2019. Available at https://appsso.eurostat.ec.europa.eu/nui/show.do?dataset=hlth_ehis_bm1i&lang=en (last accessed 09.08.21).

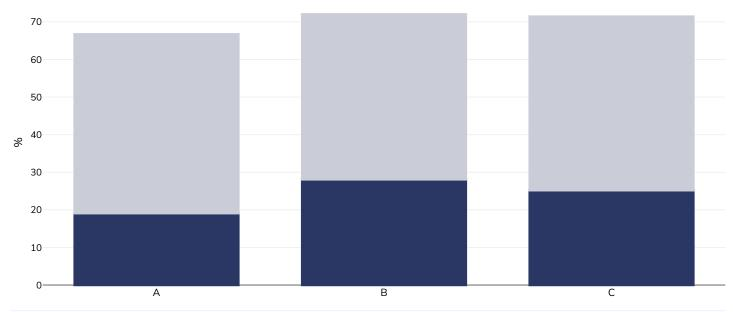


Overweight/obesity by socio-economic group

Men, 2015

Notes:





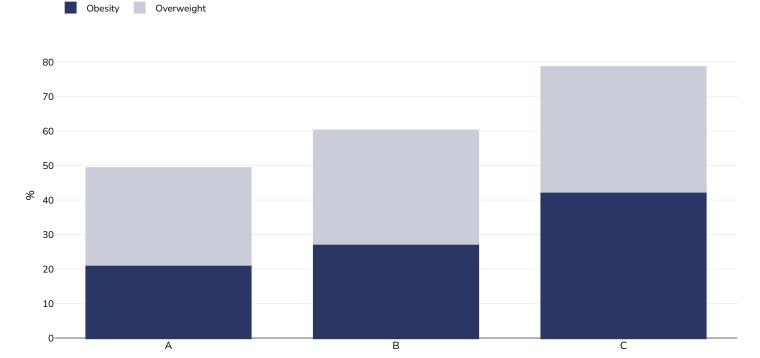
Survey type:	Measured
Age:	25-74
Sample size:	4667
Area covered:	National

References: Gaio, V. et al. (2017) 'Prevalence of overweight and obesity in Portugal: Results from the First Portuguese Health Examination Survey (INSEF 2015)', Obesity Research & Clinical Practice, ISSN 1871-403X. Available at: https://doi.org/10.1016/j.orcp.2017.08.002 (Accessed: 7 November 2017).

Female = 2510 Male = 2157 Socioeconomic status based on the following occupational activities: A = Armed Forces,
Managers and Professionals B = Technicians & Associate Professionals, Clerical Support Workers, Services & Sales Workers
C = Skilled Agricultural Workers, Craft & Related Trades Workers, Plant & Machine Operators, Elementary occupations,
Housewives, Students



Women, 2015



Survey type:	Measured
Age:	25-74
Sample size:	4667
Area covered:	National

References: Gaio, V. et al. (2017) 'Prevalence of overweight and obesity in Portugal: Results from the First Portuguese Health Examination Survey (INSEF 2015)', Obesity Research & Clinical Practice, ISSN 1871-403X. Available at:

https://doi.org/10.1016/j.orcp.2017.08.002 (Accessed: 7 November 2017).

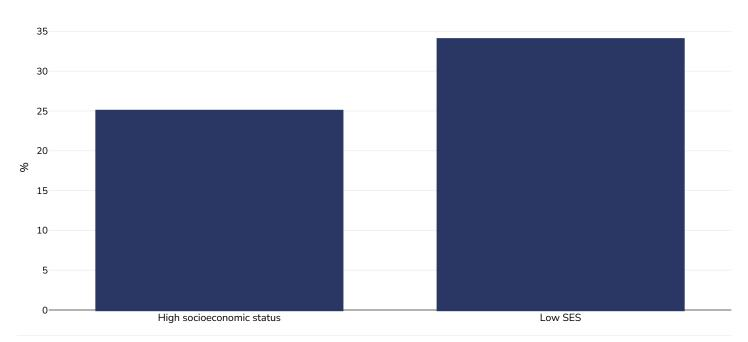
Notes:

Female = 2510 Male = 2157 Socioeconomic status based on the following occupational activities: A = Armed Forces,
Managers and Professionals B = Technicians & Associate Professionals, Clerical Support Workers, Services & Sales Workers
C = Skilled Agricultural Workers, Craft & Related Trades Workers, Plant & Machine Operators, Elementary occupations,
Housewives, Students



Boys, 2021-2022





Survey Self-reported type:

Age: 11-15

References: Raki? JG, Hamrik Z, Dzielska A, Felder-Puig R, Oja L, Bakalár P et al. A focus on adolescent physical activity, eating behaviours, weight status and body image in Europe, central Asia and Canada. Health Behaviour in School-aged Children (HBSC) international report from the 2021/2022 survey. Volume 4. Copenhagen: WHO Regional Office for Europe; 2024. 'Any translation was not created by the World Health Organization (WHO). WHO is not responsible for the content or accuracy of this translation. The original English edition shall be the binding and authentic edition'

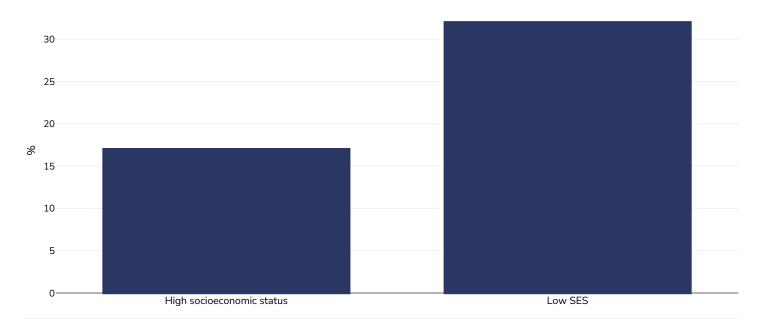
Notes: Family affluence scaleHBSC aims to survey approximately 1500 pupils per age group in each country or region (totaling around 4500)

Cutoffs: +2SD



Girls, 2021-2022

Overweight or obesity



Survey	Self-reported
type:	
Age:	11-15

References: Raki? JG, Hamrik Z, Dzielska A, Felder-Puig R, Oja L, Bakalár P et al. A focus on adolescent physical activity, eating behaviours, weight status and body image in Europe, central Asia and Canada. Health Behaviour in School-aged Children (HBSC) international report from the 2021/2022 survey. Volume 4. Copenhagen: WHO Regional Office for Europe; 2024. 'Any translation was not created by the World Health Organization (WHO). WHO is not responsible for the content or accuracy of this translation. The original English edition shall be the binding and authentic edition'

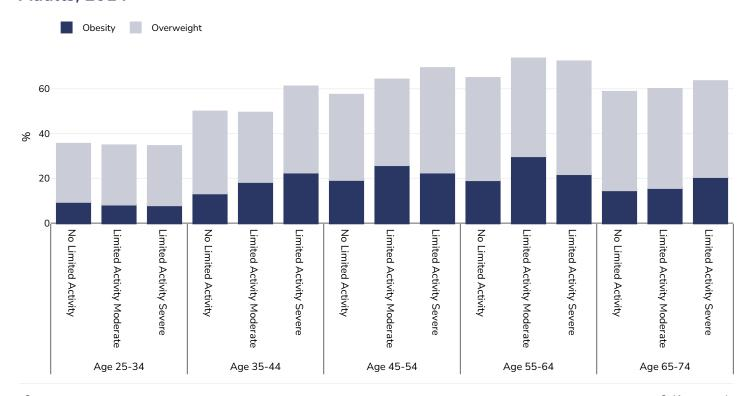
Notes: Family affluence scaleHBSC aims to survey approximately 1500 pupils per age group in each country or region (totaling around 4500)

Cutoffs: +2SD



Overweight/obesity by age and limited activity

Adults, 2014



Survey type: Self-reported

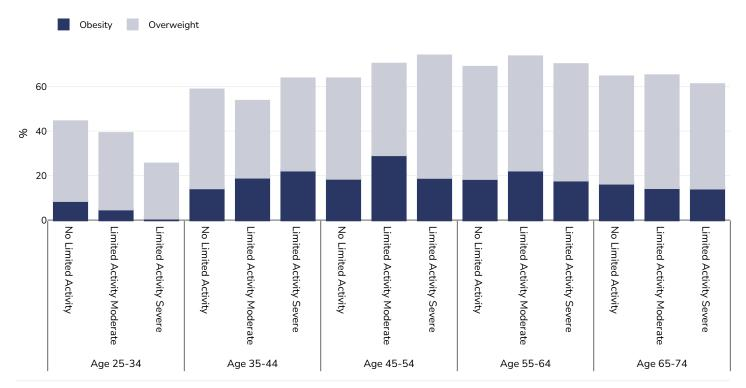
Area covered: National

Area covered:
References:

Eurostat 2014 available at https://appsso.eurostat.ec.europa.eu/nui/submitViewTableAction.do (last accessed 06.10.21)



Men, 2014



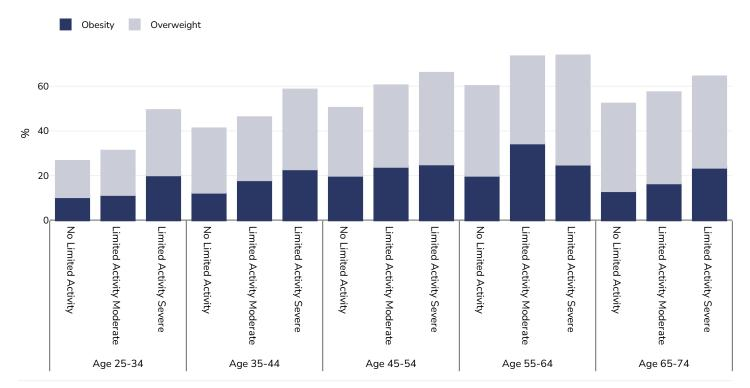
Survey type: Self-reported

Area covered: National

References:

Eurostat 2014 available at https://appsso.eurostat.ec.europa.eu/nui/submitViewTableAction.do (last accessed 06.10.21)





Survey type: Self-reported

Area covered: National

References:

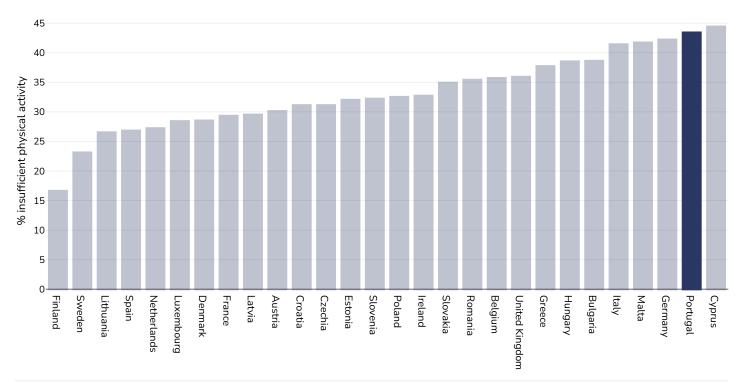
Eurostat 2014 available at https://appsso.eurostat.ec.europa.eu/nui/submitViewTableAction.do (last accessed 06.10.21)

Unless otherwise noted, overweight refers to a BMI between 25kg and 29.9kg/m², obesity refers to a BMI greater than 30kg/m².



Insufficient physical activity

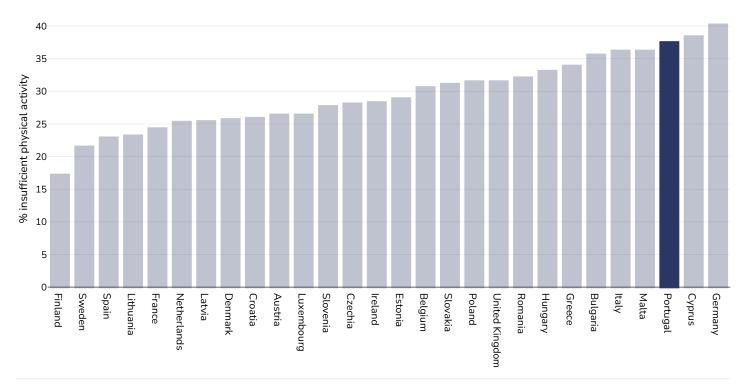
Adults, 2016



References: Guthold R, Stevens GA, Riley LM, Bull FC. Worldwide trends in insufficient physical activity from 2001 to 2016: a pooled analysis of 358 population-based surveys with 1.9 million participants. Lancet 2018 http://dx.doi.org/10.1016/S2214-109X
(18)30357-7

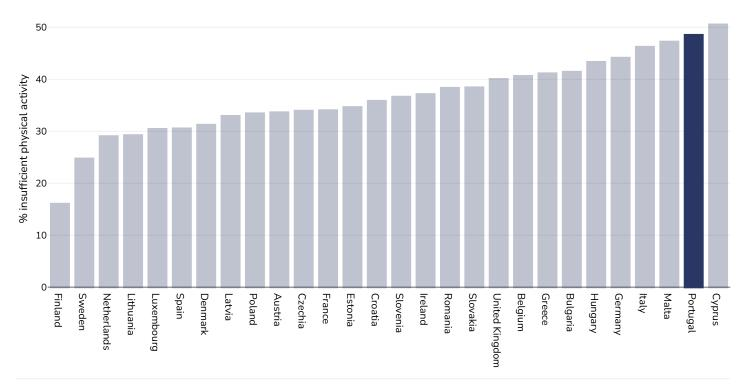


Men, 2016



References: Guthold R, Stevens GA, Riley LM, Bull FC. Worldwide trends in insufficient physical activity from 2001 to 2016: a pooled analysis of 358 population-based surveys with 1.9 million participants. Lancet 2018 http://dx.doi.org/10.1016/S2214-109X
(18)30357-7

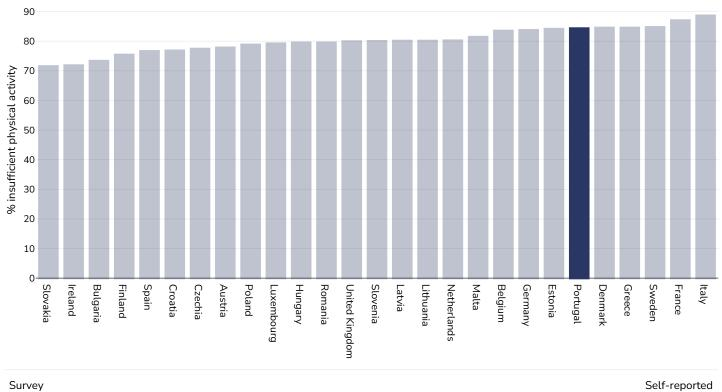




References: Guthold R, Stevens GA, Riley LM, Bull FC. Worldwide trends in insufficient physical activity from 2001 to 2016: a pooled analysis of 358 population-based surveys with 1.9 million participants. Lancet 2018 http://dx.doi.org/10.1016/S2214-109X
(18)30357-7



Children, 2016

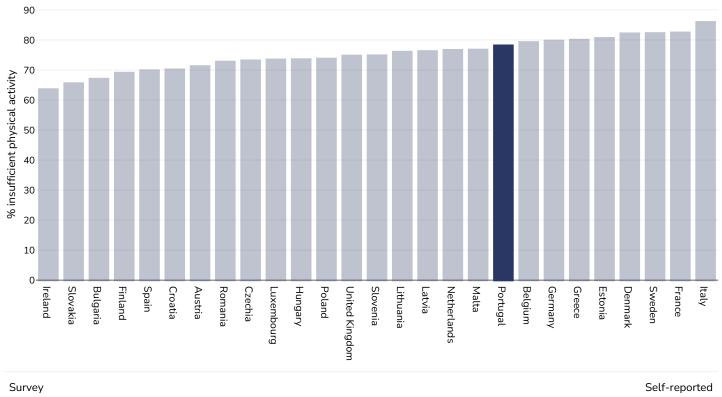


Survey	Self-reported
type:	
Age:	11-17
References:	Global Health Observatory data repository, World Health Organisation, https://apps.who.int/gho/data/node.main.A893ADO?lang=en (last accessed 16.03.21)
Notes:	% of school going adolescents not meeting WHO recommendations on Physical Activity for Health, i.e. doing less than 60 minutes of moderate- to vigorous-intensity physical activity daily.

Definitions: % Adolescents insufficiently active (age standardised estimate)



Boys, 2016



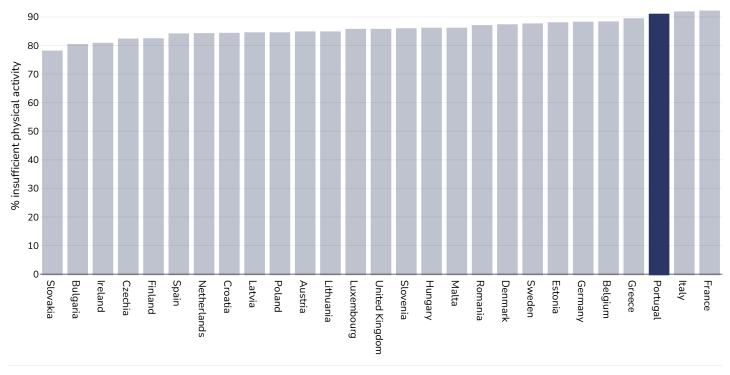
Survey	Self-reported
type:	
Age:	11-17
References:	Global Health Observatory data repository, World Health Organisation, https://apps.who.int/gho/data/node.main.A893ADO?lang=en (last accessed 16.03.21)

Notes: % of school going adolescents not meeting WHO recommendations on Physical Activity for Health, i.e. doing less than 60 minutes of moderate- to vigorous-intensity physical activity daily.

Definitions: % Adolescents insufficiently active (age standardised estimate)



Girls, 2016

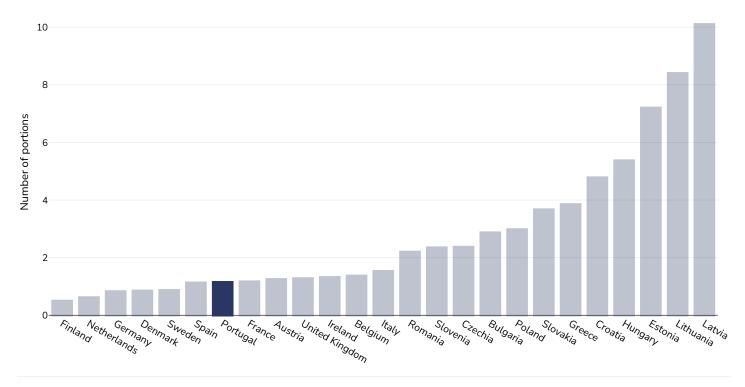


Survey	Self-reported
type:	
Age:	11-17
References:	Global Health Observatory data repository, World Health Organisation, https://apps.who.int/gho/data/node.main.A893ADO?lang=en (last accessed 16.03.21)
Notes:	% of school going adolescents not meeting WHO recommendations on Physical Activity for Health, i.e. doing less than 60 minutes of moderate- to vigorous-intensity physical activity daily.
Definitions:	% Adolescents insufficiently active (age standardised estimate)



Sugar consumption

Adults, 2016



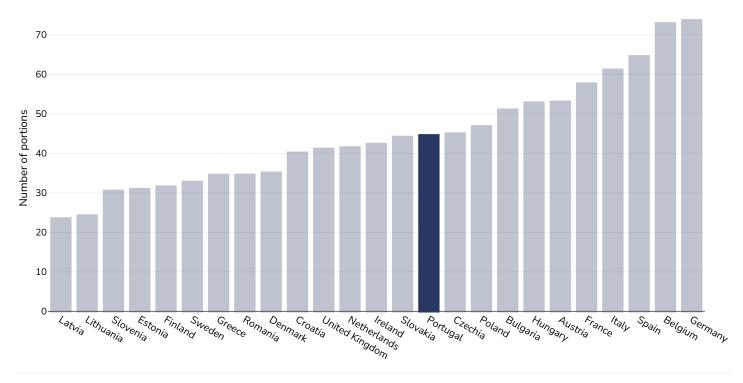
References: Source: Euromonitor International

Definitions: Sugar consumption (Number of 500g sugar portions/person/month)



Estimated per capita sugar sweetened beverages intake

Adults, 2016



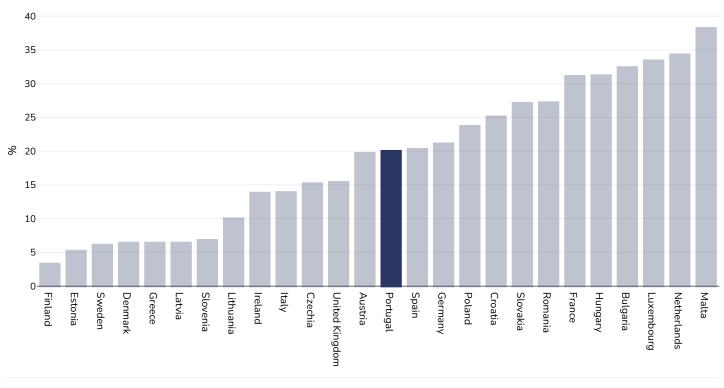
References:

Source: Euromonitor International



Prevalence of at least daily carbonated soft drink consumption

Children, 2014



Survey Measured type:

References:

World Health Organization. (2017). Adolescent obesity and related behaviours: Trends and inequalities in the who european region, 2002-2014: observations from the Health Behavior in School-aged Children (HBSC) WHO collaborative crossnational study (J. Inchley, D. Currie, J. Jewel, J. Breda, & V. Barnekow, Eds.). World Health Organization. Sourced from Food Systems Dashboard http://www.foodsystemsdashboard.org

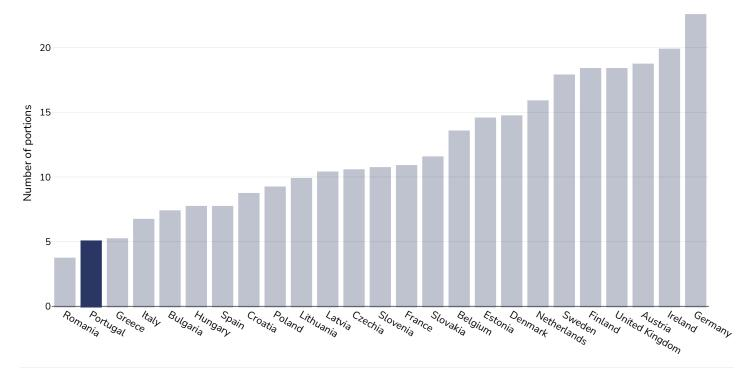
Notes: 15-year-old adolescents

Definitions: Prevalence of at least daily carbonated soft drink consumption (% of at least daily carbonated soft drink consumption)



Prevalence of confectionery consumption

Adults, 2016



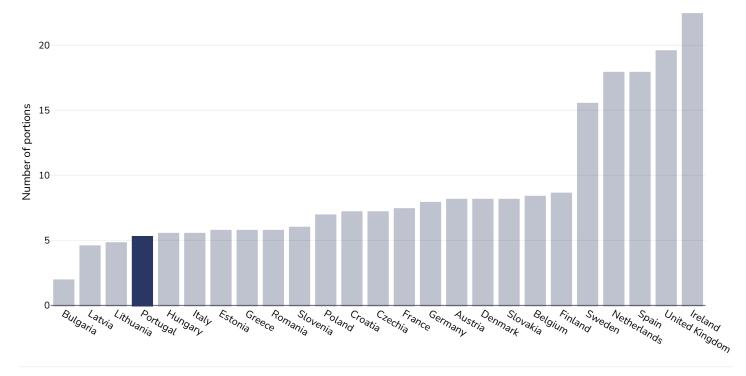
References: Source: Euromonitor International

Definitions: Prevalence of confectionery consumption (Number of 50g confectionery portions/person/month)



Prevalence of sweet/savoury snack consumption

Adults, 2016



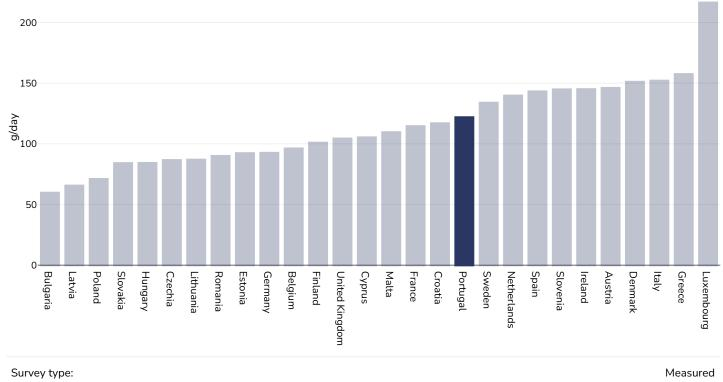
References: Source: Euromonitor International

Definitions: Prevalence of sweet/savoury snack consumption (Number of 35g sweet/savoury snack portions/person/month)



Estimated per capita fruit intake

Adults, 2017



Survey type:

Age:

Clobal Burden of Disease, the Institute for Health Metrics and Evaluation http://ghdx.healthdata.org/

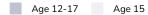
Definitions:

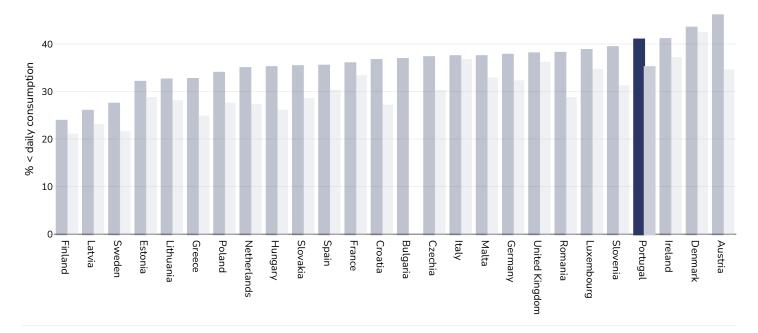
Estimated per-capita fruit intake (g/day)



Prevalence of less than daily fruit consumption

Children, 2014





Survey Measured type:

References:

Global School-based Student Health Surveys. Beal et al (2019). Global Patterns of Adolescent Fruit, Vegetable, Carbonated Soft Drink, and Fast-food consumption: A meta-analysis of global school-based student health surveys. Food and Nutrition Bulletin. https://doi.org/10.1177/0379572119848287. Sourced from Food Systems Dashboard

http://www.foodsystemsdashboard.org/food-system

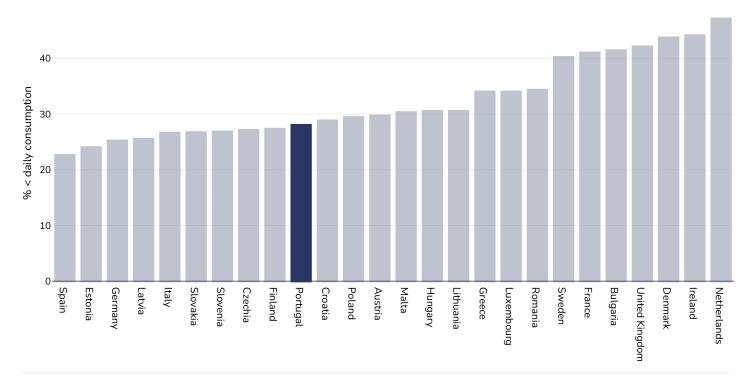
Definitions:

Prevalence of less-than-daily fruit consumption (% less-than-daily fruit consumption)



Prevalence of less than daily vegetable consumption

Children, 2014



Survey Measured

type:

Age: 12-17

References:

Beal et al. (2019). Global Patterns of Adolescent Fruit, Vegetable, Carbonated Soft Drink, and Fast-food consumption: A meta-analysis of global school-based student health surveys. Food and Nutrition Bulletin.

https://doi.org/10.1177/0379572119848287 sourced from Food Systems Dashboard

http://www.foodsystemsdashboard.org/food-system

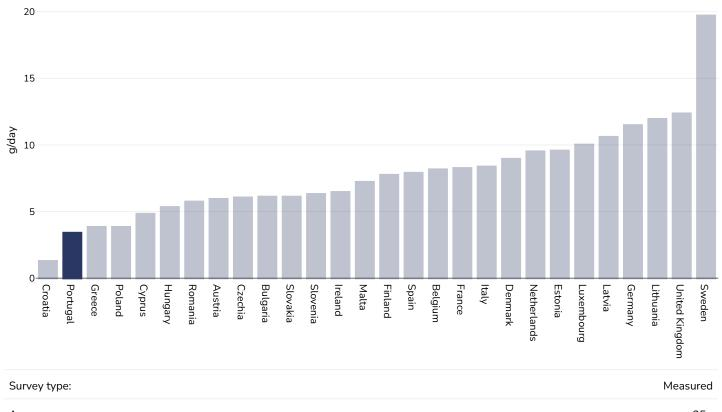
Definitions:

Prevalence of less-than-daily vegetable consumption (% less-than-daily vegetable consumption)



Estimated per-capita processed meat intake

Adults, 2017



Survey type:

Age:

Clobal Burden of Disease, the Institute for Health Metrics and Evaluation http://ghdx.healthdata.org/

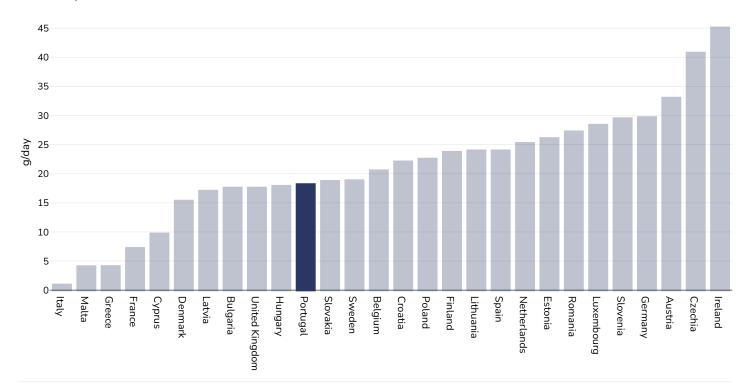
Definitions:

Estimated per-capita processed meat intake (g per day)



Estimated per capita whole grains intake

Adults, 2017

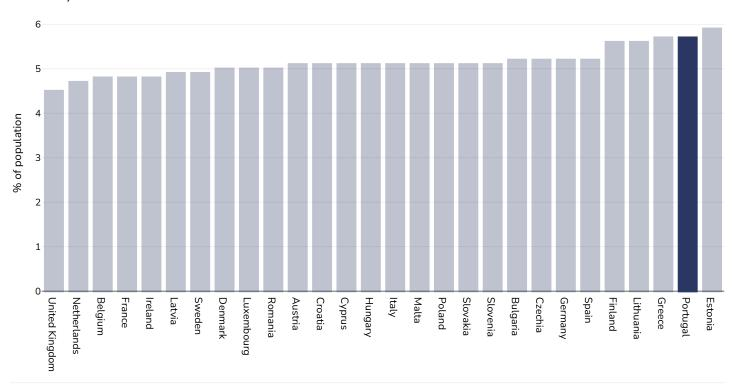


Survey type:	Measured
Age:	25+
References:	Global Burden of Disease, the Institute for Health Metrics and Evaluation http://ghdx.healthdata.org/
Definitions:	Estimated per-capita whole grains intake (g/day)



Mental health - depression disorders

Adults, 2015



References: Prevalence data from Global Burden of Disease study 2015 (http://ghdx.healthdata.org) published in: Depression and Other Common Mental Disorders: Global Health Estimates. Geneva: World Health Organization; 2017. Licence: CC BY-NC-SA 3.0

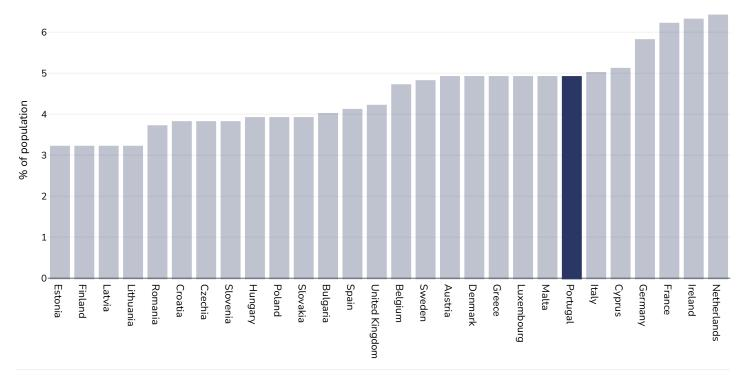
IGO.

Definitions: % of population with depression disorders



Mental health - anxiety disorders

Adults, 2015



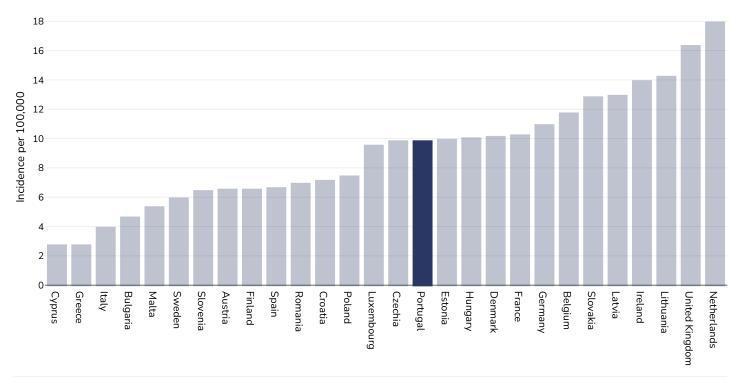
References: Prevalence data from Global Burden of Disease study 2015 (http://ghdx.healthdata.org) published in: Depression and Other Common Mental Disorders: Global Health Estimates. Geneva: World Health Organization; 2017. Licence: CC BY-NC-SA 3.0 IGO.

Definitions: % of population with anxiety disorders



Oesophageal cancer

Men, 2020



Age: 20+

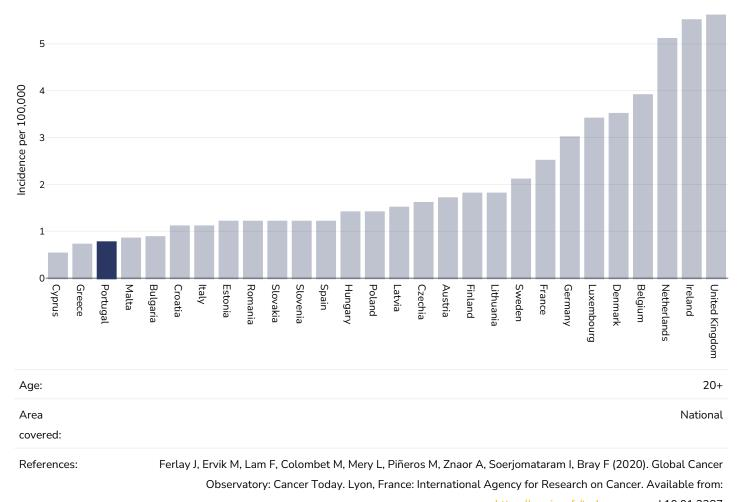
Area National covered:

References:

Ferlay J, Ervik M, Lam F, Colombet M, Mery L, Piñeros M, Znaor A, Soerjomataram I, Bray F (2020). Global Cancer Observatory: Cancer Today. Lyon, France: International Agency for Research on Cancer. Available from:

https://gco.iarc.fr/today, accessed 10.01.2287



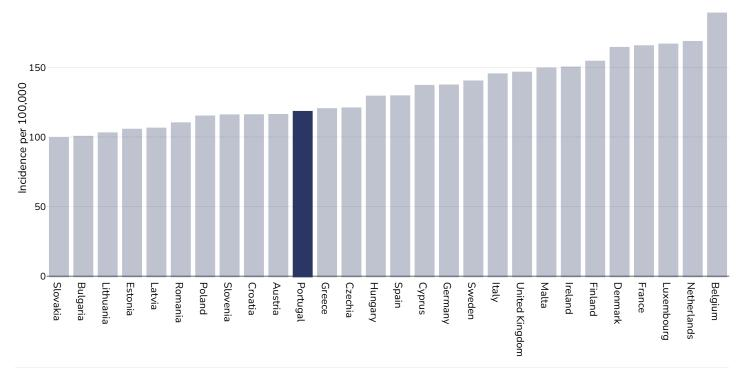


https://gco.iarc.fr/today, accessed 10.01.2287



Breast cancer

Women, 2020



Age: 20+

Area National covered:

References:

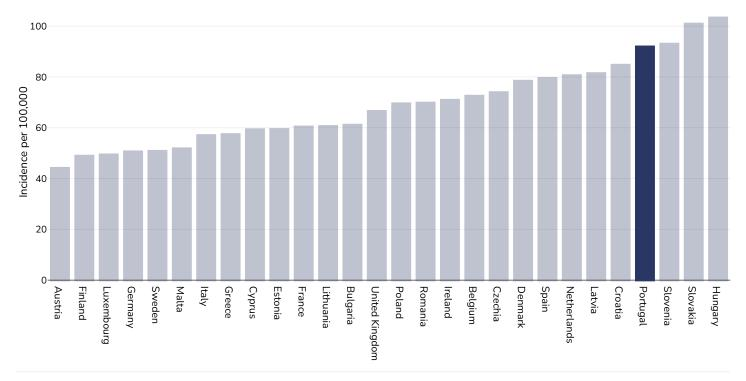
Ferlay J, Ervik M, Lam F, Colombet M, Mery L, Piñeros M, Znaor A, Soerjomataram I, Bray F (2020). Global Cancer Observatory: Cancer Today. Lyon, France: International Agency for Research on Cancer. Available from:

https://gco.iarc.fr/today, accessed 10.01.2287



Colorectal cancer

Men, 2020



Age: 20+

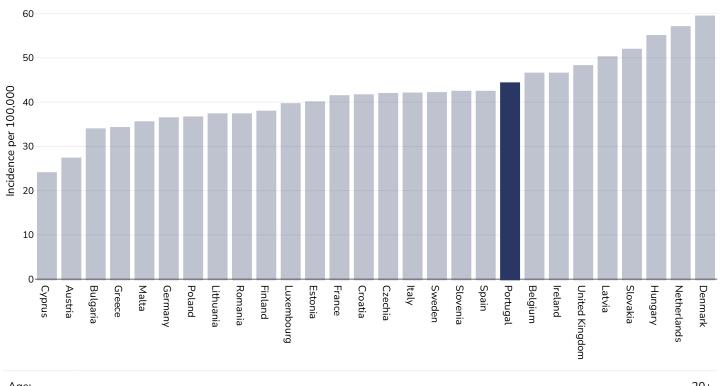
Area National covered:

References:

Ferlay J, Ervik M, Lam F, Colombet M, Mery L, Piñeros M, Znaor A, Soerjomataram I, Bray F (2020). Global Cancer Observatory: Cancer Today. Lyon, France: International Agency for Research on Cancer. Available from:

https://gco.iarc.fr/today, accessed 10.01.2287





Age: 20+

Area National

covered:

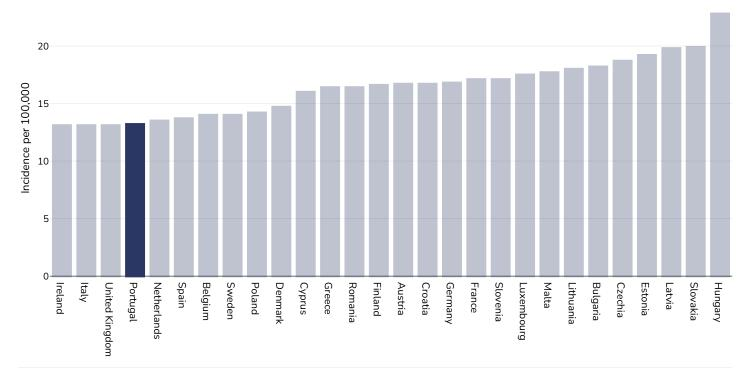
References: Ferlay J, Ervik M, Lam F, Colombet M, Mery L, Piñeros M, Znaor A, Soerjomataram I, Bray F (2020). Global Cancer Observatory: Cancer Today. Lyon, France: International Agency for Research on Cancer. Available from:

https://gco.iarc.fr/today, accessed 10.01.2287



Pancreatic cancer

Men, 2020



Age: 20+

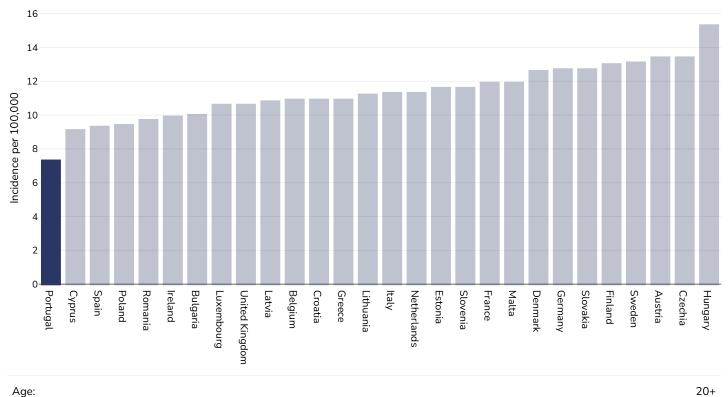
Area National covered:

References:

Ferlay J, Ervik M, Lam F, Colombet M, Mery L, Piñeros M, Znaor A, Soerjomataram I, Bray F (2020). Global Cancer Observatory: Cancer Today. Lyon, France: International Agency for Research on Cancer. Available from:

https://gco.iarc.fr/today, accessed 10.01.2287





Age:

National Area

covered:

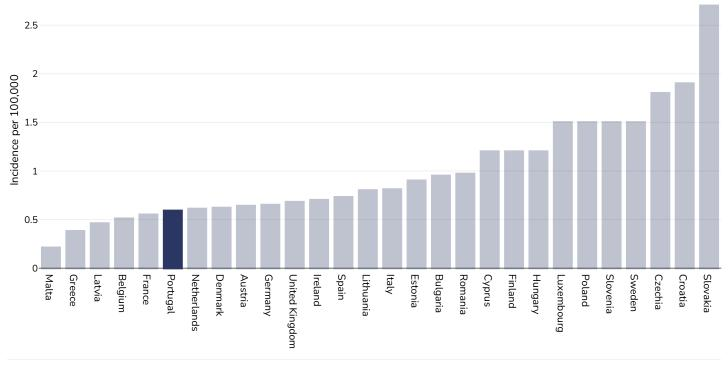
References: Ferlay J, Ervik M, Lam F, Colombet M, Mery L, Piñeros M, Znaor A, Soerjomataram I, Bray F (2020). Global Cancer Observatory: Cancer Today. Lyon, France: International Agency for Research on Cancer. Available from:

https://gco.iarc.fr/today, accessed 10.01.2287



Gallbladder cancer

Men, 2020



Age: 20+

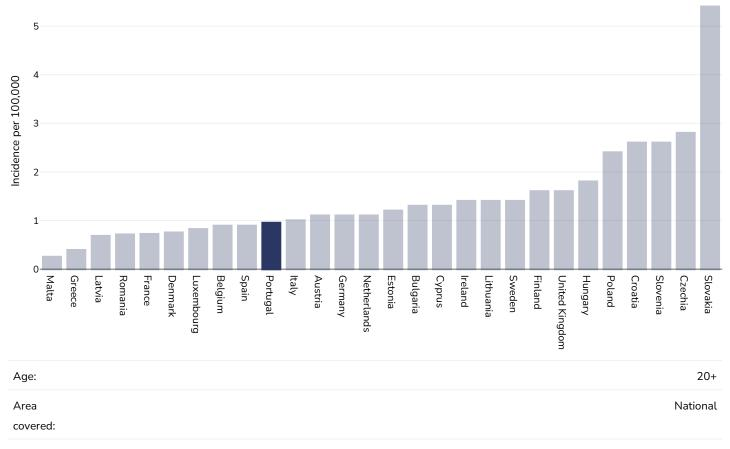
Area National covered:

References:

Ferlay J, Ervik M, Lam F, Colombet M, Mery L, Piñeros M, Znaor A, Soerjomataram I, Bray F (2020). Global Cancer Observatory: Cancer Today. Lyon, France: International Agency for Research on Cancer. Available from:

https://gco.iarc.fr/today, accessed 10.01.2287





References:

Ferlay J, Ervik M, Lam F, Colombet M, Mery L, Piñeros M, Znaor A, Soerjomataram I, Bray F (2020). Global Cancer Observatory: Cancer Today. Lyon, France: International Agency for Research on Cancer. Available from:

https://gco.iarc.fr/today, accessed 10.01.2287

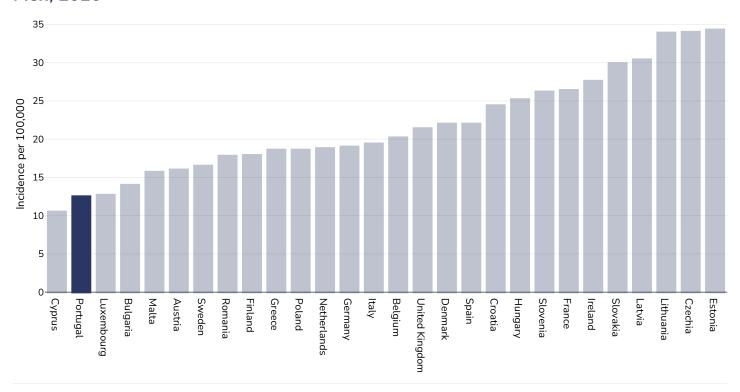
Definitions:

Age-standardized indicence rates per 100 000



Kidney cancer

Men, 2020



Age: 20+

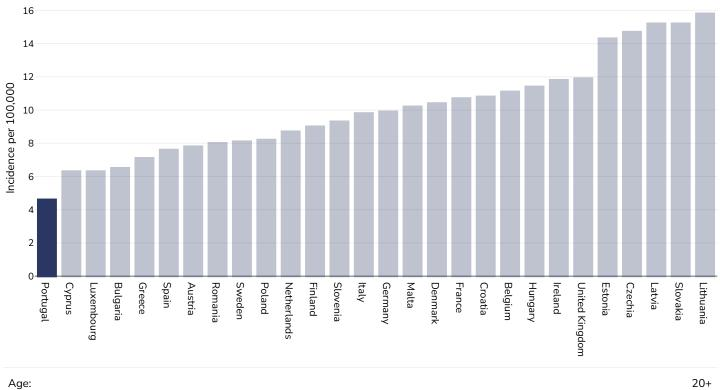
Area National covered:

References:

Ferlay J, Ervik M, Lam F, Colombet M, Mery L, Piñeros M, Znaor A, Soerjomataram I, Bray F (2020). Global Cancer Observatory: Cancer Today. Lyon, France: International Agency for Research on Cancer. Available from:

https://gco.iarc.fr/today, accessed 10.01.2287





Age: 20+

Area National covered:

References:

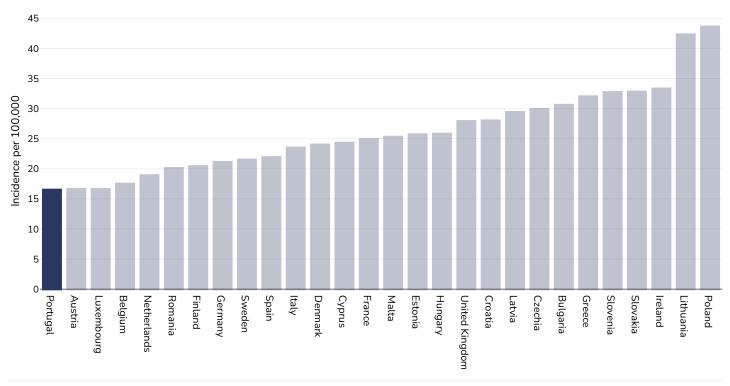
Ferlay J, Ervik M, Lam F, Colombet M, Mery L, Piñeros M, Znaor A, Soerjomataram I, Bray F (2020). Global Cancer Observatory: Cancer Today. Lyon, France: International Agency for Research on Cancer. Available from:

https://gco.iarc.fr/today, accessed 10.01.2287



Cancer of the uterus

Women, 2020



Age: 20+

Area National covered:

References:

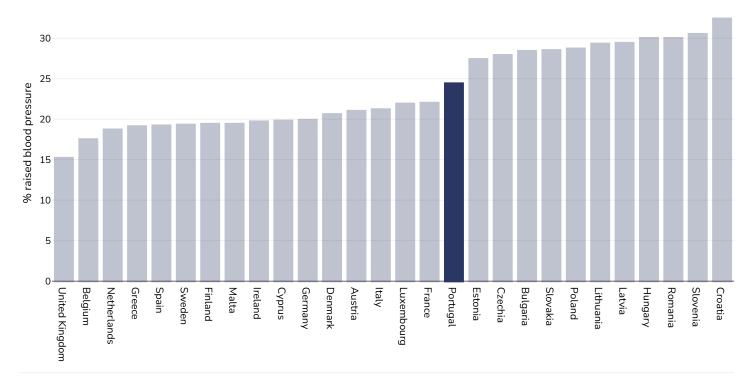
Ferlay J, Ervik M, Lam F, Colombet M, Mery L, Piñeros M, Znaor A, Soerjomataram I, Bray F (2020). Global Cancer Observatory: Cancer Today. Lyon, France: International Agency for Research on Cancer. Available from:

https://gco.iarc.fr/today, accessed 10.01.2287



Raised blood pressure

Adults, 2015



References:

Global Health Observatory data repository, World Health Organisation,

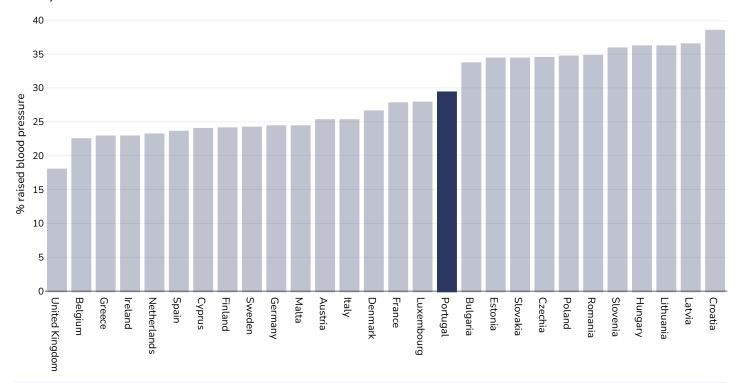
http://apps.who.int/gho/data/node.main.A875?lang=en

Definitions:

Age Standardised estimated % Raised blood pressure 2015 (SBP>=140 OR DBP>=90).



Men, 2015



References:

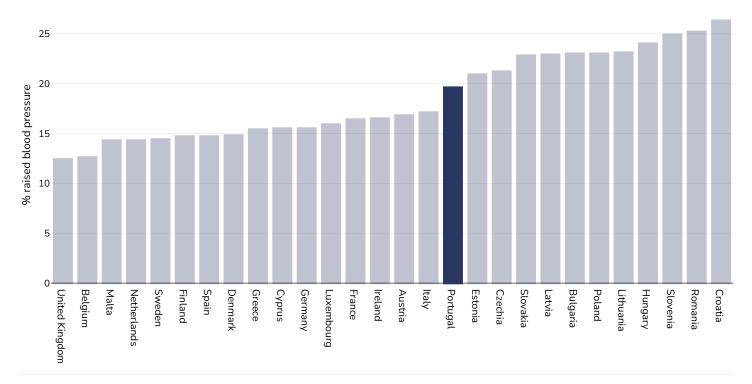
Global Health Observatory data repository, World Health Organisation,

http://apps.who.int/gho/data/node.main.A875?lang=en

Definitions:

Age Standardised estimated % Raised blood pressure 2015 (SBP>=140 OR DBP>=90).





References:

Global Health Observatory data repository, World Health Organisation,

http://apps.who.int/gho/data/node.main.A875?lang=en

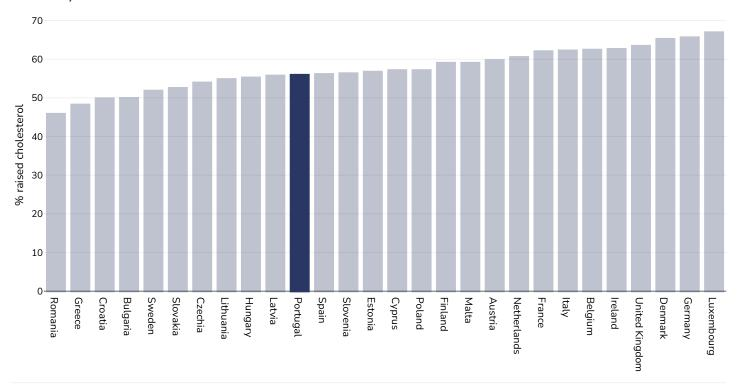
Definitions:

Age Standardised estimated % Raised blood pressure 2015 (SBP>=140 OR DBP>=90).



Raised cholesterol

Adults, 2008



References:

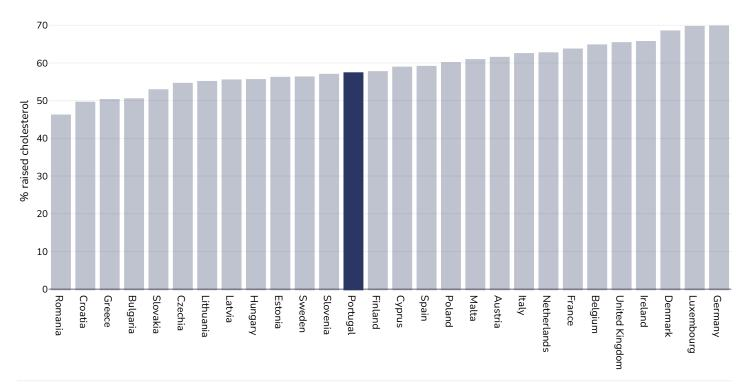
Global Health Observatory data repository, World Health Organisation, http://apps.who.int/gho/data/node.main.A885

Definitions:

% Raised total cholesterol (>= 5.0 mmol/L) (age-standardized estimate).



Men, 2008



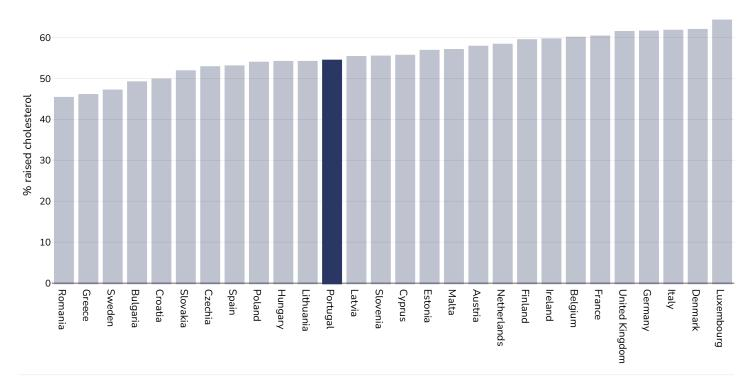
References: Global Health Observatory data repository, World Health Organisation, http://apps.who.int/gho/data/node.main.A885

nta ricatar organisation, interpreparational appointment of the control of the co

Definitions:

% Raised total cholesterol (>= 5.0 mmol/L) (age-standardized estimate).





References:

Global Health Observatory data repository, World Health Organisation, http://apps.who.int/gho/data/node.main.A885

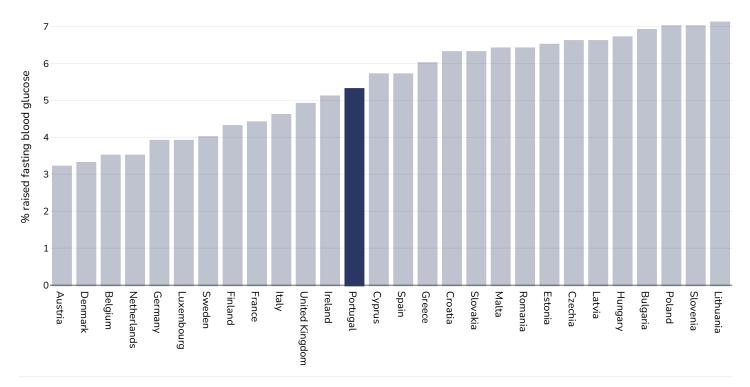
Definitions:

% Raised total cholesterol (>= 5.0 mmol/L) (age-standardized estimate).



Raised fasting blood glucose

Men, 2014



References:

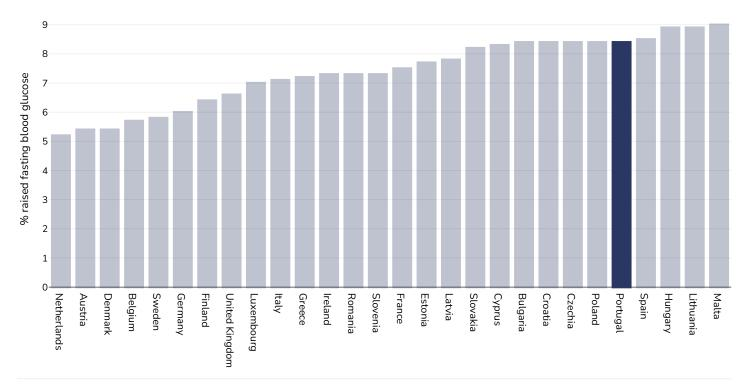
Global Health Observatory data repository, World Health Organisation,

http://apps.who.int/gho/data/node.main.A869?lang=en

Definitions:

Age Standardised % raised fasting blood glucose (>= 7.0 mmol/L or on medication).





References:

Global Health Observatory data repository, World Health Organisation,

http://apps.who.int/gho/data/node.main.A869?lang=en

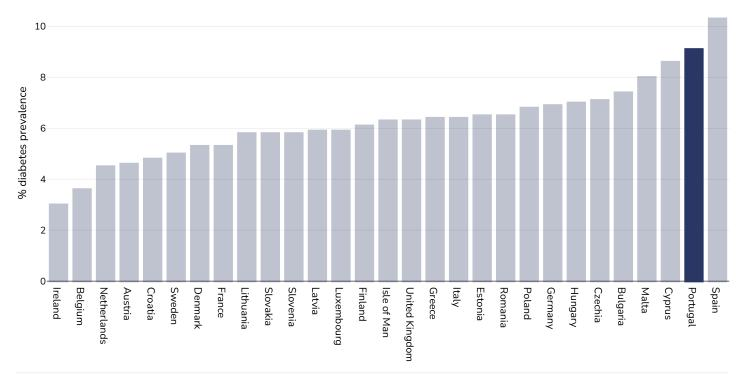
Definitions:

Age Standardised % raised fasting blood glucose (\geq 7.0 mmol/L or on medication).



Diabetes prevalence

Adults, 2021



Age: 20-79

Area National

covered:

References:

Reproduced with kind permission International Diabetes Federation. IDF Diabetes Atlas, 10th edn. Brussels,

Belgium:International Diabetes Federation, 2021. http://www.diabetesatlas.org

Definitions: Age-adjusted comparative prevalence of diabetes, %



Contextual factors

Disclaimer: These contextual factors should be interpreted with care. Results are updated as regularly as possible and use very specific criteria. The criteria used and full definitions are available for download at the bottom of this page.



Labelling

Is there mandatory nutrition labelling?	✓
Front-of-package labelling?	✓v
Back-of-pack nutrition declaration?	✓
Color coding?	✓v
Warning label?	×





Regulation and marketing

Are there fiscal policies on unhealthy products?	~
Tax on unhealthy foods?	×
Tax on unhealthy drinks?	~
Are there fiscal policies on healthy products?	X
Subsidy on fruits?	×
Subsidy on vegetables?	×
Subsidy on other healthy products?	X
Mandatory limit or ban of trans fat (all settings)?	~
Mandatory limit of trans fats in place (all settings)?	~
Ban on trans-fats or phos in place (all settings)?	×
Are there any mandatory policies/marketing restrictions on the promotion of unhealthy food/drinks to children?	~
Mandatory restriction on broadcast media?	~
Mandatory restriction on non-broadcast media?	~
Voluntary policies/marketing restrictions on the promotion of unhealthy food/drinks to children?	×
Are there mandatory standards for food in schools?	X
Are there any mandatory nutrient limits in any manufactured food products?	~
Nutrition standards for public sector procurement?	~





Political will and support

National obesity strategy or nutrition and physical activity national strategy?	~
National obesity strategy?	X
National childhood obesity strategy?	X
Comprehensive nutrition strategy?	~
Comprehensive physical activity strategy?	~
Evidence-based dietary guidelines and/or RDAs?	~
National target(s) on reducing obesity?	~
Guidelines/policy on obesity treatment?	~
Promotion of breastfeeding?	~
Monitoring and surveillance	
Monitoring of the prevalence and incidence for the main obesity-related NCDs and risk factors?	~
Within 5 years?	~
Governance and resource	
Multi-sectoral national co-ordination mechanism for obesity or nutrition (including obesity)?	×
Key	
Present Present Incoming Absent ? Unknown	wn
(voluntary)	

Last updated June 23, 2023

PDF created on July 6, 2024