

Report card Poland



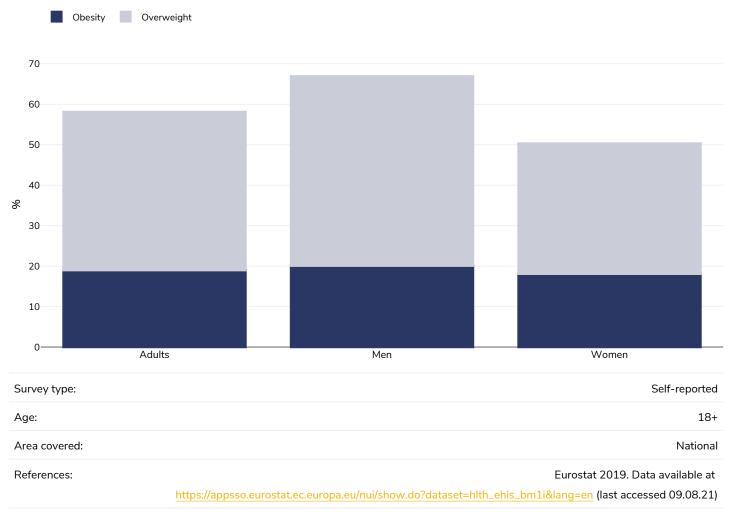
	Page
Obesity prevalence	3
Trend: % Adults living with obesity, 1997-2014	5
Trend: % Adults living with overweight or obesity, 1997-2014	7
Trend: % Children living with overweight or obesity, 1971-2009	9
Trend: % Adults living with obesity, 1996-2019	10
Trend: % Adults living with overweight or obesity, 1996-2019	12
Trend: % Adults living with obesity, selected countries, 1976-2019	14
Overweight/obesity by age and education	16
Overweight/obesity by education	19
Overweight/obesity by age	22
Overweight/obesity by region	24
Overweight/obesity by age and region	28
Overweight/obesity by age and socio-economic group	30
Overweight/obesity by socio-economic group	33
Overweight/obesity by age and limited activity	36
Insufficient physical activity	39
Sugar consumption	45
Estimated per capita sugar sweetened beverages intake	46
Prevalence of at least daily carbonated soft drink consumption	47
Prevalence of confectionery consumption	48
Prevalence of sweet/savoury snack consumption	49
Estimated per capita fruit intake	50
Prevalence of less than daily fruit consumption	51
Prevalence of less than daily vegetable consumption	52
Estimated per-capita processed meat intake	53
Estimated per capita whole grains intake	54
Mental health - depression disorders	55
Mental health - anxiety disorders	56
Oesophageal cancer	57
Breast cancer	59
Colorectal cancer	60
Pancreatic cancer	62
Gallbladder cancer	64
Kidney cancer	66
Cancer of the uterus	68
Raised blood pressure	69
Raised cholesterol	72
Raised fasting blood glucose	75
Diabetes prevalence	77

Contents	Page
Contextual factors	%%



Obesity prevalence

Adults, 2019

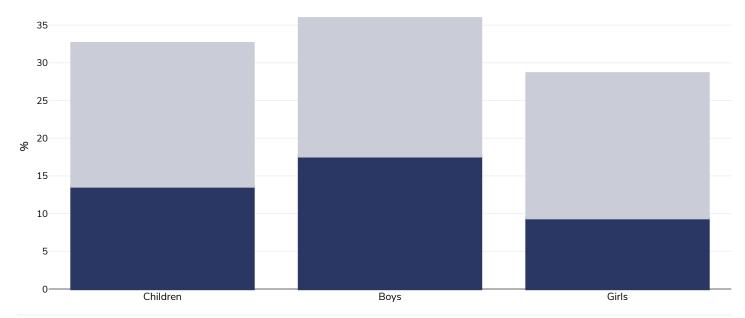


 $Unless \ otherwise \ noted, \ overweight \ refers \ to \ a \ BMI \ between \ 25kg \ and \ 29.9kg/m^2, \ obesity \ refers \ to \ a \ BMI \ greater \ than \ 30kg/m^2.$



Children, 2018-2020





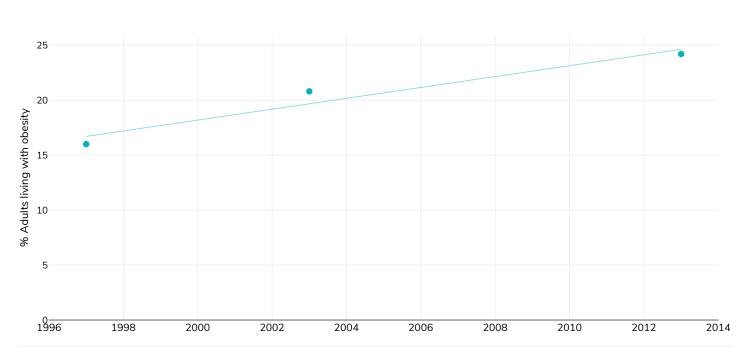
Survey type:	Measured
Age:	8
Sample size:	2690
Area covered:	National
References:	Report on the fifth round of data collection, 2018–2020: WHO European Childhood Obesity Surveillance Initiative (COSI). Copenhagen: WHO Regional Office for Europe; 2022. Licence: CC BY-NC-SA 3.0 IGO.
Cutoffs:	WHO 2007



% Adults living with obesity, 1997-2014

Men

Obesity



Survey type: Measured

References:

1997: Unpublished, provided by personal communication to World Obesity Federation' 2003: Polish Population Review; 27, 2005. Health Status of the Polish population aged over 19 years. Biblioteka Kardiologiczna on 97 2008.

2013: Stepaniak, U. et al. (2016) 'Prevalence of general and abdominal obesity and overweight among adults in Poland.

Results of the WOBASZ II study (2013-2014) and comparison with the WOBASZ study (2003-2005)', Pol Arch Med

Wewn, 18; 126(9), pp. 662-671. doi: 10.20452/pamw.3499

Notes:

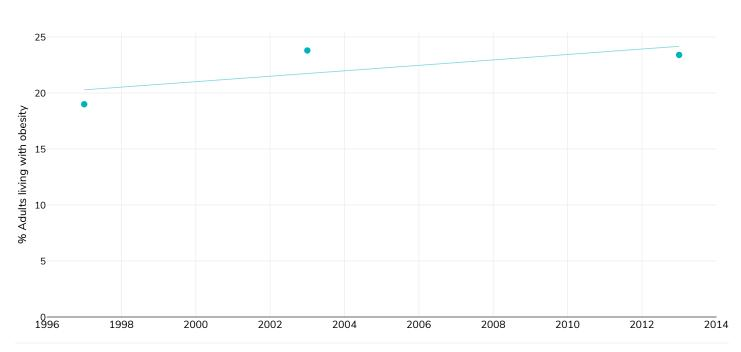
1997 data from unpublished source provided to World Obesity Federation

Unless otherwise noted, overweight refers to a BMI between 25kg and 29.9kg/m², obesity refers to a BMI greater than 30kg/m².



Women





Survey type: Measured

References:

1997: Unpublished, provided by personal communication to World Obesity Federation'

2003: Polish Population Review; 27, 2005. Health Status of the Polish population aged over 19 years. Biblioteka

Kardiologiczna on 97 2008.

2013: Stepaniak, U. et al. (2016) 'Prevalence of general and abdominal obesity and overweight among adults in Poland.

Results of the WOBASZ II study (2013-2014) and comparison with the WOBASZ study (2003-2005)', Pol Arch Med

Wewn, 18; 126(9), pp. 662-671. doi: 10.20452/pamw.3499

Notes:

1997 data from unpublished source provided to World Obesity Federation

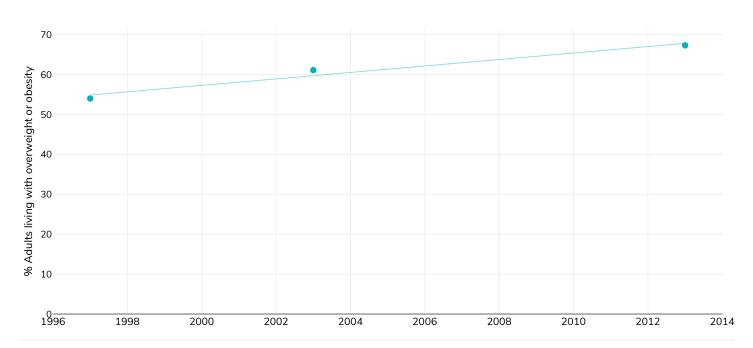
Unless otherwise noted, overweight refers to a BMI between 25kg and 29.9kg/m², obesity refers to a BMI greater than 30kg/m².



% Adults living with overweight or obesity, 1997-2014

Men

Overweight or obesity



Survey type: Measured

References:

1997: Unpublished, provided by personal communication to World Obesity Federation' 2003: Polish Population Review; 27, 2005. Health Status of the Polish population aged over 19 years. Biblioteka Kardiologiczna on 97 2008.

2013: Stepaniak, U. et al. (2016) 'Prevalence of general and abdominal obesity and overweight among adults in Poland.

Results of the WOBASZ II study (2013-2014) and comparison with the WOBASZ study (2003-2005)', Pol Arch Med

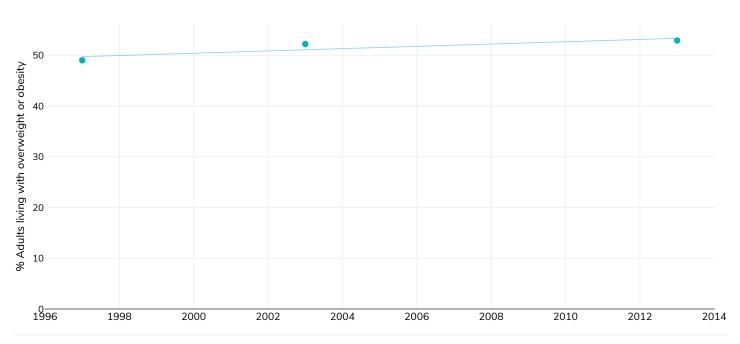
Wewn, 18; 126(9), pp. 662-671. doi: 10.20452/pamw.3499

Unless otherwise noted, overweight refers to a BMI between 25kg and 29.9kg/m², obesity refers to a BMI greater than 30kg/m².



Women

Overweight or obesity



Survey type: Measured

References:

1997: Unpublished, provided by personal communication to World Obesity Federation' 2003: Polish Population Review; 27, 2005. Health Status of the Polish population aged over 19 years. Biblioteka

Kardiologiczna on 97 2008.

2013: Stepaniak, U. et al. (2016) 'Prevalence of general and abdominal obesity and overweight among adults in Poland.

Results of the WOBASZ II study (2013-2014) and comparison with the WOBASZ study (2003-2005)', Pol Arch Med

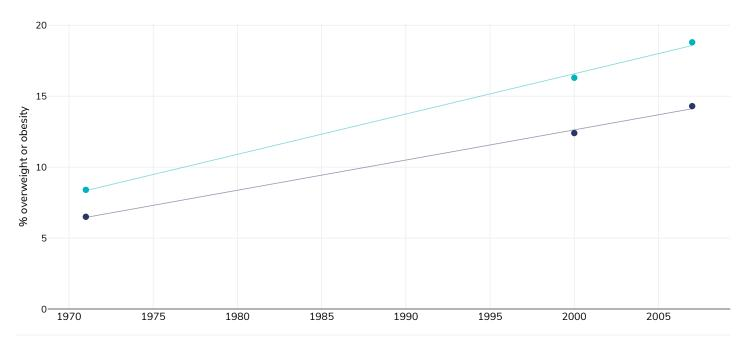
Wewn, 18; 126(9), pp. 662-671. doi: 10.20452/pamw.3499

Unless otherwise noted, overweight refers to a BMI between 25kg and 29.9kg/m², obesity refers to a BMI greater than 30kg/m².



% Children living with overweight or obesity, 1971-2009

Overweight or obesity, Boys
 Overweight or obesity, Girls



Survey type: Measured

References:

1971, 2000: Chrzanowska M, Koziel S and Ulijaszek SJ. (2007). Changes in BMI and the prevalence of overweight and obesity in children and adolescents in Cracow, Poland, 1971 - 2000. Economics and Human Biology 5:370 - 378. 2007: Ku&Istrok;aga Z, Grajda A, Gurzkowska B, Wojty&Istrok;o MA, Góźdź M, Litwin MS.The prevalence of overweight and obesity among Polish school- aged children and adolescents [Article in English, Polish]Przegl Epidemiol. 2016;70(4):641-651.

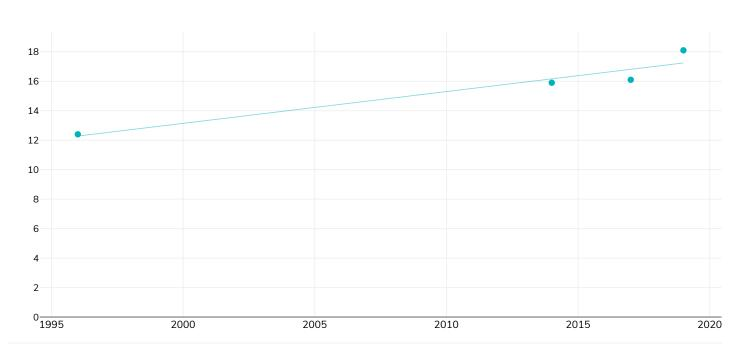
Definitions:



% Adults living with obesity, 1996-2019

Women

Obesity



Survey type: Self-reported

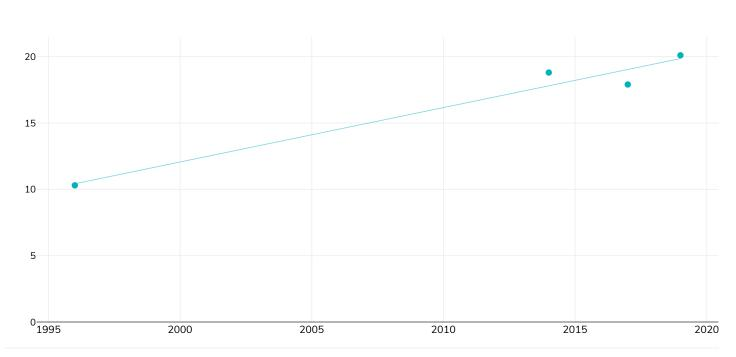
References:

For full details of references visit https://data.worldobesity.org/



Men





Survey type: Self-reported

References:

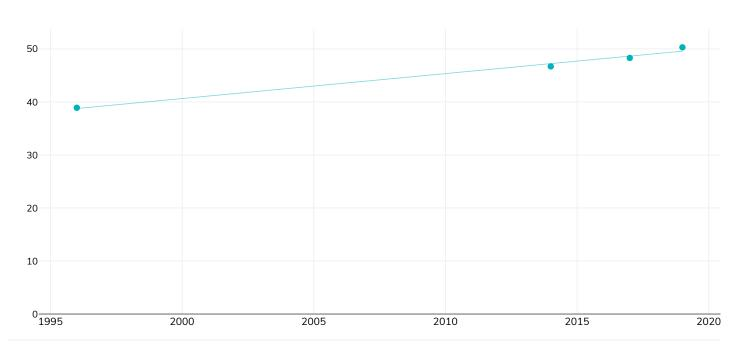
For full details of references visit https://data.worldobesity.org/



% Adults living with overweight or obesity, 1996-2019

Women

Overweight or obesity



Survey type: Self-reported

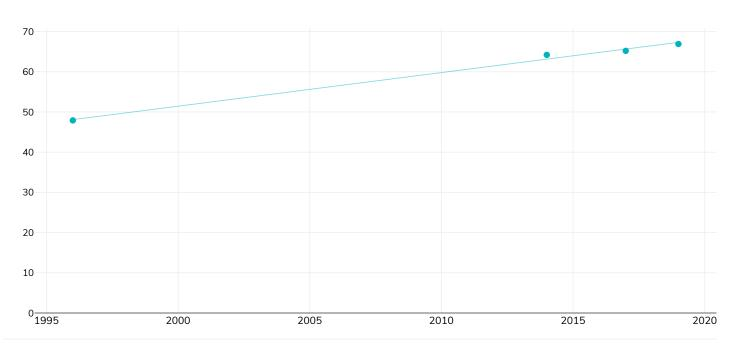
References:

For full details of references visit https://data.worldobesity.org/



Men

Overweight or obesity



Survey type: Self-reported

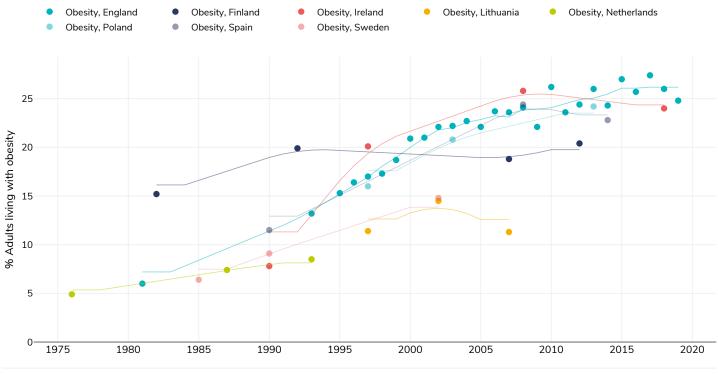
References:

For full details of references visit https://data.worldobesity.org/



% Adults living with obesity, selected countries, 1976-2019

Men

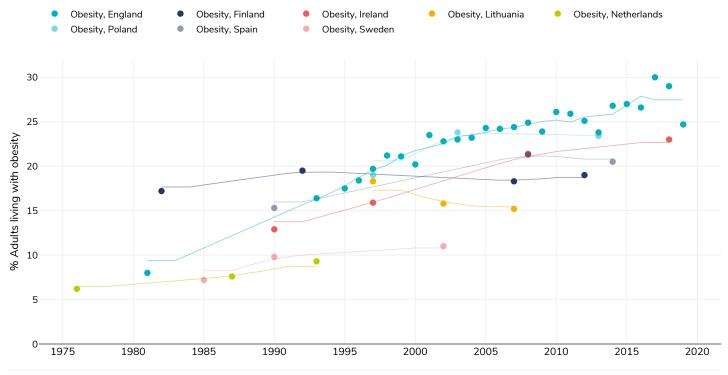


References:

For full details of references visit https://data.worldobesity.org/



Women



References:

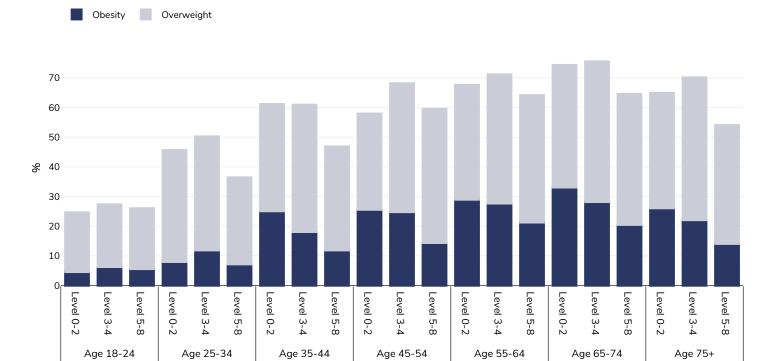
For full details of references visit

https://data.worldobesity.org/



Overweight/obesity by age and education

Adults, 2019



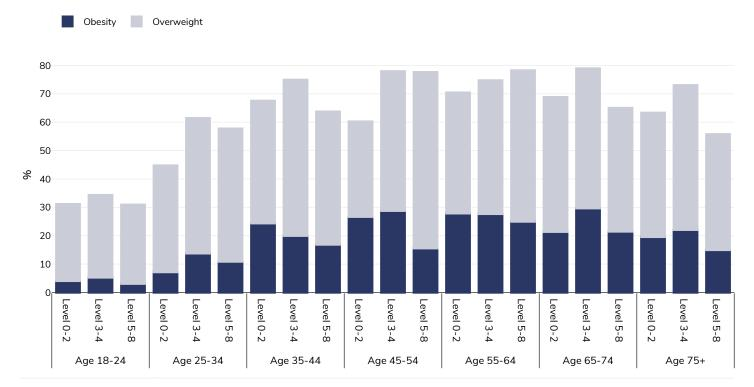
Survey type: Self-reported

Area covered: National

References: Eurostat 2019. Available at https://appsso.eurostat.ec.europa.eu/nui/show.do?dataset=hlth_ehis_bm1e&lang=en (last accessed 09.08.21).



Men, 2019



Survey type: Self-reported

Area covered: National

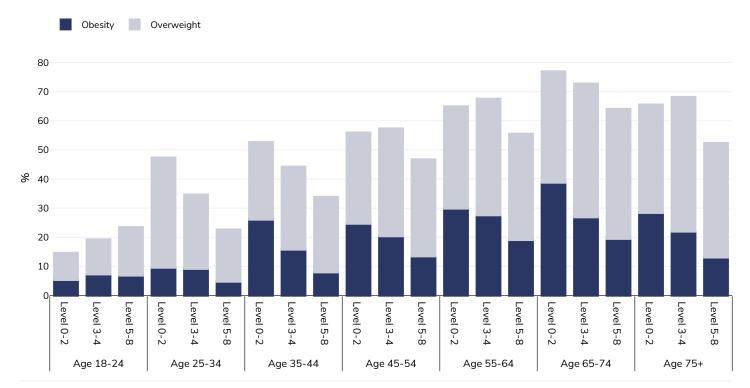
References:

Eurostat 2019. Available at https://appsso.eurostat.ec.europa.eu/nui/show.do?dataset=hlth_ehis_bm1e&lang=en

(last accessed 09.08.21).



Women, 2019



Survey type: Self-reported

Area covered: National

References:

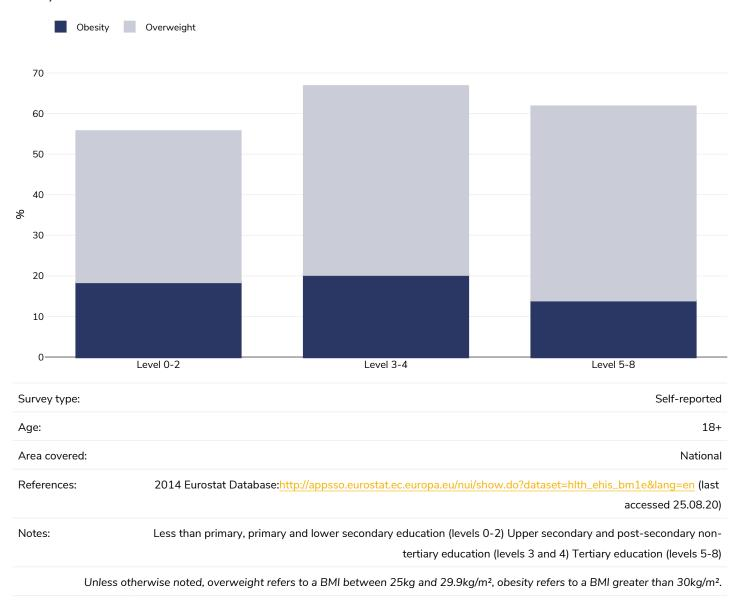
Eurostat 2019. Available at https://appsso.eurostat.ec.europa.eu/nui/show.do?dataset=hlth_ehis_bm1e&lang=en

(last accessed 09.08.21).



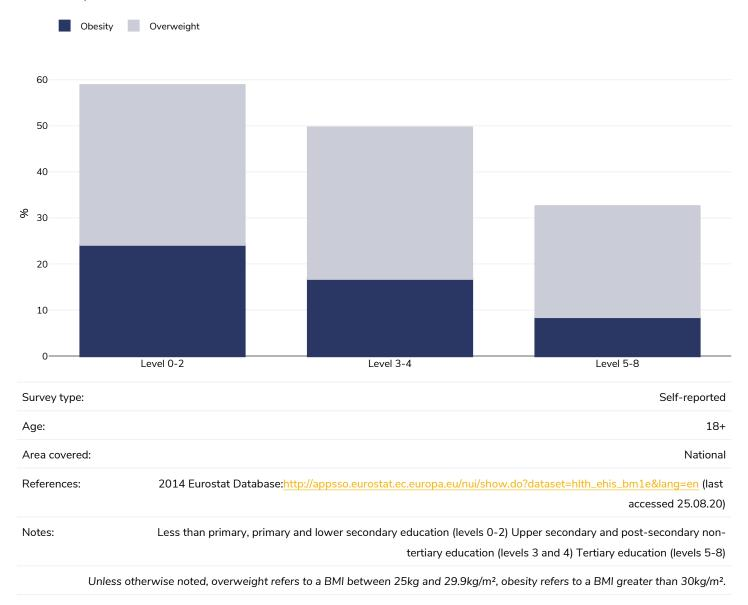
Overweight/obesity by education

Men, 2014



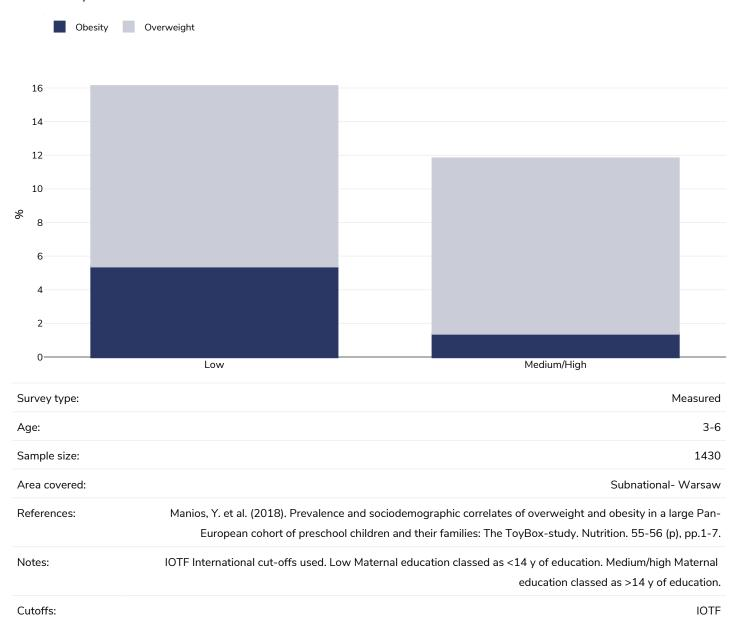


Women, 2014





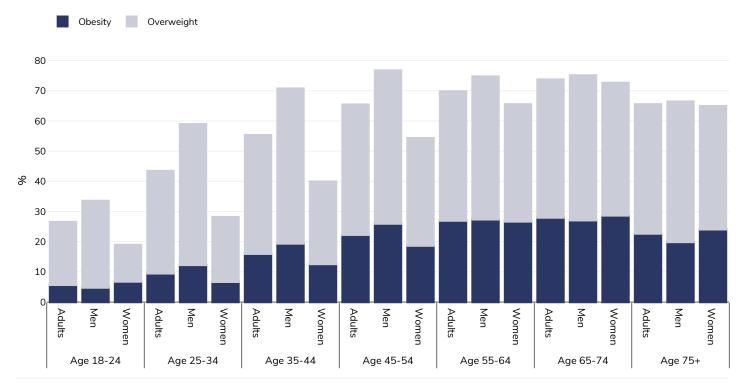
Children, 2012





Overweight/obesity by age

Adults, 2019



Survey type: Self-reported

Area covered: National

References:

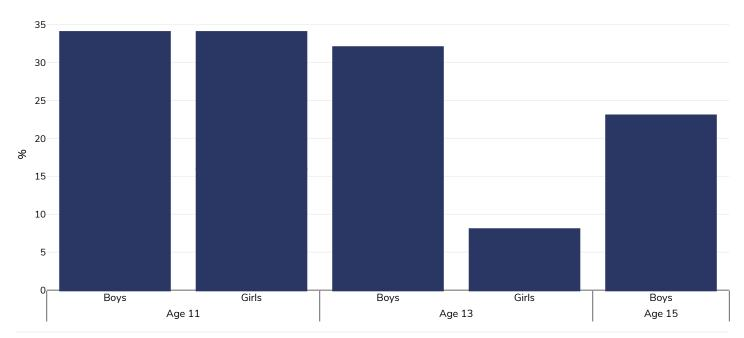
Eurostat 2019. Available at https://appsso.eurostat.ec.europa.eu/nui/show.do?dataset=hlth_ehis_bm1i&lang=en

(last accessed 09.08.21).



Children, 2017-2018





Survey type: Self-reported

Sample size: 5217

Area covered: National

References: World Health Organization (2020). Spotlight on adolescent health and well-being - Findings from the 2017/2018 Health

Behaviour in School-aged Children (HBSC) survey in Europe and Canada. Available at:

https://apps.who.int/iris/bitstream/handle/10665/332091/9789289055000-eng.pdf. Last accessed: 20.05.21.

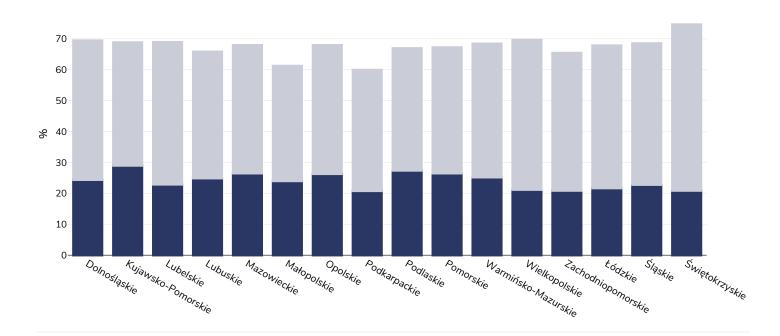
Cutoffs: WHO



Overweight/obesity by region

Men, 2013-2014





Age:	20+
Sample size:	6164
Area covered	National

References:

Survey type:

Stepaniak, Urszula, et al. "Prevalence of General and Abdominal Obesity and Overweight among Adults in Poland.

Results of the WOBASZ II Study (2013–2014) and Comparison with the WOBASZ Study (2003–2005)." Polish Archives of Internal Medicine, vol. 126, no. 9, 18 Aug. 2016, pubmed.ncbi.nlm.nih.gov/27535012/, 10.20452/pamw.3499.

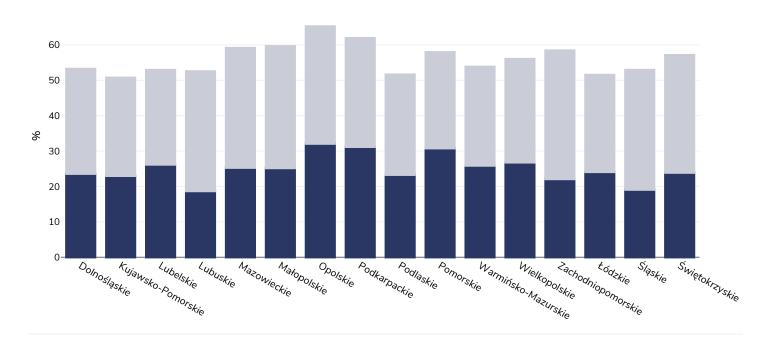
Accessed 1 June 2021.

Measured



Women, 2013-2014





Survey type:	Measured
Age:	20+
Sample size:	6164
Area covered:	National

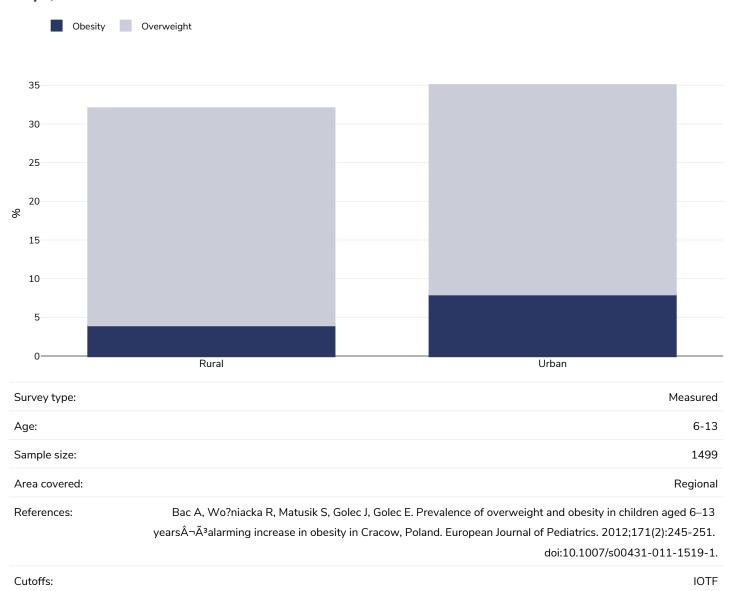
References:

Stepaniak, Urszula, et al. "Prevalence of General and Abdominal Obesity and Overweight among Adults in Poland. Results of the WOBASZ II Study (2013–2014) and Comparison with the WOBASZ Study (2003–2005)." Polish Archives of Internal Medicine, vol. 126, no. 9, 18 Aug. 2016, pubmed.ncbi.nlm.nih.gov/27535012/, 10.20452/pamw.3499.

Accessed 1 June 2021.

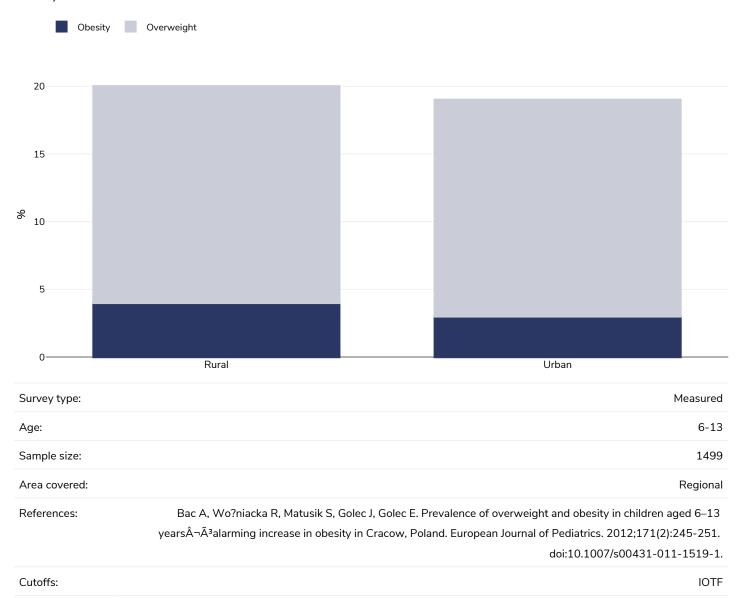


Boys, 2008-2009





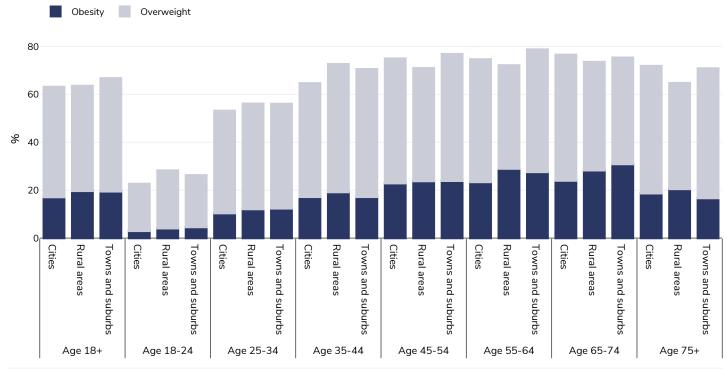
Girls, 2008-2009





Overweight/obesity by age and region

Men, 2014



Survey type:

Area covered:

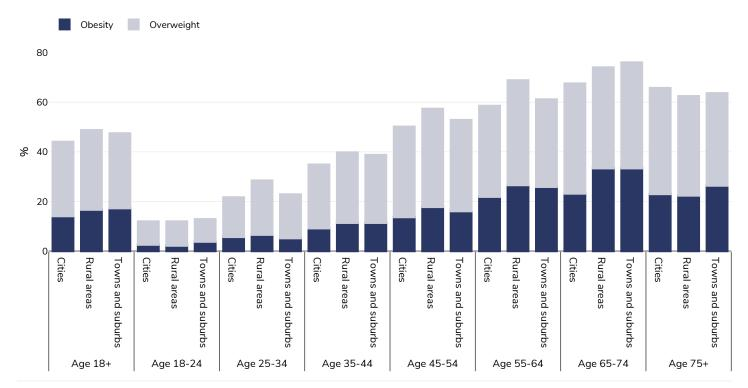
National

References:

2014 Eurostat Database: http://appsso.eurostat.ec.europa.eu/nui/show.do?dataset=hlth_ehis_bm1e&lang=en (last accessed 25.08.20)



Women, 2014



Survey type: Self-reported

Area covered: National

References:

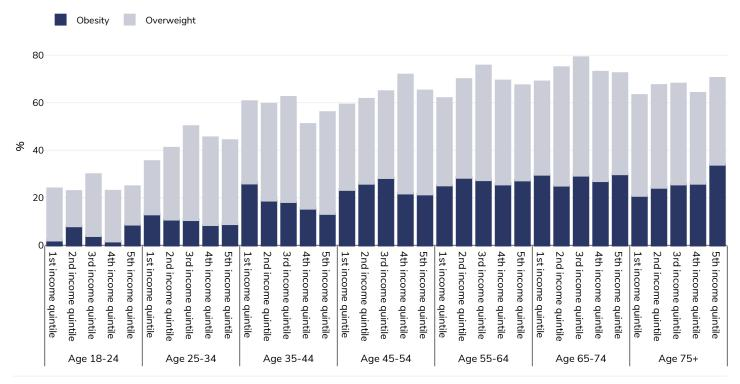
2014 Eurostat Database:http://appsso.eurostat.ec.europa.eu/nui/show.do?dataset=hlth_ehis_bm1e&lang=en (last

accessed 25.08.20)



Overweight/obesity by age and socio-economic group

Adults, 2019



Survey type: Self-reported

Area covered: National

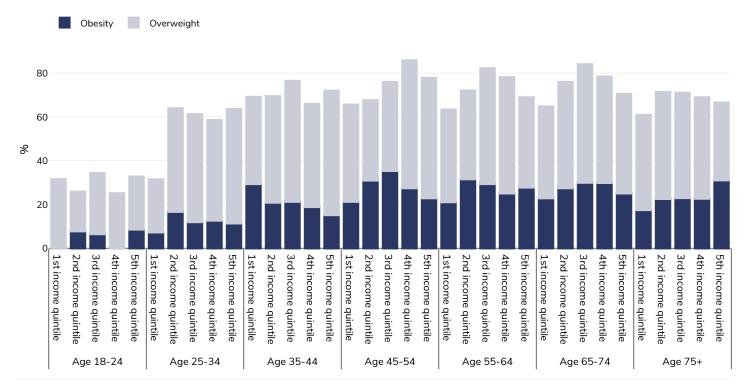
References:

Eurostat 2019. Available at https://appsso.eurostat.ec.europa.eu/nui/show.do?dataset=hlth_ehis_bm1i&lang=en

(last accessed 09.08.21).



Men, 2019



Survey type: Self-reported

Area covered: National

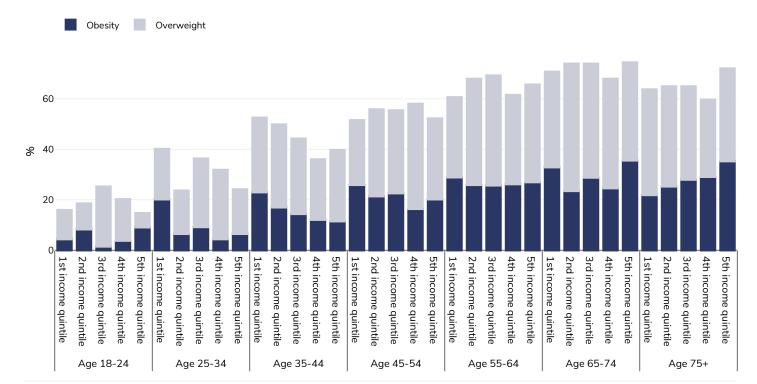
References:

Eurostat 2019. Available at https://appsso.eurostat.ec.europa.eu/nui/show.do?dataset=hlth_ehis_bm1i&lang=en

(last accessed 09.08.21).



Women, 2019



Survey type: Self-reported

Area covered: National

References:

Eurostat 2019. Available at https://appsso.eurostat.ec.europa.eu/nui/show.do?dataset=hlth_ehis_bm1i&lang=en

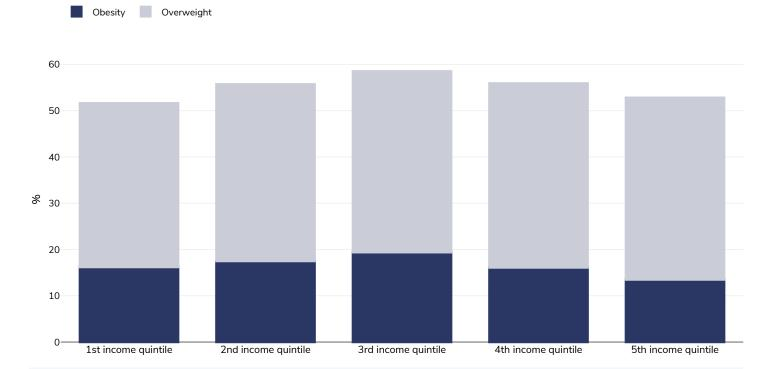
(last accessed 09.08.21).



Overweight/obesity by socio-economic group

Adults, 2017

References:



Survey type:	Self-reported
Age:	16+
Sample size:	25,847
Area covered:	National

Incomes and living conditions of the population of Poland – report from the EU-SILC survey of 2017. Available at:

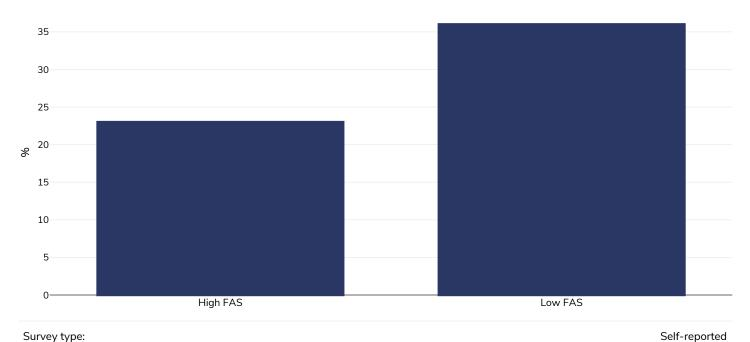
 $\underline{\text{https://stat.gov.pl/files/gfx/portalinformacyjny/en/defaultaktualnosci/3305/1/10/1/incomes_and_living_conditions_eu-living_eu-living$

silc_2017.pdf. Last accessed: 03.06.21.



Boys, 2017-2018

Overweight or obesity



, ,,	·
Age:	11-15
Sample size:	5217
Area covered:	National
References:	World Health Organization (2020). Spotlight on adolescent health and well-heing - Findings from the 2017/2018 Health

References:

World Health Organization (2020). Spotlight on adolescent health and well-being - Findings from the 2017/2018 Health Behaviour in School-aged Children (HBSC) survey in Europe and Canada. Available at:

https://apps.who.int/iris/bitstream/handle/10665/332091/9789289055000-eng.pdf. Last accessed: 25.05.21.

Notes:

HBSC Family Affluence Scale (FAS) - "HBSC uses an alternative measure, the Family Affluence Scale, which asks young people about material assets such as family cars, number of foreign holidays, computers, bathrooms and dishwashers in the household, holidays and having a bedroom to oneself. The scale, which enables users to add up how many of these assets a young person has in their home compared with other adolescents in their country/region, has been shown to provide a valid indicator of relative affluence."

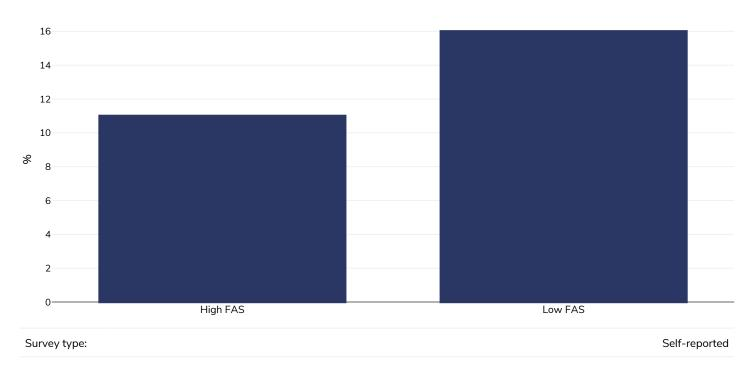
Definitions: HBSC Family Affluence Scale (FAS)

Cutoffs: WHO



Girls, 2017-2018

Overweight or obesity



Age:	11-15
Sample size:	5217
Area covered:	National
References: W	orld Health Organization (2020). Spotlight on adolescent health and well-being - Findings from the 2017/2018 Health Behaviour in School-aged Children (HBSC) survey in Europe and Canada. Available at:

https://apps.who.int/iris/bitstream/handle/10665/332091/9789289055000-eng.pdf. Last accessed: 25.05.21.

Notes: HBSC Family Affluence Scale (FAS) - "HBSC uses an alternative measure, the Family Affluence Scale, which asks young people about material assets such as family cars, number of foreign holidays, computers, bathrooms and dishwashers in the household, holidays and having a bedroom to oneself. The scale, which enables users to add up how many of these assets a young person has in their home compared with other adolescents in their country/region, has been shown to

Definitions: provide a valid indicator of relative affluence."

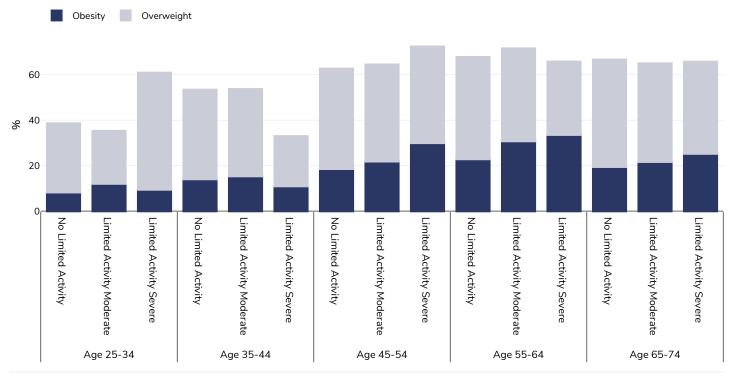
HBSC Family Affluence Scale (FAS)

Cutoffs: WHO



Overweight/obesity by age and limited activity

Adults, 2014



Survey type:

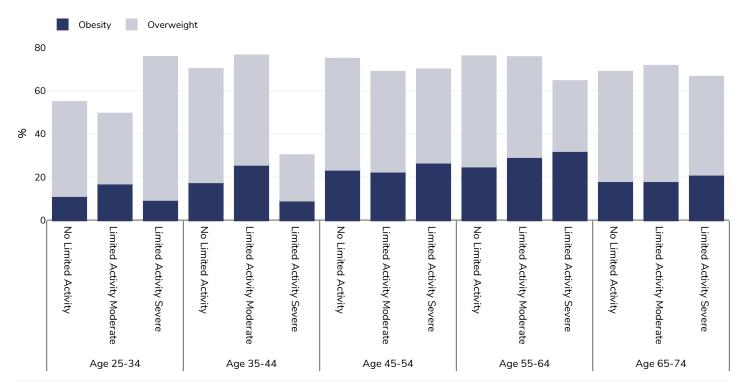
Area covered:

References:

Eurostat 2014 available at https://appsso.eurostat.ec.europa.eu/nui/submitViewTableAction.do (last accessed 06.10.21)



Men, 2014



Survey type: Self-reported

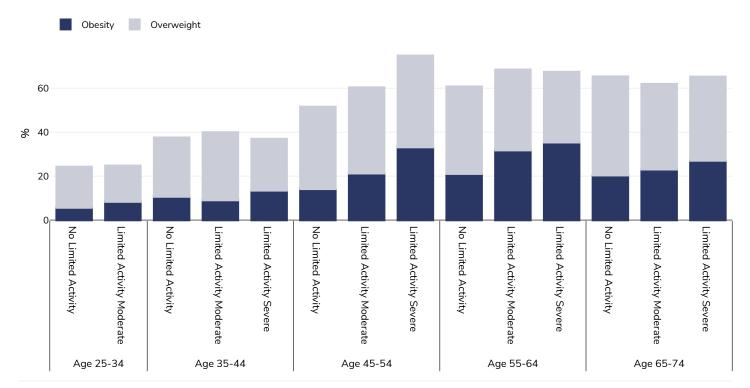
Area covered: National

References:

Eurostat 2014 available at https://appsso.eurostat.ec.europa.eu/nui/submitViewTableAction.do (last accessed 06.10.21)

Unless otherwise noted, overweight refers to a BMI between 25kg and 29.9kg/m², obesity refers to a BMI greater than 30kg/m².





Survey type: Self-reported

Area covered: National

References:

 $Eurostat\ 2014\ available\ at\ {\color{blue} \underline{https://appsso.eurostat.ec.europa.eu/nui/submitViewTableAction.do}}\ (last\ accessed$

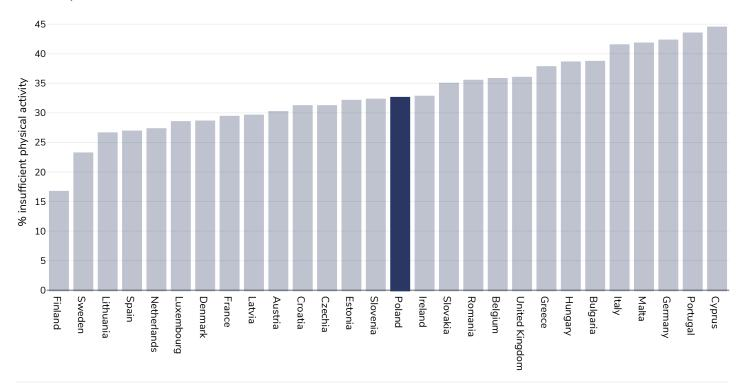
06.10.21)

Unless otherwise noted, overweight refers to a BMI between 25kg and 29.9kg/m², obesity refers to a BMI greater than 30kg/m².



Insufficient physical activity

Adults, 2016



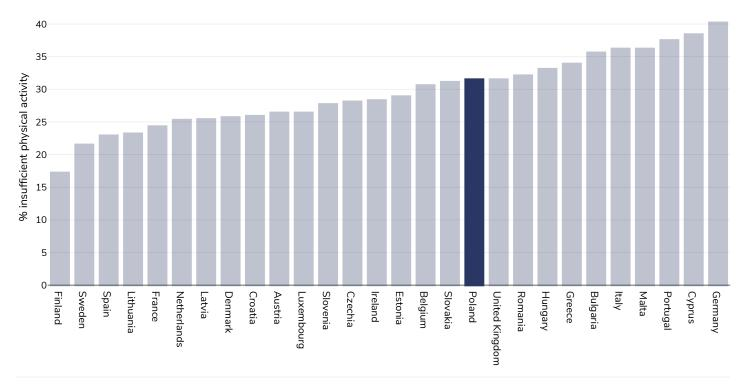
References:

Guthold R, Stevens GA, Riley LM, Bull FC. Worldwide trends in insufficient physical activity from 2001 to 2016: a pooled analysis of 358 population-based surveys with 1.9 million participants. Lancet 2018 http://dx.doi.org/10.1016/S2214-

109X(18)30357-7

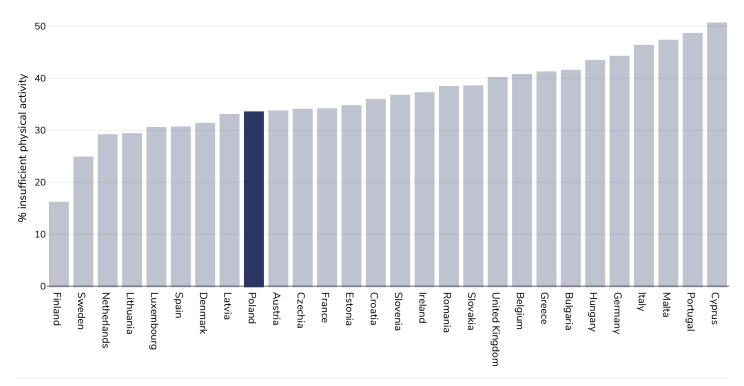


Men, 2016



References: Guthold R, Stevens GA, Riley LM, Bull FC. Worldwide trends in insufficient physical activity from 2001 to 2016: a pooled analysis of 358 population-based surveys with 1.9 million participants. Lancet 2018 http://dx.doi.org/10.1016/S2214-109X(18)30357-7

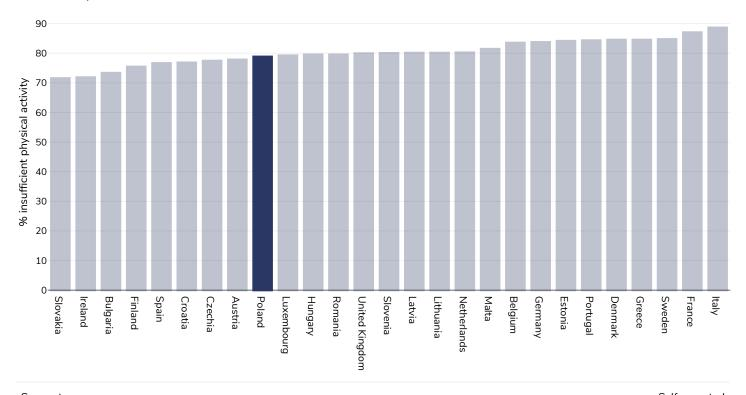




References: Guthold R, Stevens GA, Riley LM, Bull FC. Worldwide trends in insufficient physical activity from 2001 to 2016: a pooled analysis of 358 population-based surveys with 1.9 million participants. Lancet 2018 http://dx.doi.org/10.1016/S2214-109X(18)30357-7



Children, 2016



Survey type: Self-reported
Age: 11-17

References:

Global Health Observatory data repository, World Health Organisation,

https://apps.who.int/gho/data/node.main.A893ADO?lang=en (last accessed 16.03.21)

Notes:

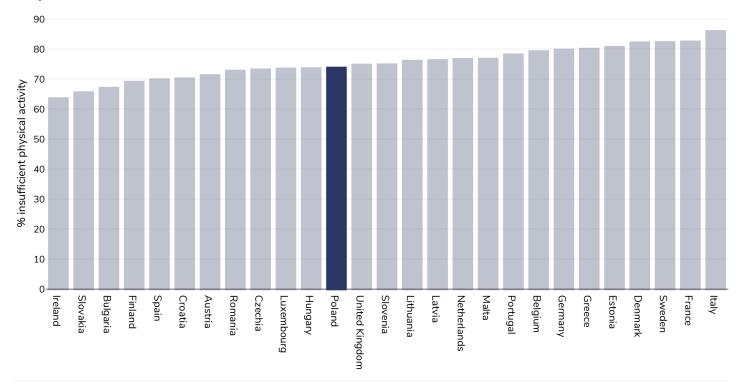
% of school going adolescents not meeting WHO recommendations on Physical Activity for Health, i.e. doing less than 60 minutes of moderate- to vigorous-intensity physical activity daily.

Definitions:

% Adolescents insufficiently active (age standardised estimate)



Boys, 2016



Survey type:	Self-reported
Age:	11-17

References:

Global Health Observatory data repository, World Health Organisation,

https://apps.who.int/gho/data/node.main.A893ADO?lang=en (last accessed 16.03.21)

Notes:

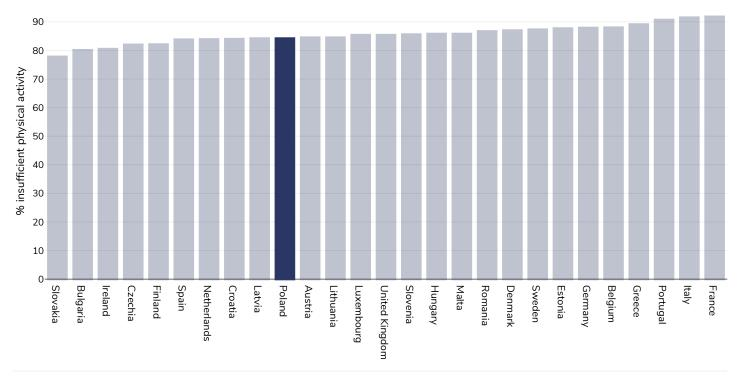
% of school going adolescents not meeting WHO recommendations on Physical Activity for Health, i.e. doing less than 60 minutes of moderate- to vigorous-intensity physical activity daily.

Definitions:

% Adolescents insufficiently active (age standardised estimate)



Girls, 2016



Survey type:	Self-reported
Age:	11-17
References:	Global Health Observatory data repository, World Health Organisation, https://apps.who.int/gho/data/node.main.A893ADO?lang=en (last accessed 16.03.21)
Notes:	% of school going adolescents not meeting WHO recommendations on Physical Activity for Health, i.e. doing less

Definitions:

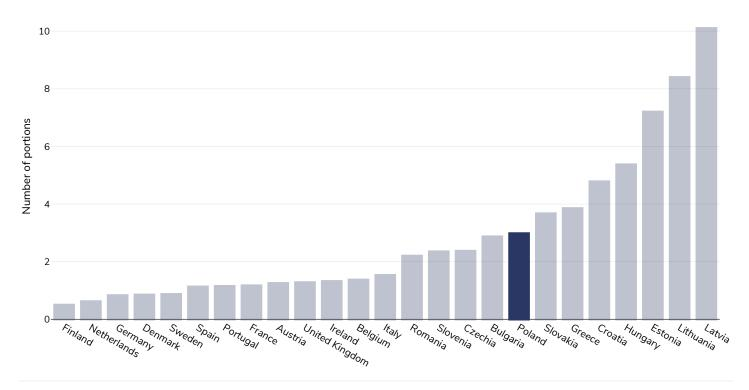
% Adolescents insufficiently active (age standardised estimate)

than 60 minutes of moderate- to vigorous-intensity physical activity daily.



Sugar consumption

Adults, 2016



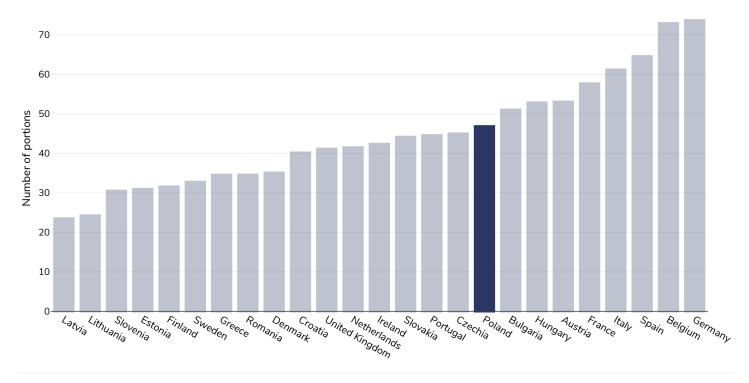
References: Source: Euromonitor International

Definitions: Sugar consumption (Number of 500g sugar portions/person/month)



Estimated per capita sugar sweetened beverages intake

Adults, 2016



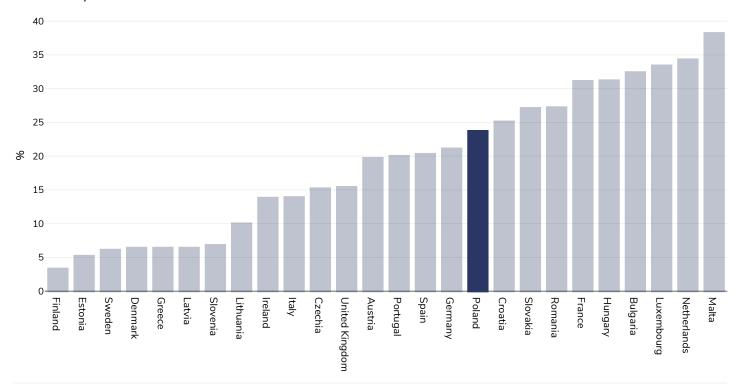
References:

Source: Euromonitor International



Prevalence of at least daily carbonated soft drink consumption

Children, 2014



Survey type: Measured

References:

World Health Organization. (2017). Adolescent obesity and related behaviours: Trends and inequalities in the who european region, 2002-2014: observations from the Health Behavior in School-aged Children (HBSC) WHO collaborative cross-national study (J. Inchley, D. Currie, J. Jewel, J. Breda, & V. Barnekow, Eds.). World Health Organization. Sourced from

Food Systems Dashboard http://www.foodsystemsdashboard.org

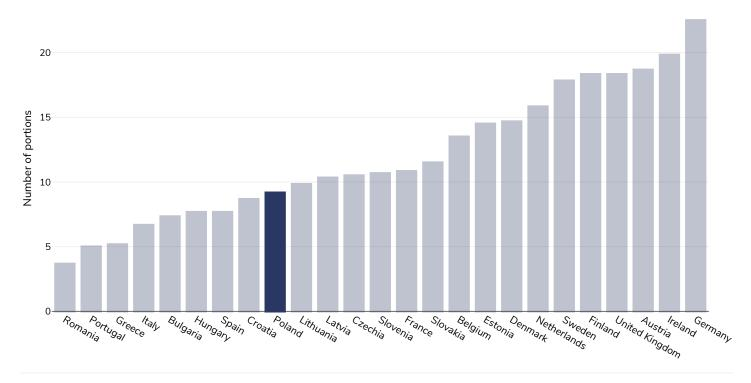
Notes: 15-year-old adolescents

Definitions: Prevalence of at least daily carbonated soft drink consumption (% of at least daily carbonated soft drink consumption)



Prevalence of confectionery consumption

Adults, 2016



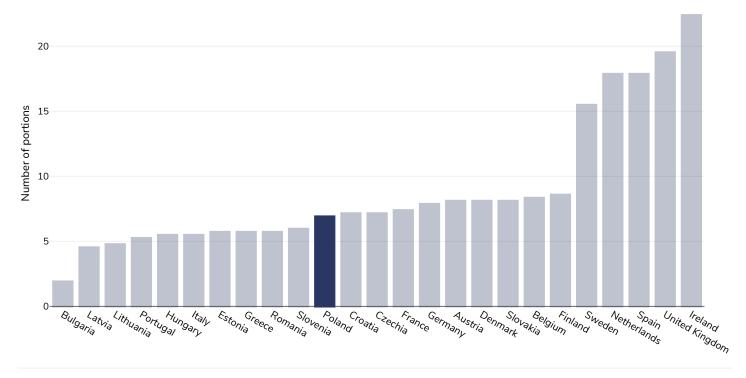
References: Source: Euromonitor International

Definitions: Prevalence of confectionery consumption (Number of 50g confectionery portions/person/month)



Prevalence of sweet/savoury snack consumption

Adults, 2016



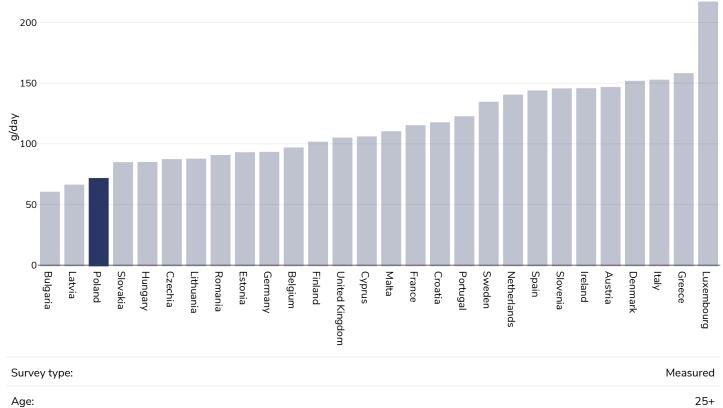
References: Source: Euromonitor International

Definitions: Prevalence of sweet/savoury snack consumption (Number of 35g sweet/savoury snack portions/person/month)



Estimated per capita fruit intake

Adults, 2017



Age:

References:

Global Burden of Disease, the Institute for Health Metrics and Evaluation http://ghdx.healthdata.org/

Definitions:

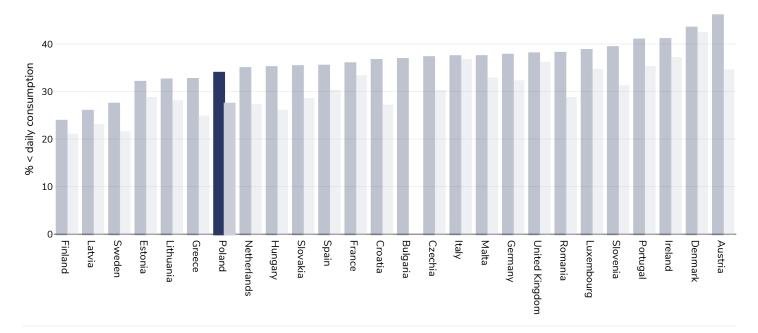
Estimated per-capita fruit intake (g/day)



Prevalence of less than daily fruit consumption

Children, 2014





Survey type: Measured

References:

Global School-based Student Health Surveys. Beal et al (2019). Global Patterns of Adolescent Fruit, Vegetable, Carbonated Soft Drink, and Fast-food consumption: A meta-analysis of global school-based student health surveys. Food and Nutrition Bulletin. https://doi.org/10.1177/0379572119848287. Sourced from Food Systems Dashboard

 $\underline{\text{http://www.foodsystemsdashboard.org/food-system}}$

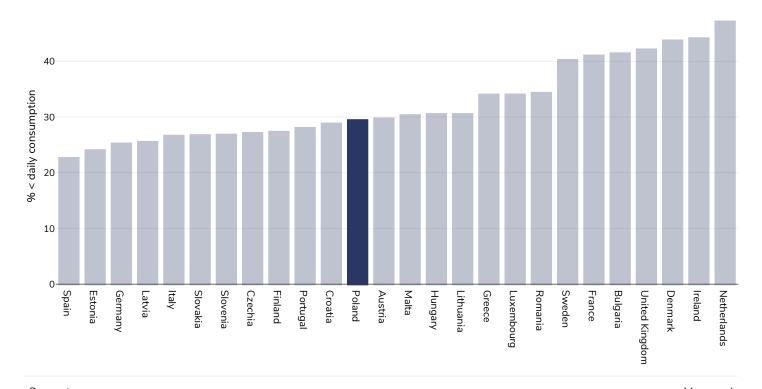
Definitions:

Prevalence of less-than-daily fruit consumption (% less-than-daily fruit consumption)



Prevalence of less than daily vegetable consumption

Children, 2014



Survey type: Measured

Age: 12-17

References:

Beal et al. (2019). Global Patterns of Adolescent Fruit, Vegetable, Carbonated Soft Drink, and Fast-food consumption: A meta-analysis of global school-based student health surveys. Food and Nutrition Bulletin.

 $\underline{\text{https://doi.org/10.1177/0379572119848287}} \text{ sourced from Food Systems Dashboard}$

http://www.foodsystemsdashboard.org/food-system

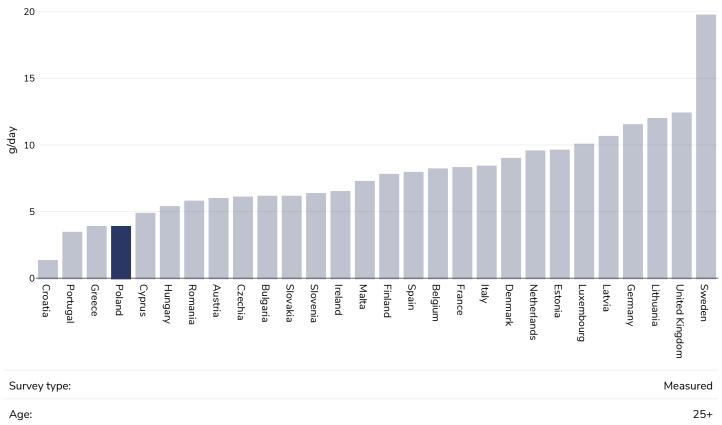
Definitions:

Prevalence of less-than-daily vegetable consumption (% less-than-daily vegetable consumption)



Estimated per-capita processed meat intake

Adults, 2017



Survey type:

Age:

Clobal Burden of Disease, the Institute for Health Metrics and Evaluation http://ghdx.healthdata.org/

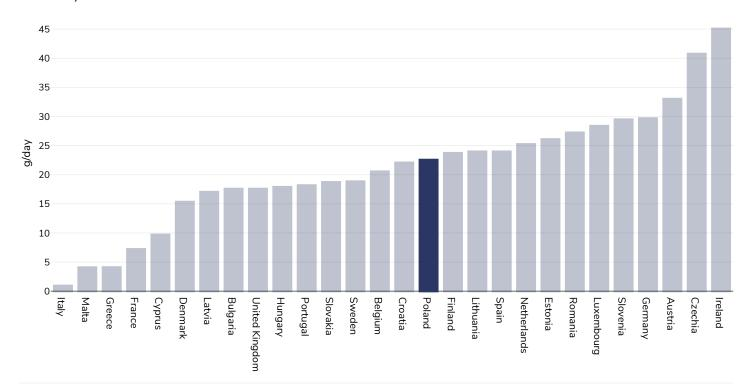
Definitions:

Estimated per-capita processed meat intake (g per day)



Estimated per capita whole grains intake

Adults, 2017

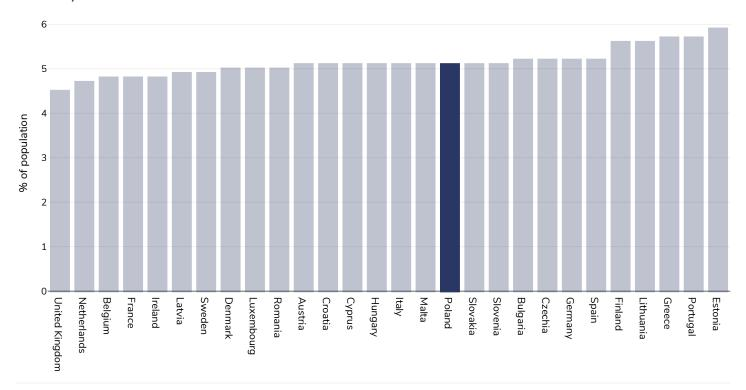


Survey type:	Measured
Age:	25+
References:	Global Burden of Disease, the Institute for Health Metrics and Evaluation http://ghdx.healthdata.org/
Definitions:	Estimated per-capita whole grains intake (g/day)



Mental health - depression disorders

Adults, 2015



References:

Prevalence data from Global Burden of Disease study 2015 (http://ghdx.healthdata.org) published in: Depression and Other Common Mental Disorders: Global Health Estimates. Geneva: World Health Organization; 2017. Licence: CC BY-NC-SA 3.0 IGO.

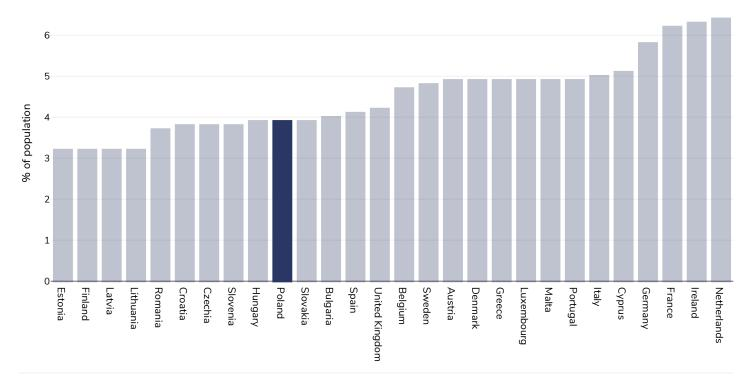
Definitions:

% of population with depression disorders



Mental health - anxiety disorders

Adults, 2015



References:

Prevalence data from Global Burden of Disease study 2015 (http://ghdx.healthdata.org) published in: Depression and Other Common Mental Disorders: Global Health Estimates. Geneva: World Health Organization; 2017. Licence: CC BY-NC-SA 3.0 IGO.

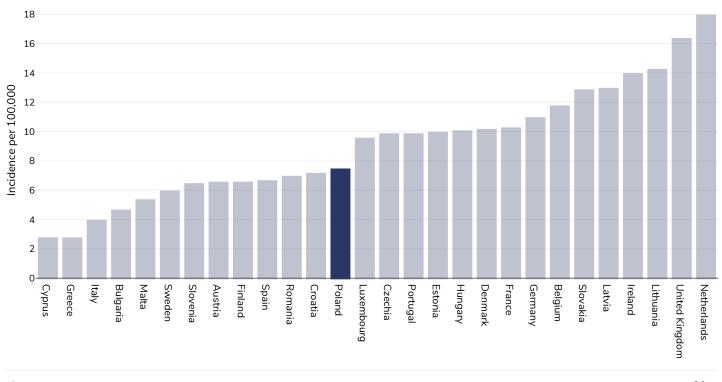
Definitions:

% of population with anxiety disorders



Oesophageal cancer

Men, 2020



Age: 20+

Area covered: National

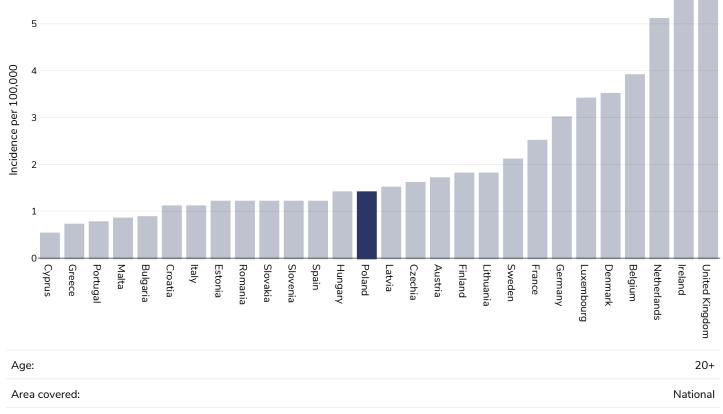
References:

Ferlay J, Ervik M, Lam F, Colombet M, Mery L, Piñeros M, Znaor A, Soerjomataram I, Bray F (2020). Global Cancer Observatory: Cancer Today. Lyon, France: International Agency for Research on Cancer. Available from:

https://gco.iarc.fr/today, accessed 10.01.2285

Definitions:





References:

Ferlay J, Ervik M, Lam F, Colombet M, Mery L, Piñeros M, Znaor A, Soerjomataram I, Bray F (2020). Global Cancer Observatory: Cancer Today. Lyon, France: International Agency for Research on Cancer. Available from:

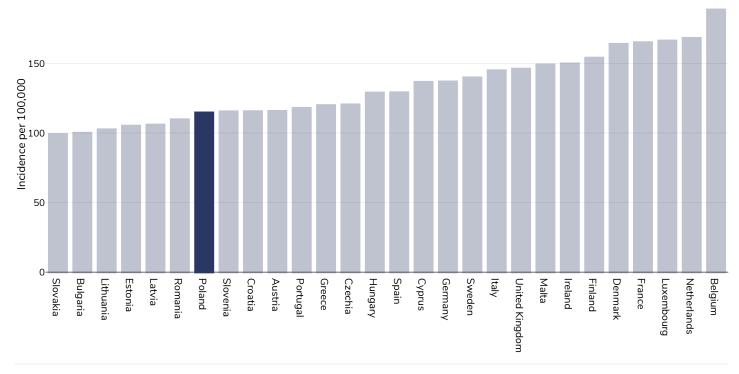
https://gco.iarc.fr/today, accessed 10.01.2285

Definitions:



Breast cancer

Women, 2020



Age: 20+

Area covered: National

References:

Ferlay J, Ervik M, Lam F, Colombet M, Mery L, Piñeros M, Znaor A, Soerjomataram I, Bray F (2020). Global Cancer Observatory: Cancer Today. Lyon, France: International Agency for Research on Cancer. Available from:

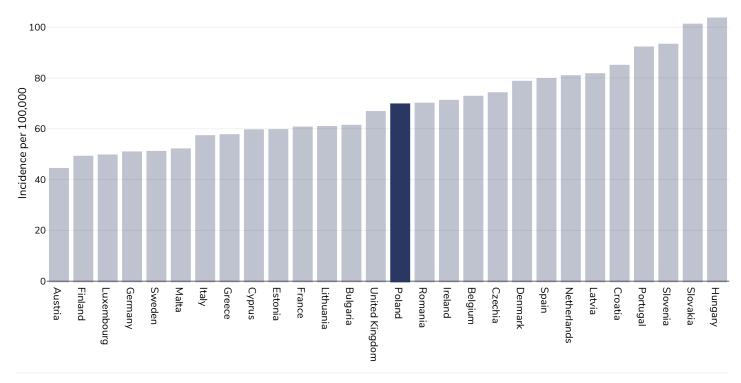
https://gco.iarc.fr/today, accessed 10.01.2285

Definitions:



Colorectal cancer

Men, 2020



Age: 20+

Area covered: National

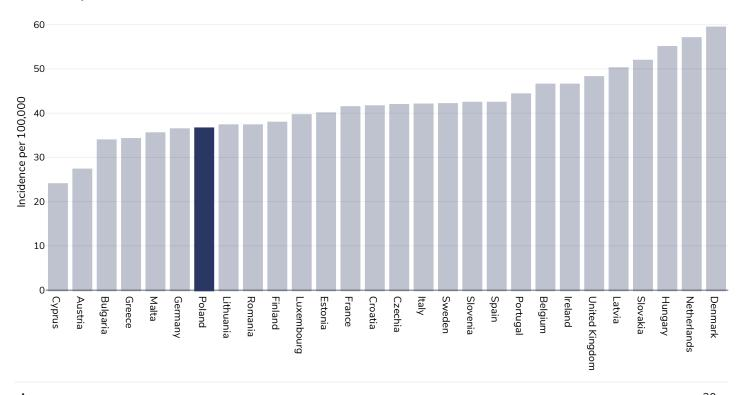
References:

Ferlay J, Ervik M, Lam F, Colombet M, Mery L, Piñeros M, Znaor A, Soerjomataram I, Bray F (2020). Global Cancer Observatory: Cancer Today. Lyon, France: International Agency for Research on Cancer. Available from:

https://gco.iarc.fr/today, accessed 10.01.2285

Definitions:





Age: 20+

Area covered: National

References:

Ferlay J, Ervik M, Lam F, Colombet M, Mery L, Piñeros M, Znaor A, Soerjomataram I, Bray F (2020). Global Cancer Observatory: Cancer Today. Lyon, France: International Agency for Research on Cancer. Available from:

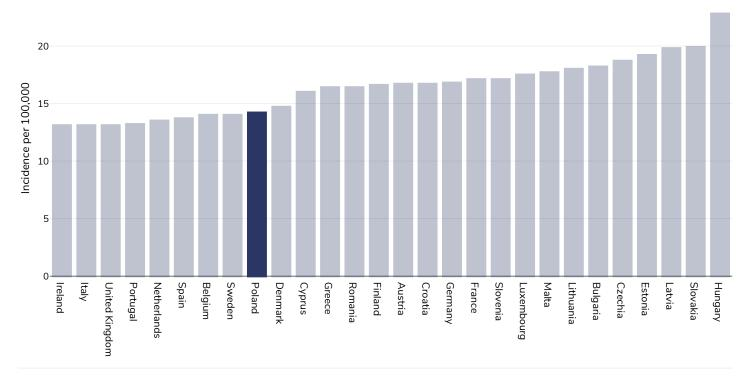
https://gco.iarc.fr/today, accessed 10.01.2285

Definitions:



Pancreatic cancer

Men, 2020



Age: 20+

Area covered: National

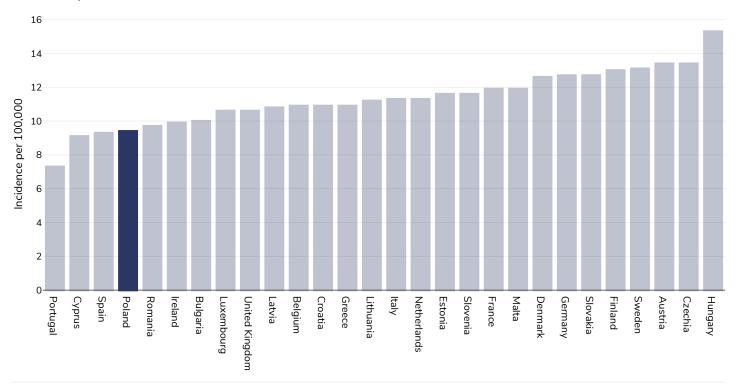
References:

Ferlay J, Ervik M, Lam F, Colombet M, Mery L, Piñeros M, Znaor A, Soerjomataram I, Bray F (2020). Global Cancer Observatory: Cancer Today. Lyon, France: International Agency for Research on Cancer. Available from:

https://gco.iarc.fr/today, accessed 10.01.2285

Definitions:





Age: 20+

Area covered: National

References:

Ferlay J, Ervik M, Lam F, Colombet M, Mery L, Piñeros M, Znaor A, Soerjomataram I, Bray F (2020). Global Cancer Observatory: Cancer Today. Lyon, France: International Agency for Research on Cancer. Available from:

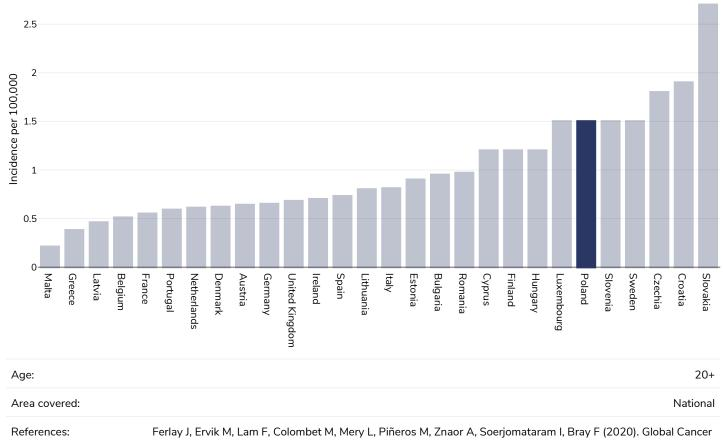
https://gco.iarc.fr/today, accessed 10.01.2285

Definitions:



Gallbladder cancer

Men, 2020

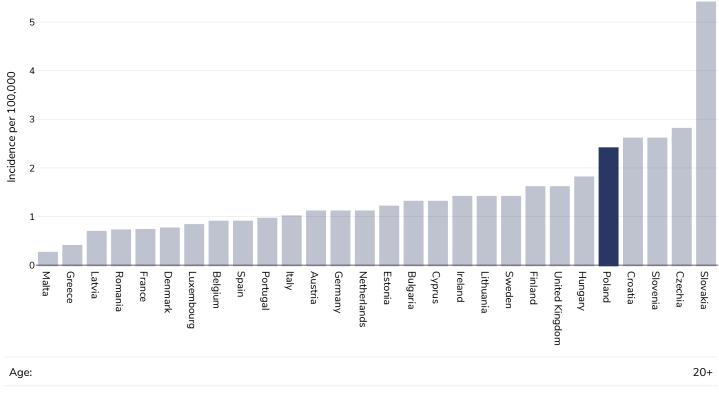


Observatory: Cancer Today. Lyon, France: International Agency for Research on Cancer. Available from:

https://gco.iarc.fr/today, accessed 10.01.2285

Definitions:





Area covered: National

References:

Ferlay J, Ervik M, Lam F, Colombet M, Mery L, Piñeros M, Znaor A, Soerjomataram I, Bray F (2020). Global Cancer Observatory: Cancer Today. Lyon, France: International Agency for Research on Cancer. Available from:

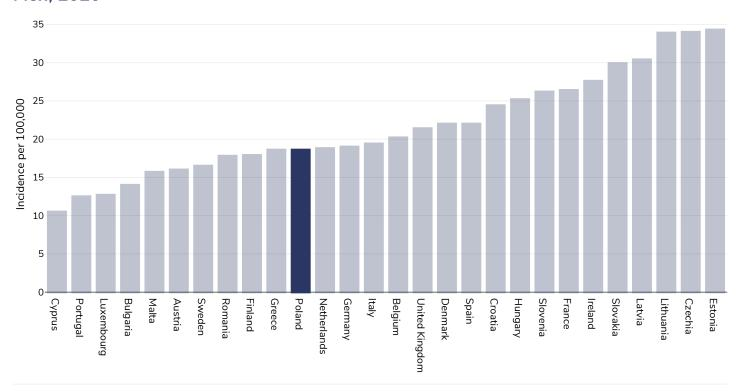
https://gco.iarc.fr/today, accessed 10.01.2285

Definitions:



Kidney cancer

Men, 2020



Age: 20+

Area covered: National

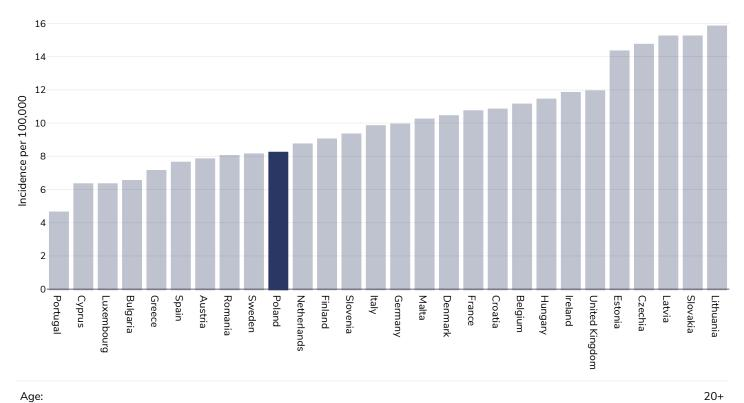
References:

Ferlay J, Ervik M, Lam F, Colombet M, Mery L, Piñeros M, Znaor A, Soerjomataram I, Bray F (2020). Global Cancer Observatory: Cancer Today. Lyon, France: International Agency for Research on Cancer. Available from:

https://gco.iarc.fr/today, accessed 10.01.2285

Definitions:





National Area covered:

References:

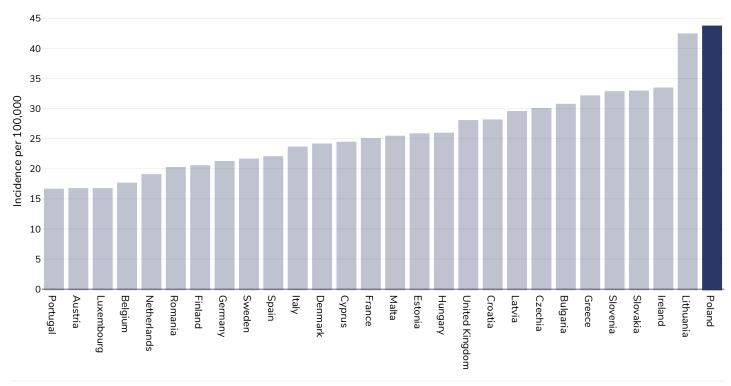
Ferlay J, Ervik M, Lam F, Colombet M, Mery L, Piñeros M, Znaor A, Soerjomataram I, Bray F (2020). Global Cancer Observatory: Cancer Today. Lyon, France: International Agency for Research on Cancer. Available from: https://gco.iarc.fr/today, accessed 10.01.2285

Definitions:



Cancer of the uterus

Women, 2020



Age: 20+

Area covered: National

References:

Ferlay J, Ervik M, Lam F, Colombet M, Mery L, Piñeros M, Znaor A, Soerjomataram I, Bray F (2020). Global Cancer Observatory: Cancer Today. Lyon, France: International Agency for Research on Cancer. Available from:

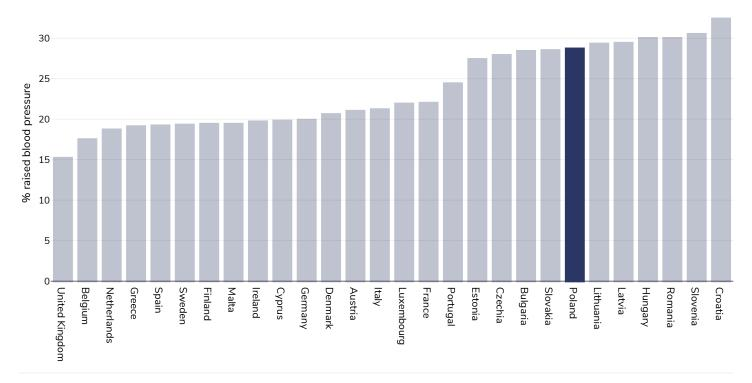
https://gco.iarc.fr/today, accessed 10.01.2285

Definitions:



Raised blood pressure

Adults, 2015



References:

Global Health Observatory data repository, World Health Organisation,

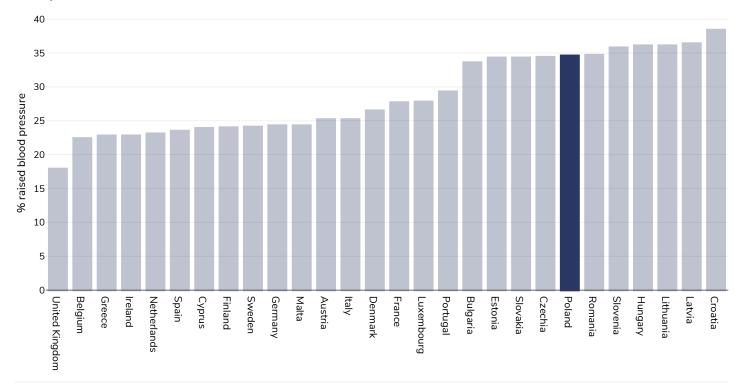
http://apps.who.int/gho/data/node.main.A875?lang=en

Definitions:

Age Standardised estimated % Raised blood pressure 2015 (SBP>=140 OR DBP>=90).



Men, 2015



References:

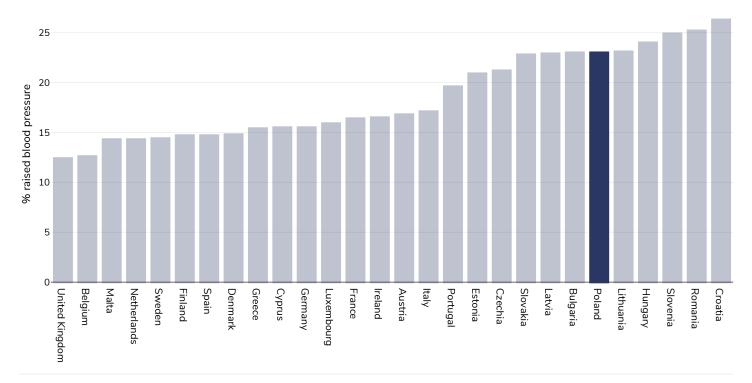
Global Health Observatory data repository, World Health Organisation,

http://apps.who.int/gho/data/node.main.A875?lang=en

Definitions:

Age Standardised estimated % Raised blood pressure 2015 (SBP>=140 OR DBP>=90).





References:

Global Health Observatory data repository, World Health Organisation,

http://apps.who.int/gho/data/node.main.A875?lang=en

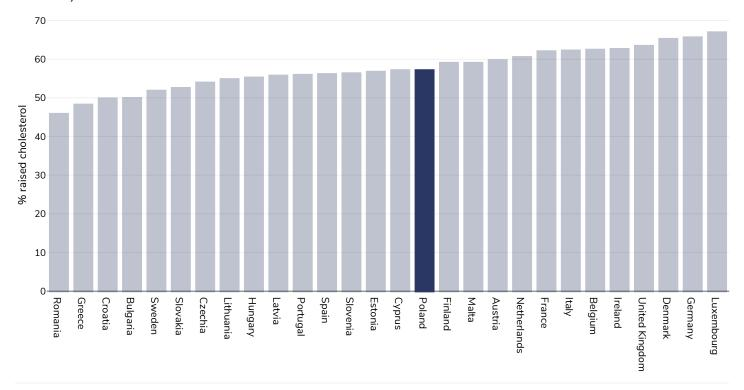
Definitions:

Age Standardised estimated % Raised blood pressure 2015 (SBP>=140 OR DBP>=90).



Raised cholesterol

Adults, 2008



References:

Global Health Observatory data repository, World Health Organisation,

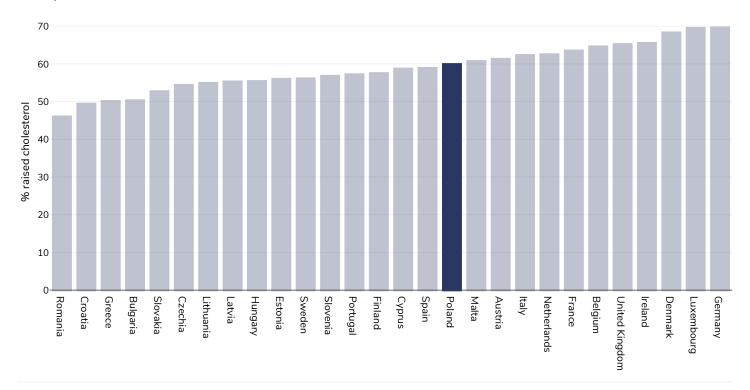
http://apps.who.int/gho/data/node.main.A885

Definitions:

% Raised total cholesterol (>= 5.0 mmol/L) (age-standardized estimate).



Men, 2008



References:

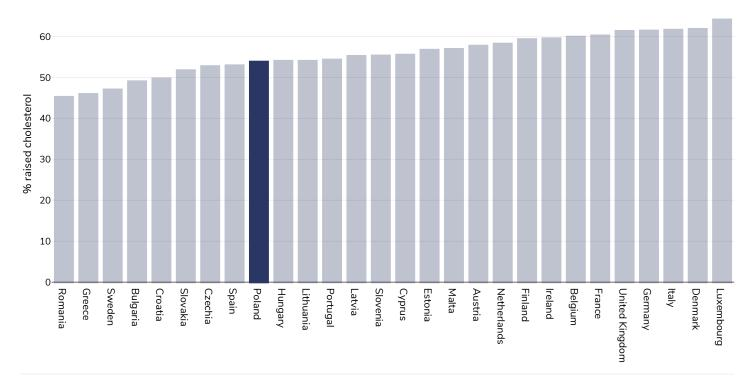
Global Health Observatory data repository, World Health Organisation,

http://apps.who.int/gho/data/node.main.A885

Definitions:

% Raised total cholesterol (>= 5.0 mmol/L) (age-standardized estimate).





References:

Global Health Observatory data repository, World Health Organisation,

http://apps.who.int/gho/data/node.main.A885

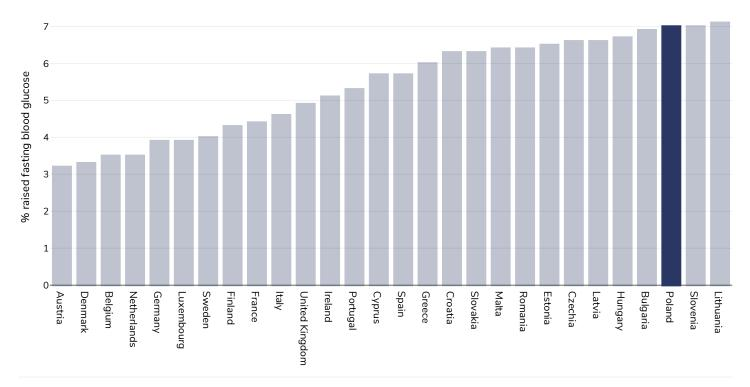
Definitions:

% Raised total cholesterol (>= 5.0 mmol/L) (age-standardized estimate).



Raised fasting blood glucose

Men, 2014



References:

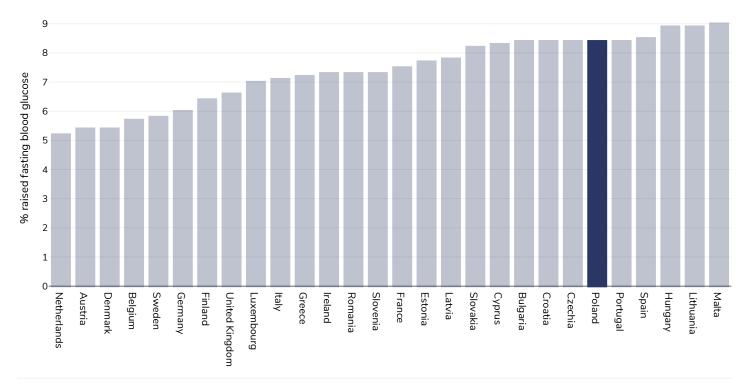
Global Health Observatory data repository, World Health Organisation,

http://apps.who.int/gho/data/node.main.A869?lang=en

Definitions:

Age Standardised % raised fasting blood glucose (>= 7.0 mmol/L or on medication).





References:

Global Health Observatory data repository, World Health Organisation,

http://apps.who.int/gho/data/node.main.A869?lang=en

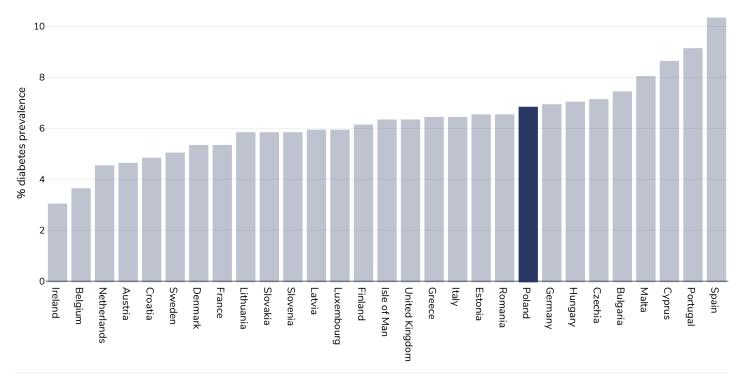
Definitions:

Age Standardised % raised fasting blood glucose (>= 7.0 mmol/L or on medication).



Diabetes prevalence

Adults, 2021



Age: 20-79

Area covered: National

References:

Reproduced with kind permission International Diabetes Federation. IDF Diabetes Atlas, 10th edn. Brussels,

Belgium:International Diabetes Federation, 2021. http://www.diabetesatlas.org

Definitions:

Age-adjusted comparative prevalence of diabetes, %



Contextual factors

Disclaimer: These contextual factors should be interpreted with care. Results are updated as regularly as possible and use very specific criteria. The criteria used and full definitions are available for download at the bottom of this page.



Labelling

Is there mandatory nutrition labelling?	
Front-of-package labelling?	×
Back-of-pack nutrition declaration?	✓
Color coding?	×
Warning label?	×





Regulation and marketing

Are there fiscal policies on unhealthy products?	~
Tax on unhealthy foods?	X
Tax on unhealthy drinks?	~
Are there fiscal policies on healthy products?	X
Subsidy on fruits?	X
Subsidy on vegetables?	×
Subsidy on other healthy products?	×
Mandatory limit or ban of trans fat (all settings)?	~
Mandatory limit of trans fats in place (all settings)?	~
Ban on trans-fats or phos in place (all settings)?	×
Are there any mandatory policies/marketing restrictions on the promotion of unhealthy food/drinks to children?	×
Mandatory restriction on broadcast media?	X
Mandatory restriction on non-broadcast media?	×
Voluntary policies/marketing restrictions on the promotion of unhealthy food/drinks to children?	~
Are there mandatory standards for food in schools?	~
Are there any mandatory nutrient limits in any manufactured food products?	X
Nutrition standards for public sector procurement?	X





Political will and support

National obesity strategy or nutrition and physical activity national strategy?	~
National obesity strategy?	×
National childhood obesity strategy?	×
Comprehensive nutrition strategy?	~
Comprehensive physical activity strategy?	~
Evidence-based dietary guidelines and/or RDAs?	~
National target(s) on reducing obesity?	×
Guidelines/policy on obesity treatment?	X
Promotion of breastfeeding?	~
Monitoring and surveillance	
Monitoring of the prevalence and incidence for the main obesity-related NCDs and risk factors?	~
Within 5 years?	~
Governance and resource	
Multi-sectoral national co-ordination mechanism for obesity or nutrition (including obesity)?	X

Present V Present (voluntary) V Incoming X Absent ? Unknown

Last updated June 23, 2023

PDF created on May 1, 2024