


Peru



Country report card - under-5s

This report card contains the latest data available on the Global Obesity Observatory on overweight and obesity for children under 5. Where available, data on common and relevant obesity drivers and comorbidities are also presented.



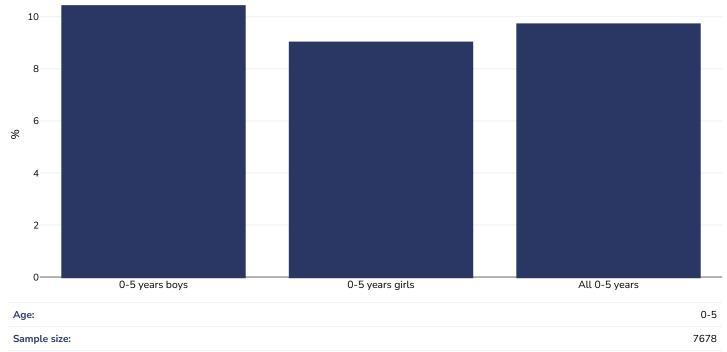
Contents	Page
Obesity prevalence	3
Overweight/obesity by education	4
Overweight/obesity by region	5
Overweight/obesity by socio-economic group	6
Double burden of underweight & overweight	7
% Infants exclusively breastfed 0-5 months	8



Obesity prevalence

0-5 years, 2021

Overweight or obesity



References:

DHS-Style: Encuesta Demográfica y de Salud Familiar-ENDES 2021 Nacional y Departamental

Notes:

UNICEF/WHO/World Bank Joint Child Malnutrition Estimates Expanded Database: Overweight (Survey Estimates), May 2023, New York.

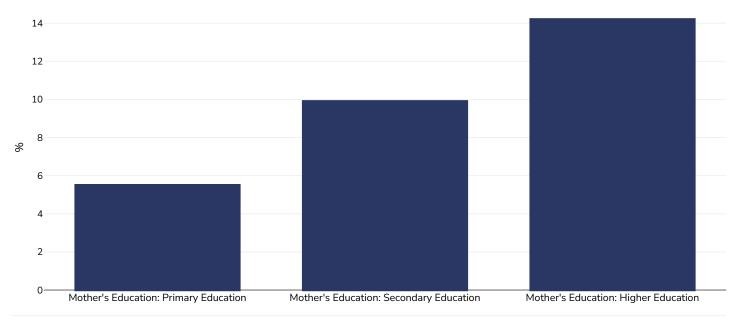
For more information about the methodology, please consult https://data.unicef.org/resources/jme-2023-country-consultations/
Percentage of children under 5 years of age falling above 2 standard deviations (moderate and severe) from the median weight-forheight of the reference population.



Overweight/obesity by education

0-5 years, 2020-2021

Overweight or obesity



Sample size: 6203

References:

DHS-Style: Encuesta Demográfica y de Salud Familiar-ENDES 2020 Nacional y Departamental

Notes:

UNICEF/WHO/World Bank Joint Child Malnutrition Estimates Expanded Database: Overweight (Survey Estimates), May 2023, New York.

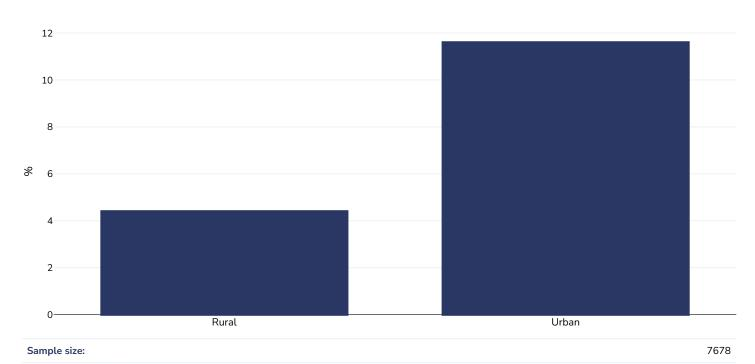
For more information about the methodology, please consult https://data.unicef.org/resources/jme-2023-country-consultations/
Percentage of children under 5 years of age falling above 2 standard deviations (moderate and severe) from the median weight-forheight of the reference population.



Overweight/obesity by region

0-5 years, 2021





References:

DHS-Style: Encuesta Demográfica y de Salud Familiar-ENDES 2021 Nacional y Departamental

Notes:

UNICEF/WHO/World Bank Joint Child Malnutrition Estimates Expanded Database: Overweight (Survey Estimates), May 2023, New York.

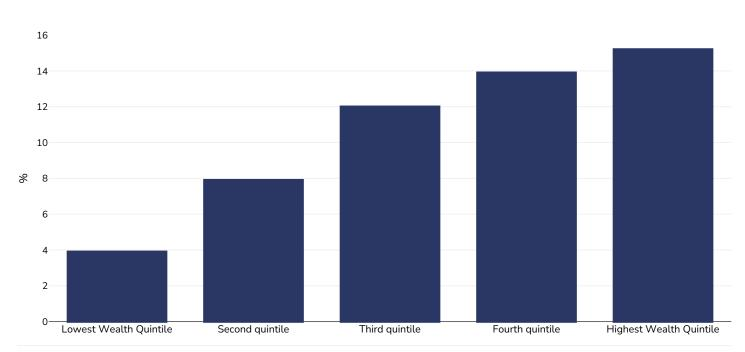
For more information about the methodology, please consult https://data.unicef.org/resources/jme-2023-country-consultations/
Percentage of children under 5 years of age falling above 2 standard deviations (moderate and severe) from the median weight-forheight of the reference population.



Overweight/obesity by socio-economic group

0-5 years, 2021





Sample size: 7678

References:

DHS-Style: Encuesta Demográfica y de Salud Familiar-ENDES 2021 Nacional y Departamental

Notes:

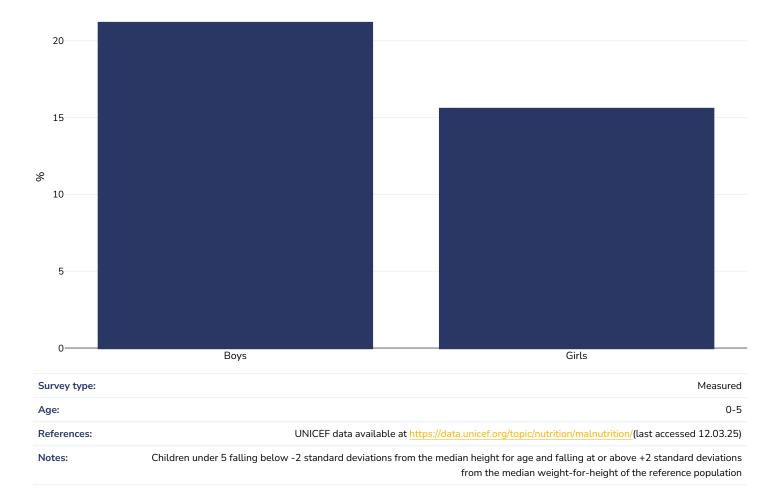
UNICEF/WHO/World Bank Joint Child Malnutrition Estimates Expanded Database: Overweight (Survey Estimates), May 2023, New York.

For more information about the methodology, please consult https://data.unicef.org/resources/jme-2023-country-consultations/
Percentage of children under 5 years of age falling above 2 standard deviations (moderate and severe) from the median weight-forheight of the reference population.



Double burden of underweight & overweight


0-5 years, 2021-2021





% Infants exclusively breastfed 0-5 months

0-5 years, 1998-2023



References:

Peru Encuesta Demográfica y de Salud Familiar-ENDES 2023 Nacional y Departamental

Notes:

Full details are available. Original citation: United Nations Children's Fund, Division of Data, Analysis, Planning and Monitoring (2024).

Global UNICEF Global Databases: Infant and Young Child Feeding: Exclusive breastfeeding, New York, December 2024.

PDF created on June 17, 2025