

Palestine



Country report card - under-5s

This report card contains the latest data available on the Global Obesity Observatory on overweight and obesity for children under 5. Where available, data on common and relevant obesity drivers and comorbidities are also presented.

View the latest version of this report on the Global Obesity Observatory at https://data.worldobesity.org/country/palestine-164/.



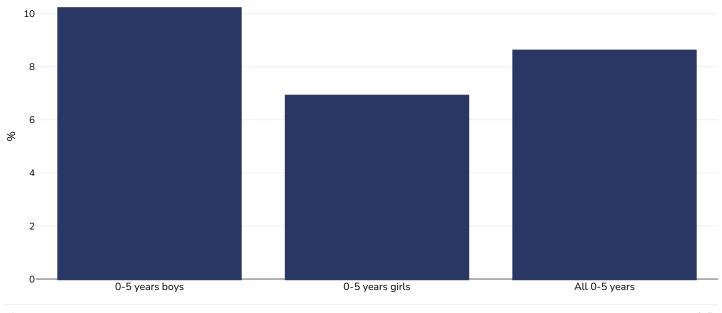
Contents	Page
Obesity prevalence	3
Overweight/obesity by education	4
Overweight/obesity by region	5
Overweight/obesity by socio-economic group	6
Double burden of underweight & overweight	7
% Infants exclusively breastfed 0-5 months	8



Obesity prevalence

0-5 years, 2019-2020

Overweight or obesity



Age: 0-5

Sample size: 5714

References: MICS: Palestinian Multiple Indicator Cluster Survey 2019-2020, Survey Findings Report, Ramallah, Palestine.

Notes: UNICEF/WHO/World Bank Joint Child Malnutrition Estimates Expanded Database: Overweight (Survey Estimates), May 2023, New York.

For more information about the methodology, please consult https://data.unicef.org/resources/jme-2023-country-consultations/

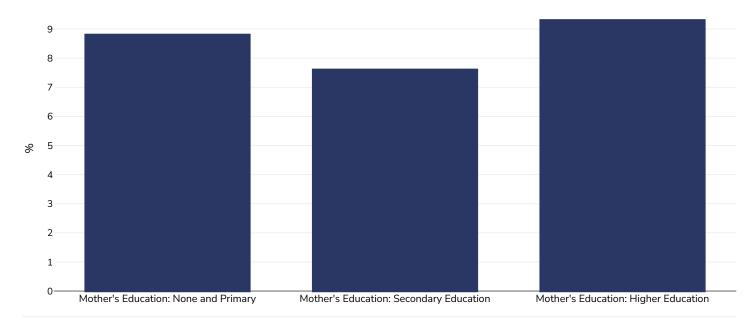
Percentage of children under 5 years of age falling above 2 standard deviations (moderate and severe) from the median weight-for-height of the reference population.



Overweight/obesity by education

0-5 years, 2019-2020

Overweight or obesity



Sample size: 5714

References:

 $\hbox{MICS: Palestinian Multiple Indicator Cluster Survey 2019-2020, Survey Findings Report, Ramallah, Palestine.}$

Notes:

UNICEF/WHO/World Bank Joint Child Malnutrition Estimates Expanded Database: Overweight (Survey Estimates), May 2023, New York.

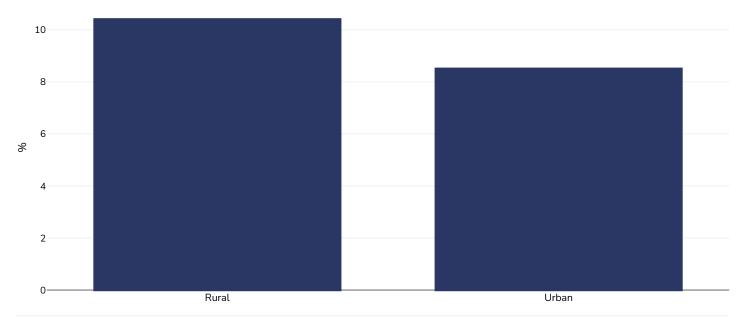
For more information about the methodology, please consult https://data.unicef.org/resources/jme-2023-country-consultations/
Percentage of children under 5 years of age falling above 2 standard deviations (moderate and severe) from the median weight-forheight of the reference population.



Overweight/obesity by region

0-5 years, 2019-2020

Overweight or obesity



Sample size: 5714

References:

 $\hbox{MICS: Palestinian Multiple Indicator Cluster Survey 2019-2020, Survey Findings Report, Ramallah, Palestine.}$

Notes:

UNICEF/WHO/World Bank Joint Child Malnutrition Estimates Expanded Database: Overweight (Survey Estimates), May 2023, New York.

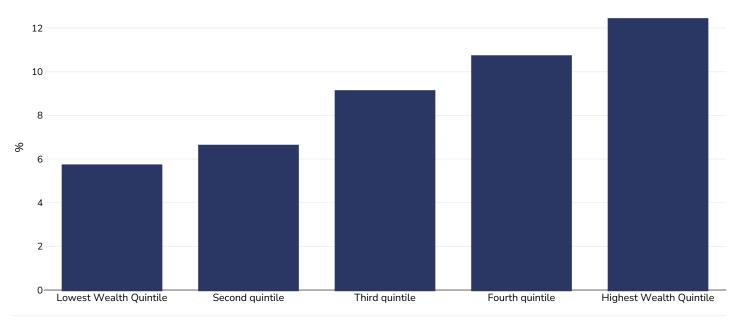
For more information about the methodology, please consult https://data.unicef.org/resources/jme-2023-country-consultations/
Percentage of children under 5 years of age falling above 2 standard deviations (moderate and severe) from the median weight-forheight of the reference population.



Overweight/obesity by socio-economic group

0-5 years, 2019-2020

Overweight or obesity



Sample size: 5714

References:

 $\hbox{MICS: Palestinian Multiple Indicator Cluster Survey 2019-2020, Survey Findings Report, Ramallah, Palestine.}$

Notes:

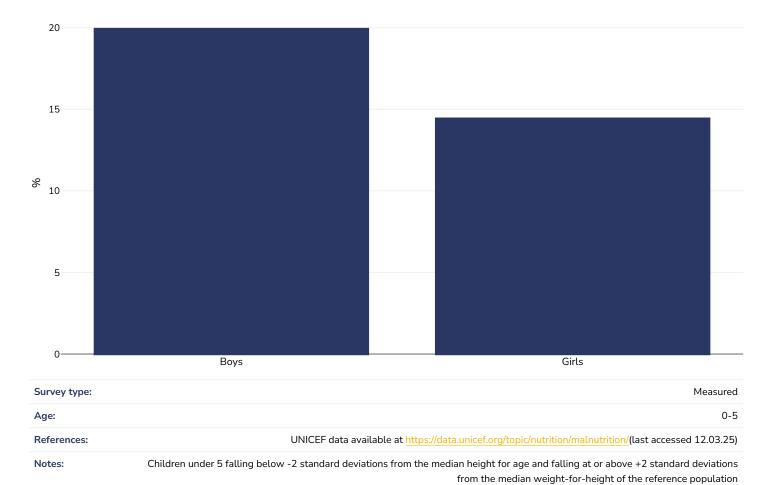
UNICEF/WHO/World Bank Joint Child Malnutrition Estimates Expanded Database: Overweight (Survey Estimates), May 2023, New York.

For more information about the methodology, please consult https://data.unicef.org/resources/jme-2023-country-consultations/
Percentage of children under 5 years of age falling above 2 standard deviations (moderate and severe) from the median weight-forheight of the reference population.



Double burden of underweight & overweight

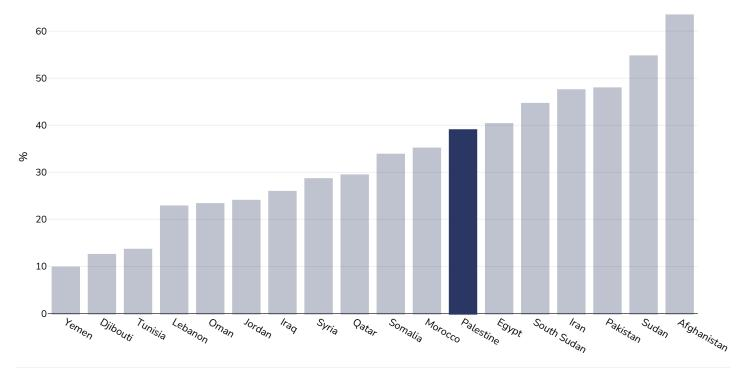
0-5 years, 2019-2020





% Infants exclusively breastfed 0-5 months

0-5 years, 2010-2023



References:

Palestinian Multiple Indicator Cluster Survey 2019-2020, Survey Findings Report, Ramallah, Palestine.

Notes:

Full details are available. Original citation United Nations Children's Fund, Division of Data, Analysis, Planning and Monitoring (2023).

Global UNICEF Global Databases: Infant and Young Child Feeding: Exclusive breastfeeding, New York, October 2023.

PDF created on June 17, 2025