

Report card Pakistan

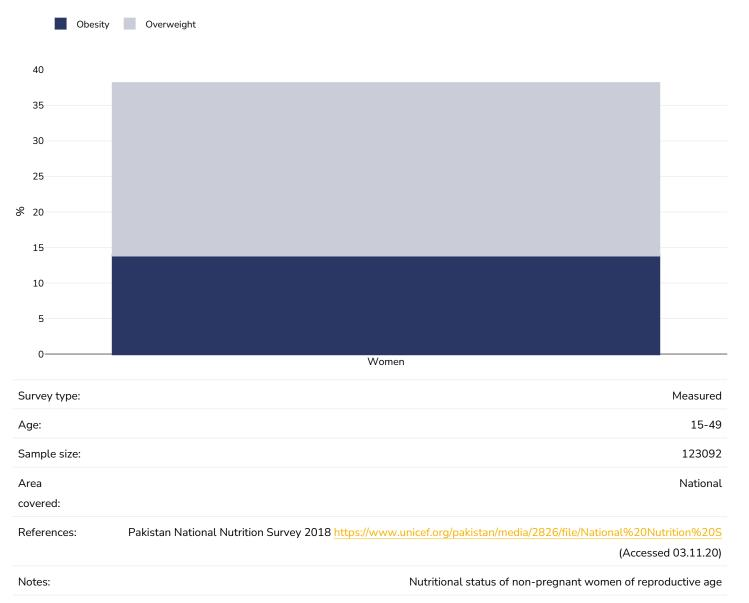


Contents	Page
Obesity prevalence	2
Trend: % Adults living with overweight or obesity in Pakistan 2012-2018	5
Trend: Trend Adult Obesity 2012 2018	6
Overweight/obesity by education	7
Overweight/obesity by age	10
Overweight/obesity by region	12
Overweight/obesity by socio-economic group	15
Insufficient physical activity	19
Average daily frequency of carbonated soft drink consumption	25
Estimated per capita fruit intake	26
Prevalence of less than daily fruit consumption	27
Prevalence of less than daily vegetable consumption	28
Average weekly frequency of fast food consumption	29
Estimated per-capita processed meat intake	30
Estimated per capita whole grains intake	31
Mental health - depression disorders	32
Mental health - anxiety disorders	33
% Infants exclusively breastfed 0-5 months	34
Oesophageal cancer	35
Breast cancer	37
Colorectal cancer	38
Pancreatic cancer	40
Gallbladder cancer	43
Kidney cancer	45
Cancer of the uterus	47
Raised blood pressure	48
Raised cholesterol	51
Raised fasting blood glucose	54
Diabetes prevalence	56
Contextual factors	57



Obesity prevalence

Women, 2018

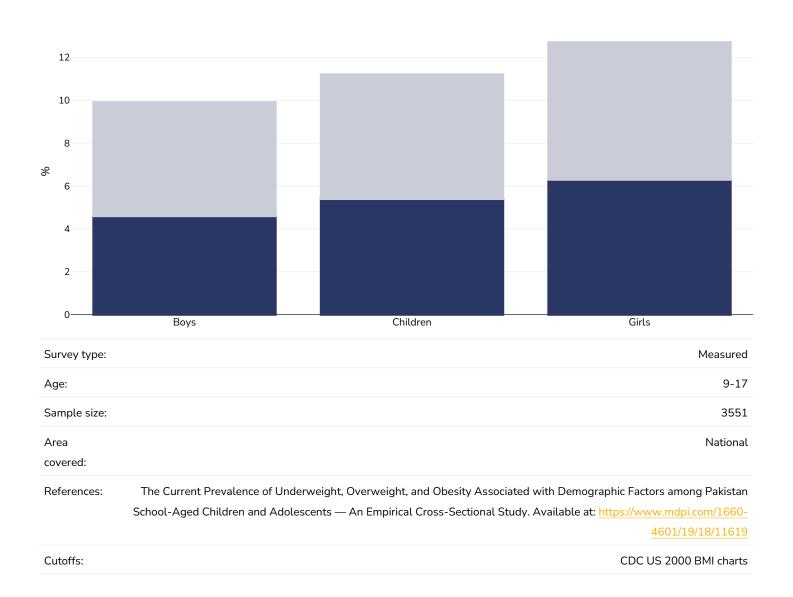


Unless otherwise noted, overweight refers to a BMI between 25kg and 29.9kg/m², obesity refers to a BMI greater than 30kg/m².



Children, 2021

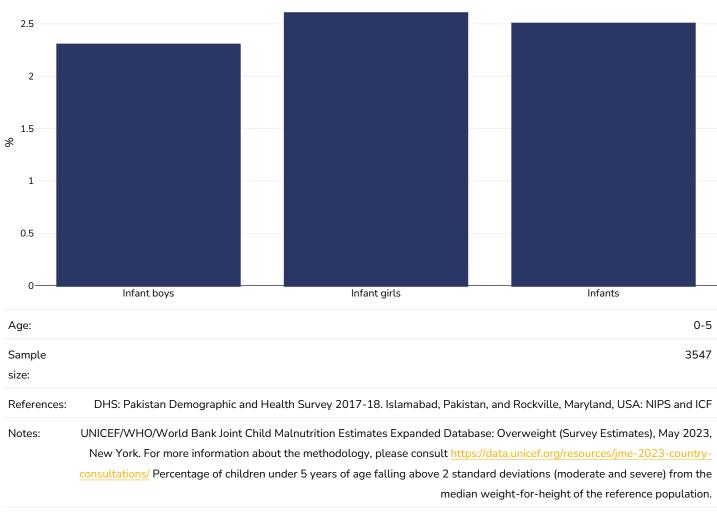
Obesity Overweight





Infants, 2017-2018

Overweight or obesity

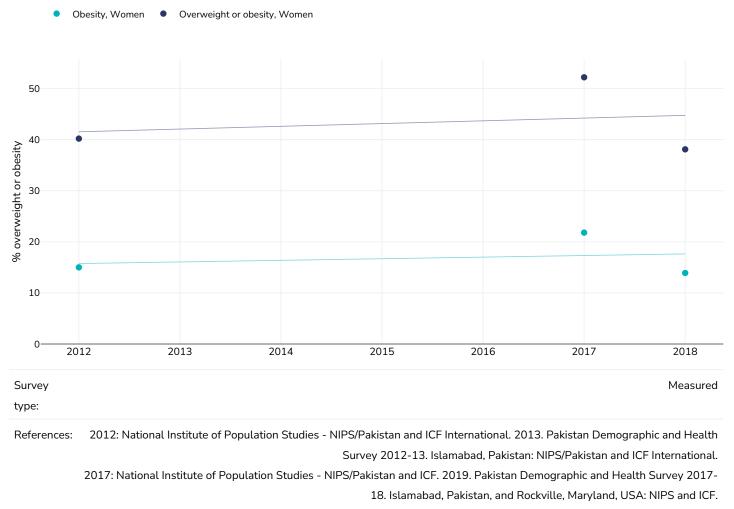


Definitions:

=>+2SD



% Adults living with overweight or obesity in Pakistan 2012-2018



https://www.dhsprogram.com/pubs/pdf/FR354/FR354.pdf

2018: Pakistan National Nutrition Survey 2018 https://www.unicef.org/pakistan/media/2826/file/National%20Nutrition%20S (Accessed 03.11.20)

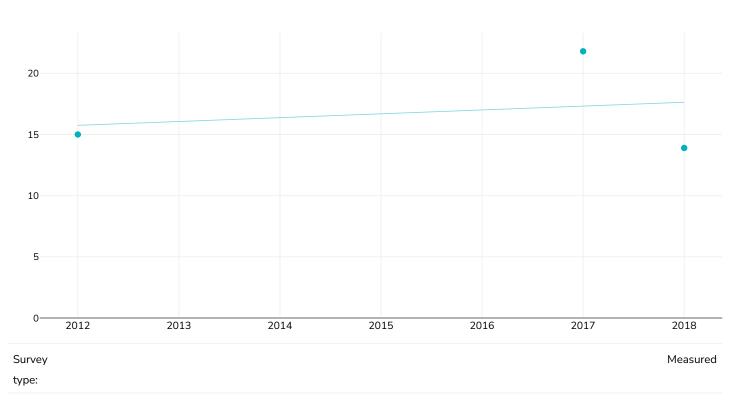
Unless otherwise noted, overweight refers to a BMI between 25kg and 29.9kg/m², obesity refers to a BMI greater than 30kg/m².

Different methodologies may have been used to collect this data and so data from different surveys may not be strictly comparable. Please check with original data sources for methodologies used.



Trend Adult Obesity 2012 2018





References: 2012: National Institute of Population Studies - NIPS/Pakistan and ICF International. 2013. Pakistan Demographic and Health Survey 2012-13. Islamabad, Pakistan: NIPS/Pakistan and ICF International.

2017: National Institute of Population Studies - NIPS/Pakistan and ICF. 2019. Pakistan Demographic and Health Survey 2017-

18. Islamabad, Pakistan, and Rockville, Maryland, USA: NIPS and ICF.

https://www.dhsprogram.com/pubs/pdf/FR354/FR354.pdf

2018: Pakistan National Nutrition Survey 2018 <u>https://www.unicef.org/pakistan/media/2826/file/National%20Nutrition%20S</u> (Accessed 03.11.20)

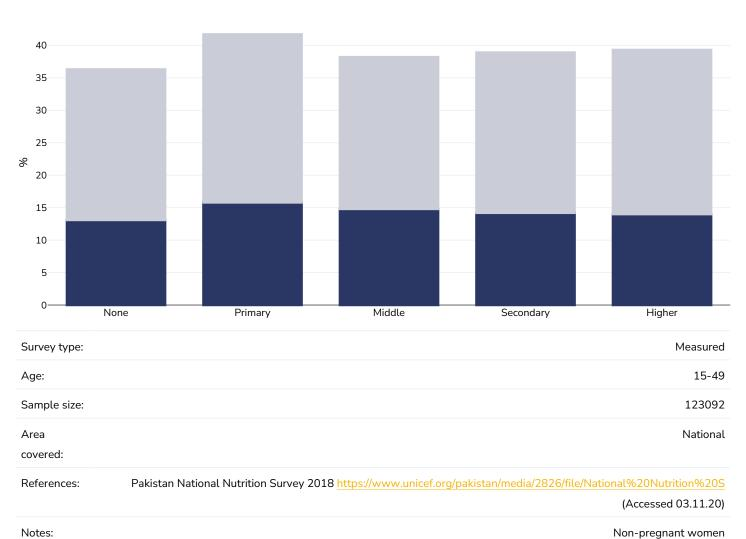
Different methodologies may have been used to collect this data and so data from different surveys may not be strictly comparable. Please check with original data sources for methodologies used.



Overweight/obesity by education

Women, 2018

Obesity Overweight



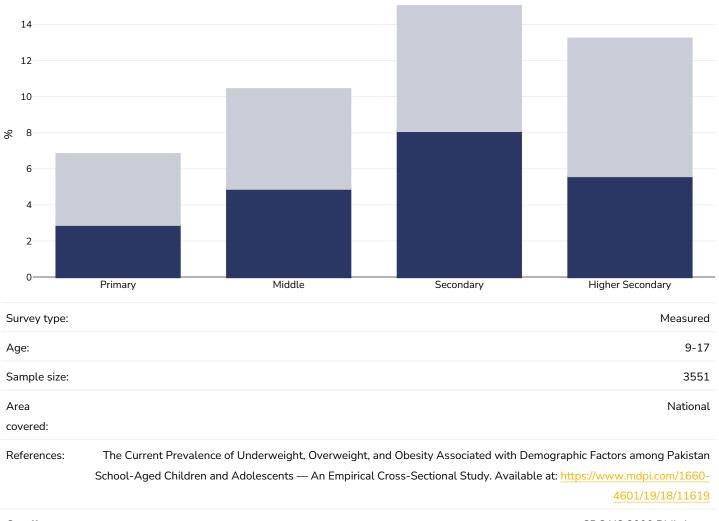
Notes:

Unless otherwise noted, overweight refers to a BMI between 25kg and 29.9kg/m², obesity refers to a BMI greater than 30kg/m².



Children, 2021

Obesity Overweight

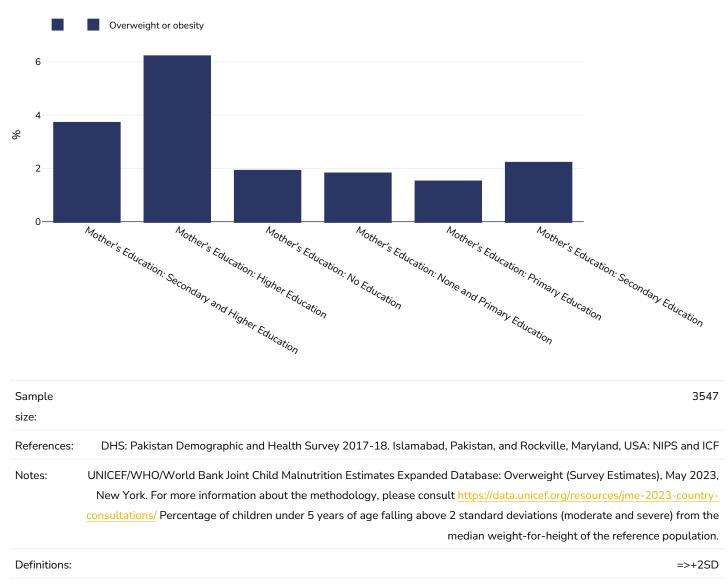


Cutoffs:

CDC US 2000 BMI charts



Infants, 2017-2018

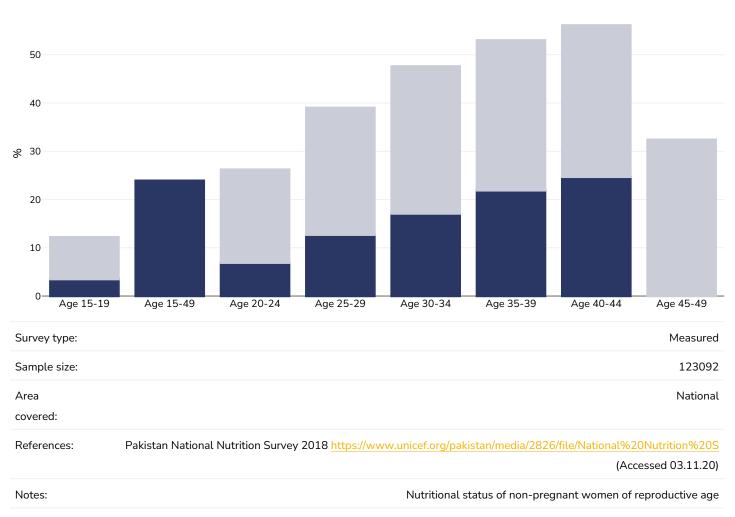




Overweight/obesity by age

Women, 2018

Obesity Overweight

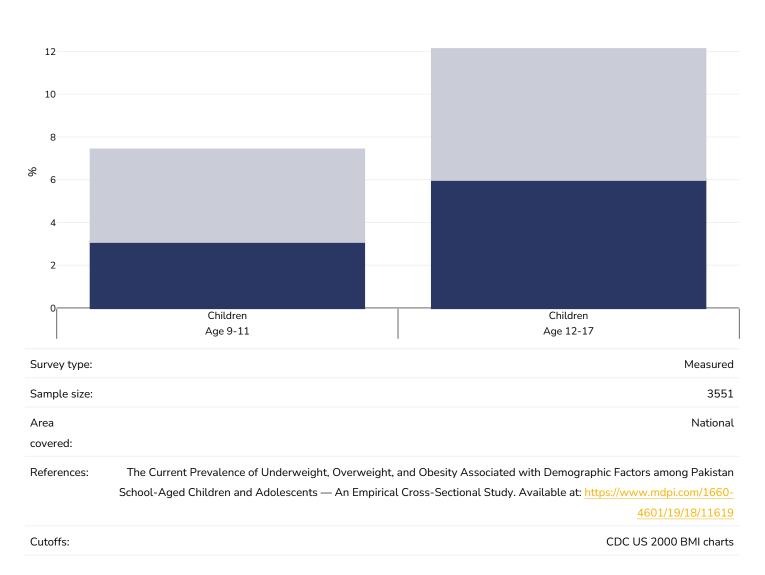


Unless otherwise noted, overweight refers to a BMI between 25kg and 29.9kg/m², obesity refers to a BMI greater than 30kg/m².



Children, 2021

Obesity Overweight

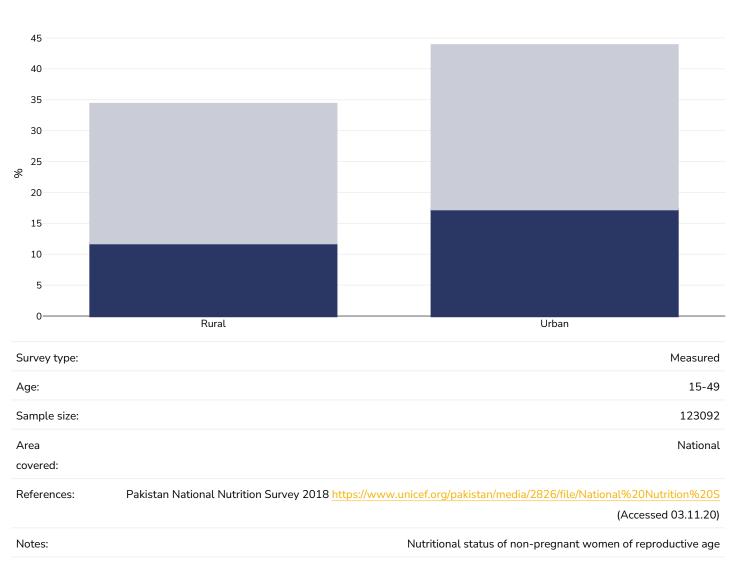




Overweight/obesity by region

Women, 2018

Obesity Overweight

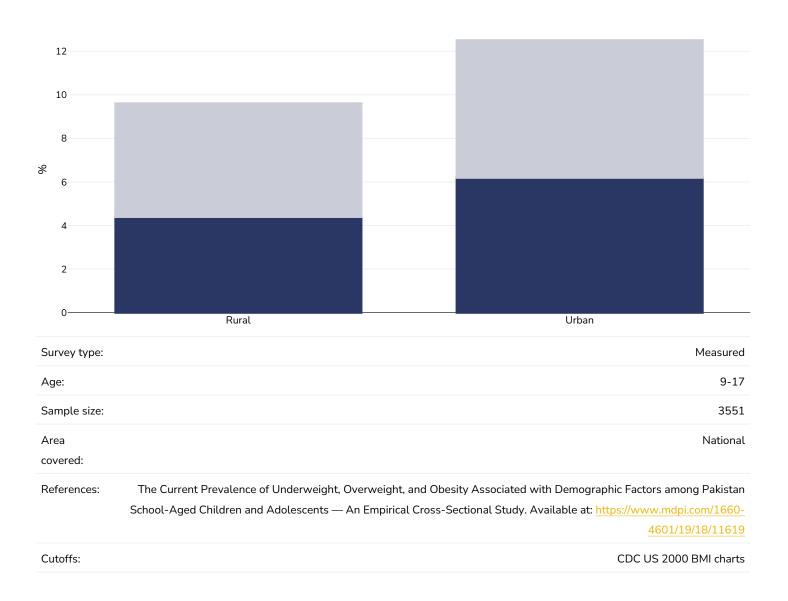


Unless otherwise noted, overweight refers to a BMI between 25kg and 29.9kg/m², obesity refers to a BMI greater than 30kg/m².



Children, 2021

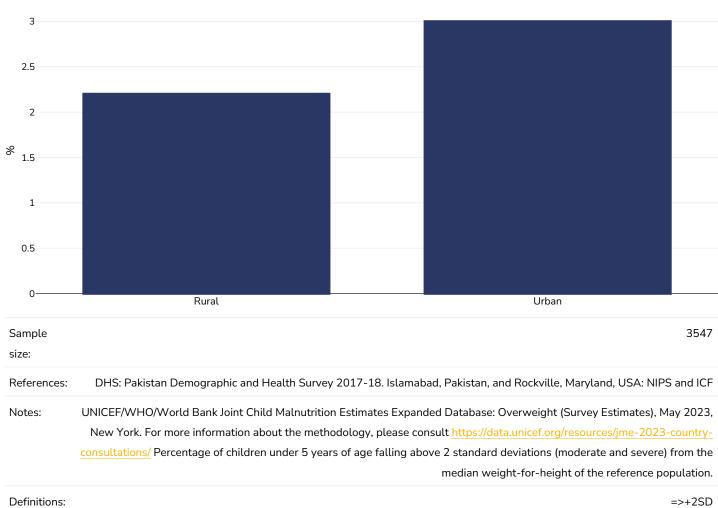
Obesity Overweight





Infants, 2017-2018

Overweight or obesity

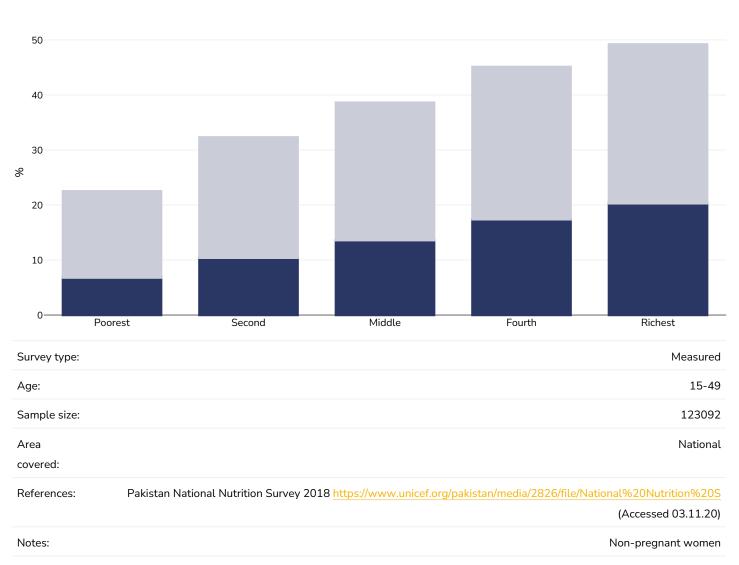




Overweight/obesity by socio-economic group

Women, 2018

Obesity Overweight

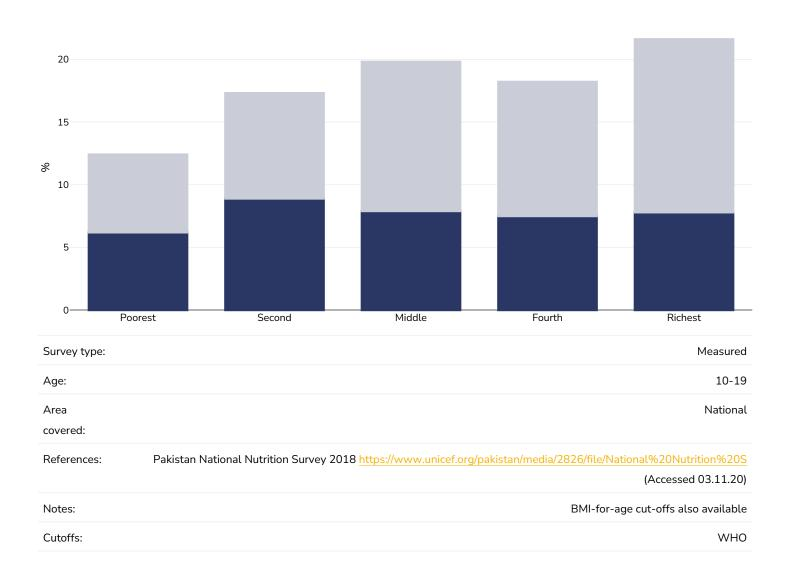


Unless otherwise noted, overweight refers to a BMI between 25kg and 29.9kg/m², obesity refers to a BMI greater than 30kg/m².



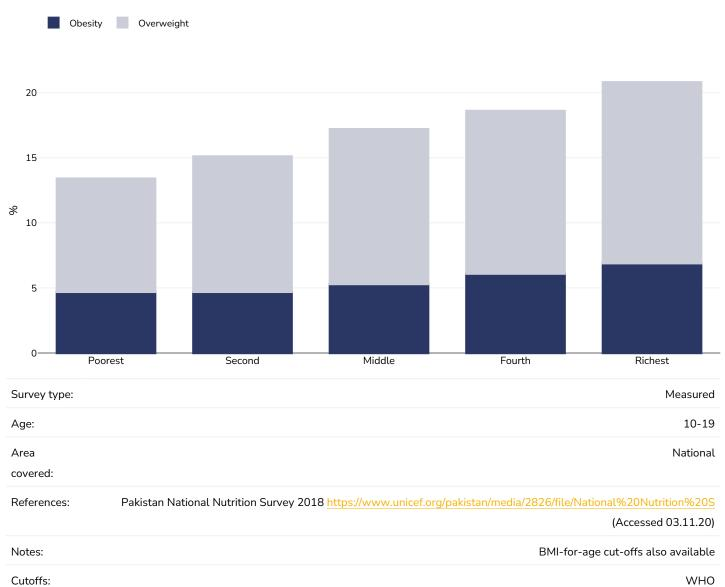
Boys, 2018

Obesity Overweight





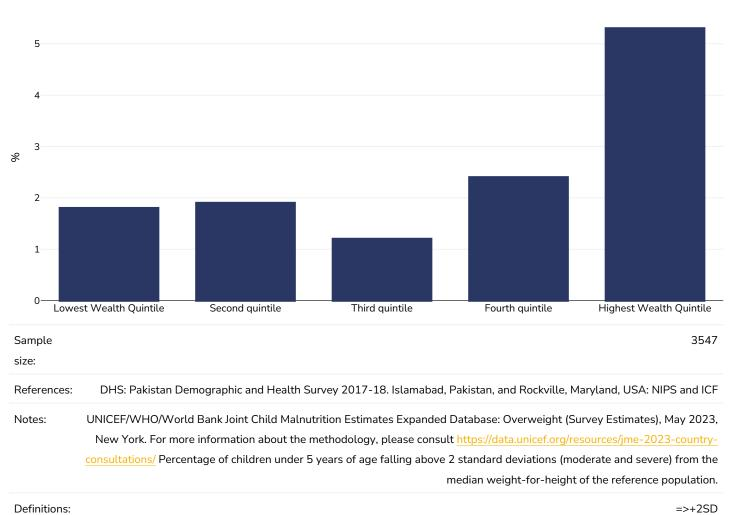
Girls, 2018





Infants, 2017-2018

Overweight or obesity

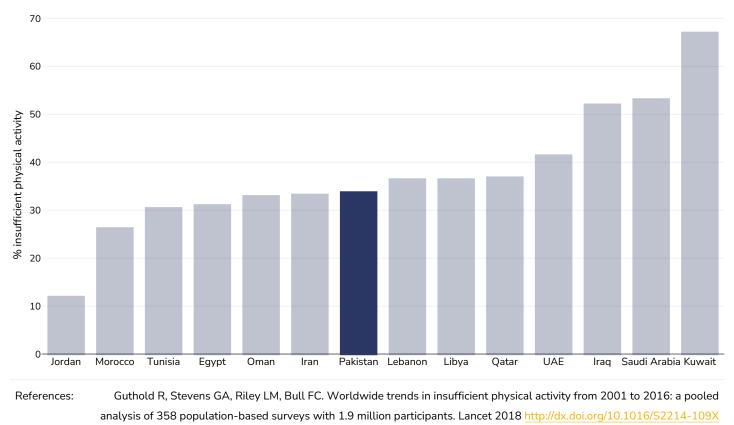


Definitions:			



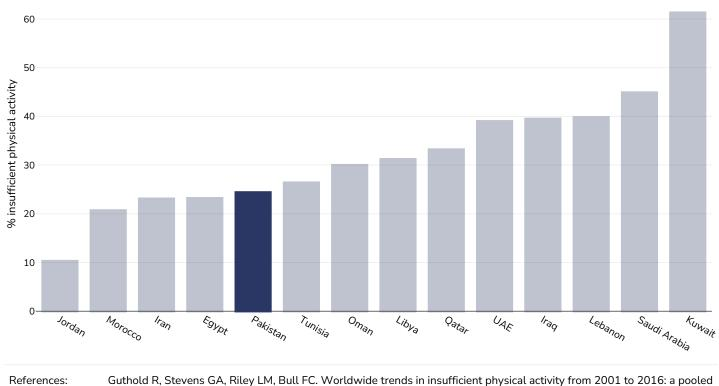
Insufficient physical activity

Adults, 2016



(18)30357-7

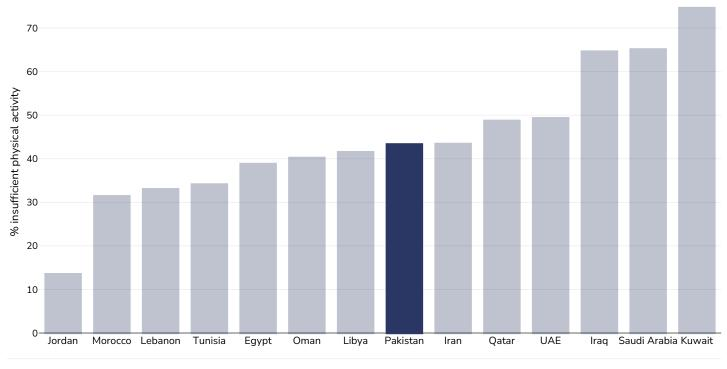
Men, 2016



Guthold R, Stevens GA, Riley LM, Bull FC. Worldwide trends in insufficient physical activity from 2001 to 2016: a pooled analysis of 358 population-based surveys with 1.9 million participants. Lancet 2018 <u>http://dx.doi.org/10.1016/S2214-109X</u> (18)30357-7



Women, 2016



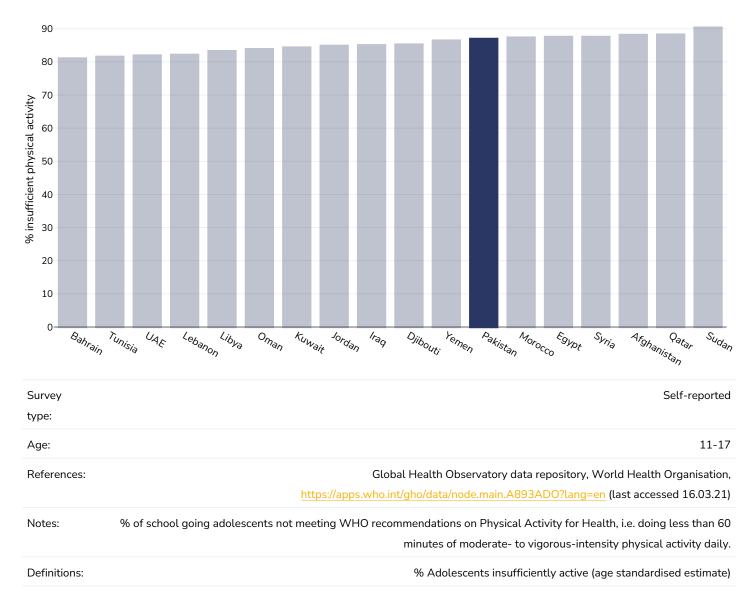
 References:
 Guthold R, Stevens GA, Riley LM, Bull FC. Worldwide trends in insufficient physical activity from 2001 to 2016: a pooled

 analysis of 358 population-based surveys with 1.9 million participants. Lancet 2018 http://dx.doi.org/10.1016/S2214-109X

 (18)30357-7

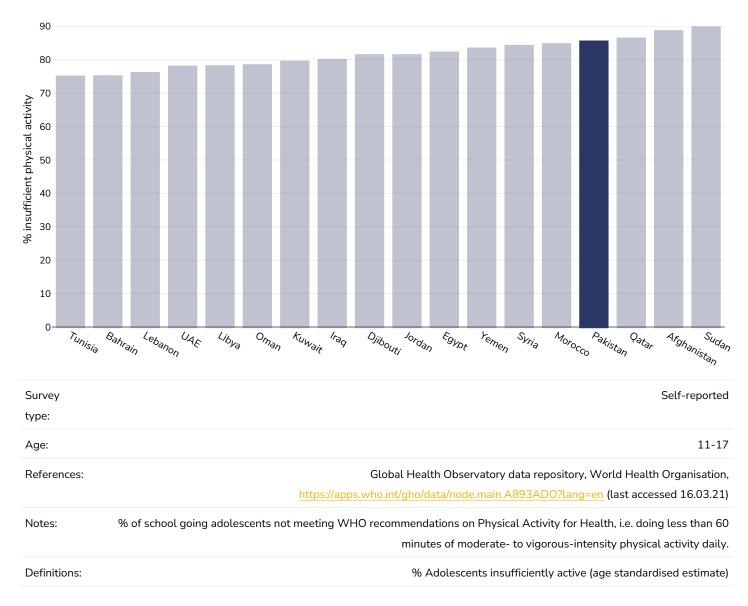


Children, 2016



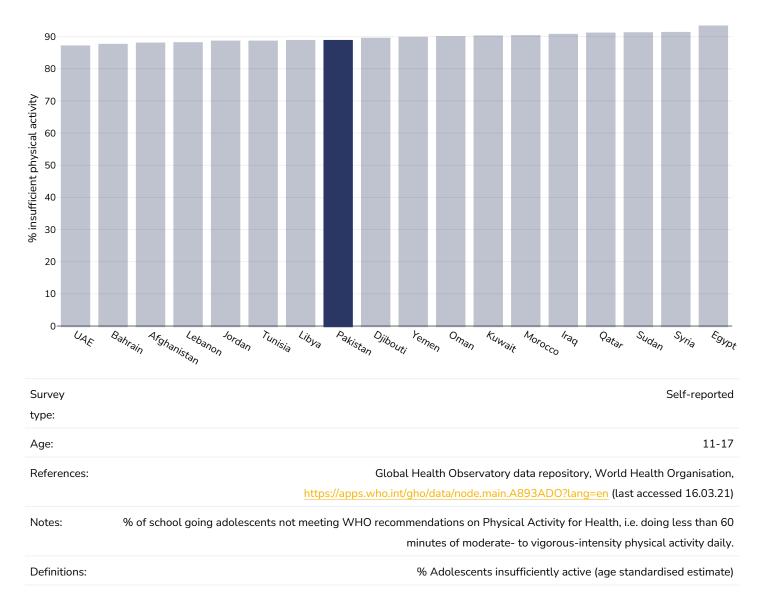


Boys, 2016





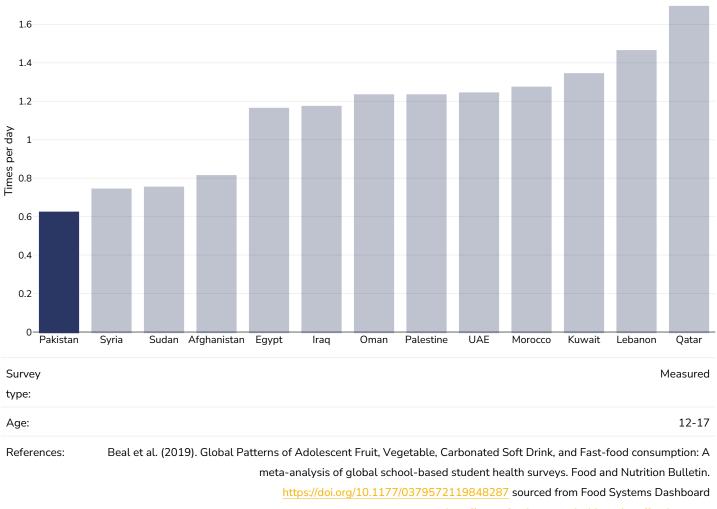
Girls, 2016





Average daily frequency of carbonated soft drink consumption

Children, 2009-2015

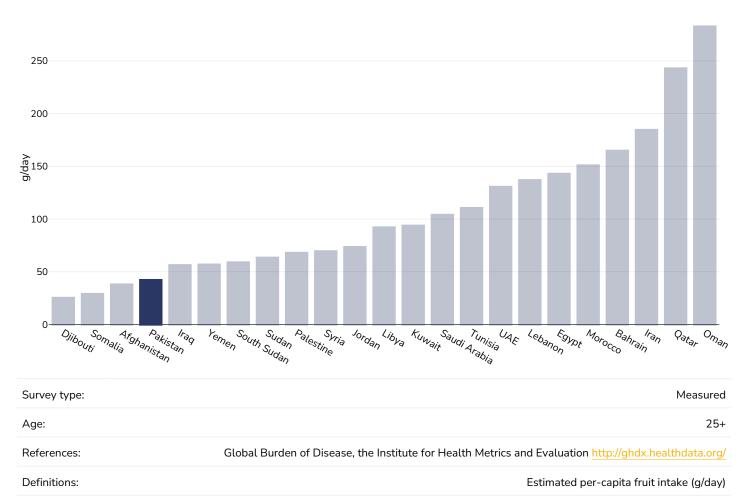


http://www.foodsystemsdashboard.org/food-system



Estimated per capita fruit intake

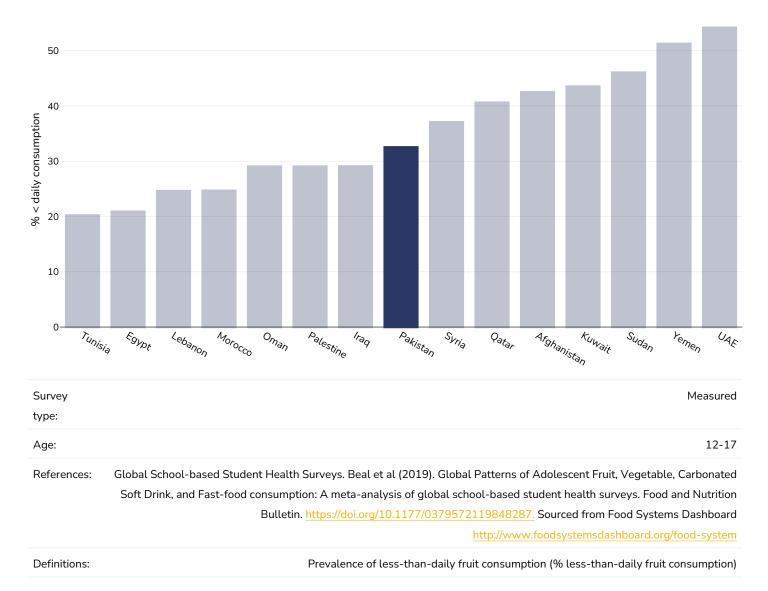






Prevalence of less than daily fruit consumption

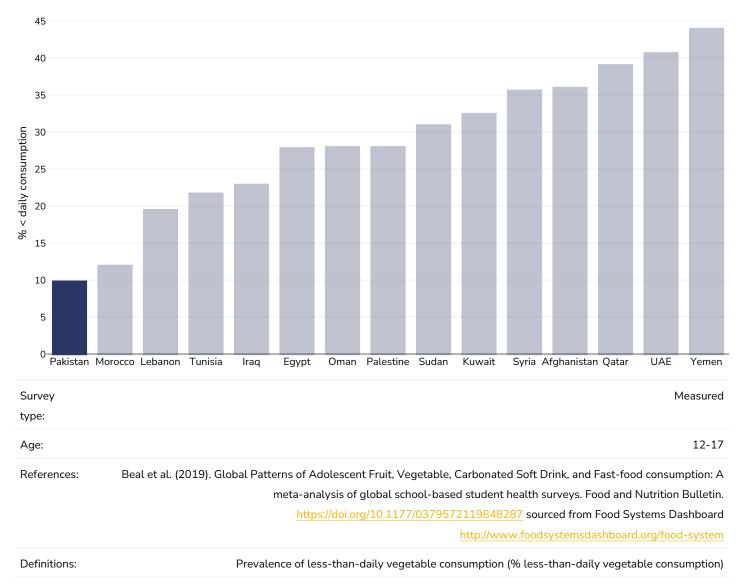
Children, 2008-2015





Prevalence of less than daily vegetable consumption

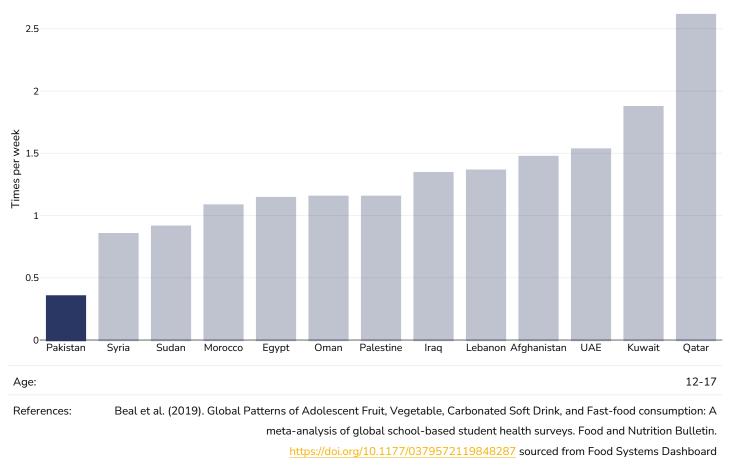
Children, 2008-2015





Average weekly frequency of fast food consumption

Children, 2009-2015



http://www.foodsystemsdashboard.org/food-system



Estimated per-capita processed meat intake

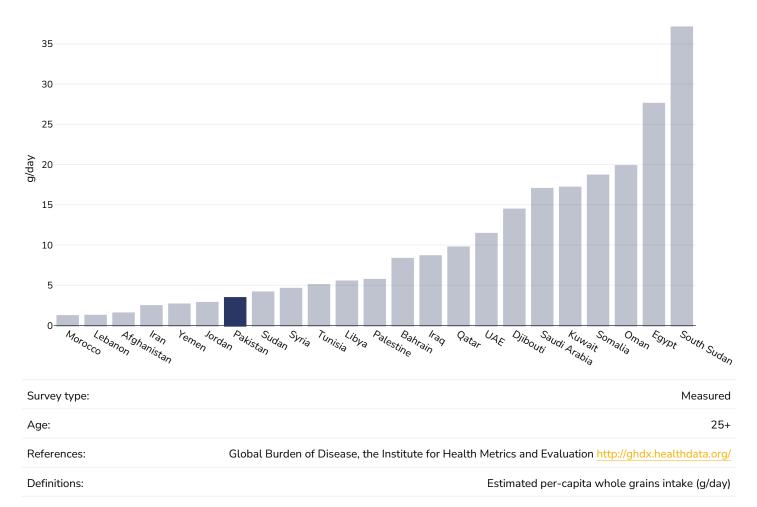
2.5 2 1.5 g/day 1 0.5 0 Lebanon Arghanistan Somalia Palestine Iraq Iran Egypt Yemen Tunisia Morocco Sudan Syria Jordan Libya South Saudi Arabia Pakistan Oman Bahrain UAE Kuwait Qatar Measured Survey type: Age: 25+ Global Burden of Disease, the Institute for Health Metrics and Evaluation http://ghdx.healthdata.org/ References: Definitions: Estimated per-capita processed meat intake (g per day)

Adults, 2017



Estimated per capita whole grains intake

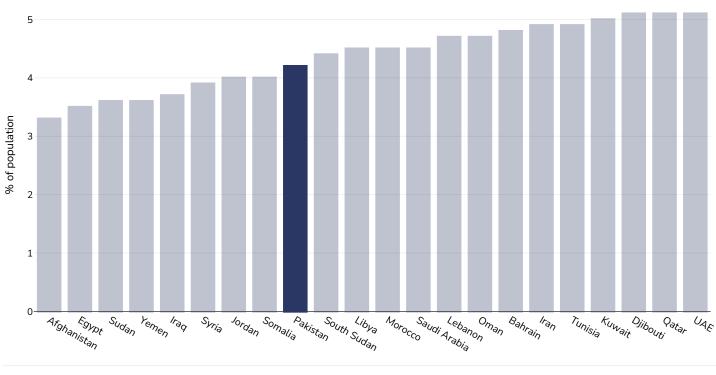
Adults, 2017





Mental health - depression disorders





References: Prevalence data from Global Burden of Disease study 2015 (<u>http://ghdx.healthdata.org</u>) published in: Depression and Other Common Mental Disorders: Global Health Estimates. Geneva:World Health Organization; 2017. Licence: CC BY-NC-SA 3.0 IGO.

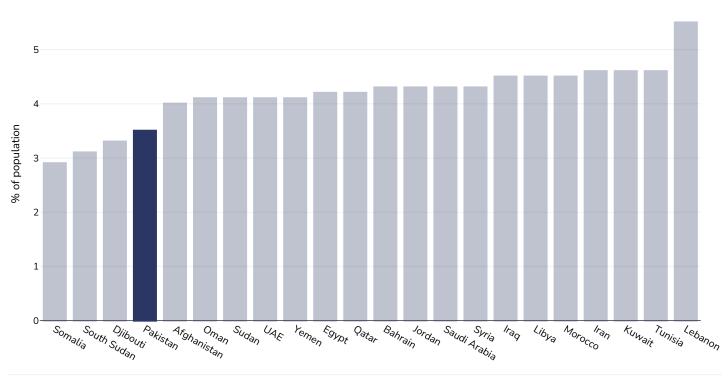
Definitions:

% of population with depression disorders



Mental health - anxiety disorders





References: Prevalence data from Global Burden of Disease study 2015 (<u>http://ghdx.healthdata.org</u>) published in: Depression and Other Common Mental Disorders: Global Health Estimates. Geneva:World Health Organization; 2017. Licence: CC BY-NC-SA 3.0 IGO.

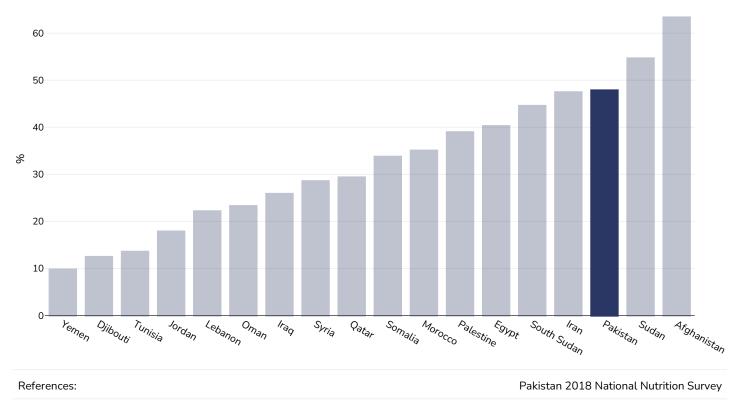
Definitions:

% of population with anxiety disorders



% Infants exclusively breastfed 0-5 months

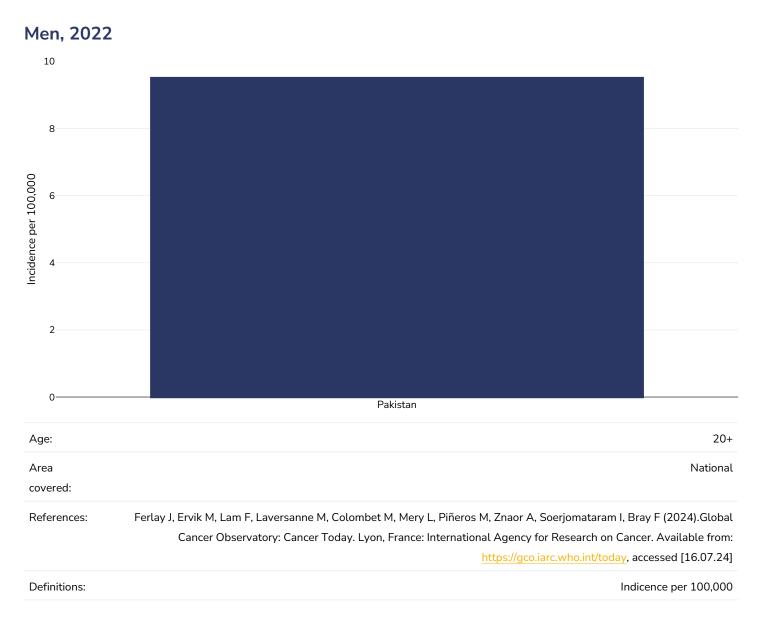
Infants, 2010-2023



Notes: Full details are available. Original citation United Nations Children's Fund, Division of Data, Analysis, Planning and Monitoring (2023). Global UNICEF Global Databases: Infant and Young Child Feeding: Exclusive breastfeeding, New York, October 2023.



Oesophageal cancer





Women, 2022

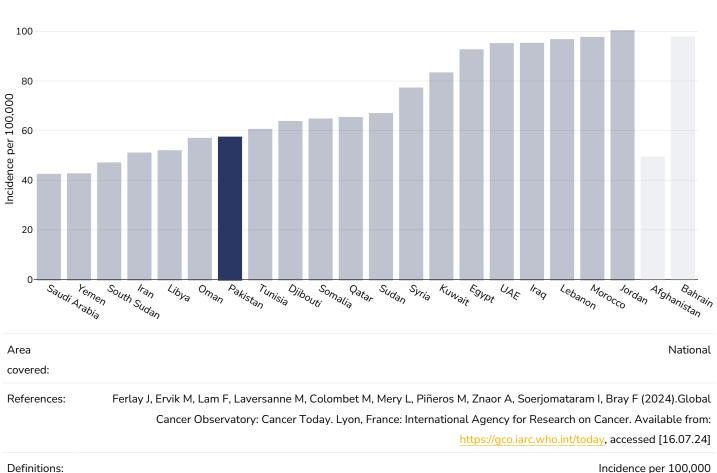
	9							
Incidence per 100,000								
	8							
	7							
	6							
	5							
	4							
	3							
	2							
	1							
	0	Pakistan						
Age	::		20+					
Are cove	a ered:	Να	ational					
Ref	erences:	Ferlay J, Ervik M, Lam F, Laversanne M, Colombet M, Mery L, Piñeros M, Znaor A, Soerjomataram I, Bray F (2024).Global						
		Cancer Observatory: Cancer Today. Lyon, France: International Agency for Research on Cancer. Available from <u>https://gco.iarc.who.int/today</u> , accessed [16.07.24						
Def	initions:	Indicence per 10)0,000					



Breast cancer

Women, 2022

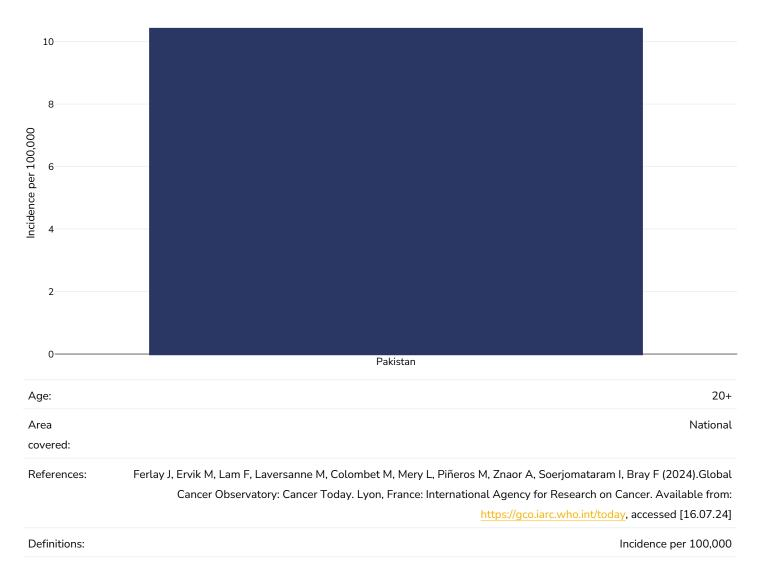
Age 20 Age 20+



Incidence per 100,000



Colorectal cancer

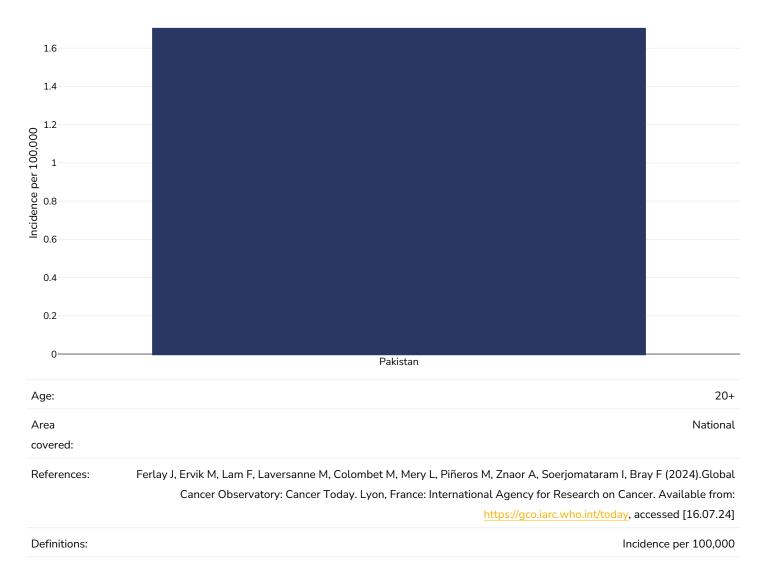





	7				
Incidence per 100,000	6				
	5				
dence pei	4				
Incid	2				
	1				
	0				
	0	Pakistan			
Age:			20+		
Area covered:		National			
References:		Ferlay J, Ervik M, Lam F, Laversanne M, Colombet M, Mery L, Piñeros M, Znaor A, Soerjomataram I, Bray F (2024).Global			
		Cancer Observatory: Cancer Today. Lyon, France: International Agency for Research on Cancer. Available from:			
		https://gco.iarc.who.int/today, ac	cessed [16.07.24]		
Definitions:		Incic	lence per 100,000		



Pancreatic cancer







covered:



 References:
 Ferlay J, Ervik M, Lam F, Laversanne M, Colombet M, Mery L, Piñeros M, Znaor A, Soerjomataram I, Bray F (2024).Global

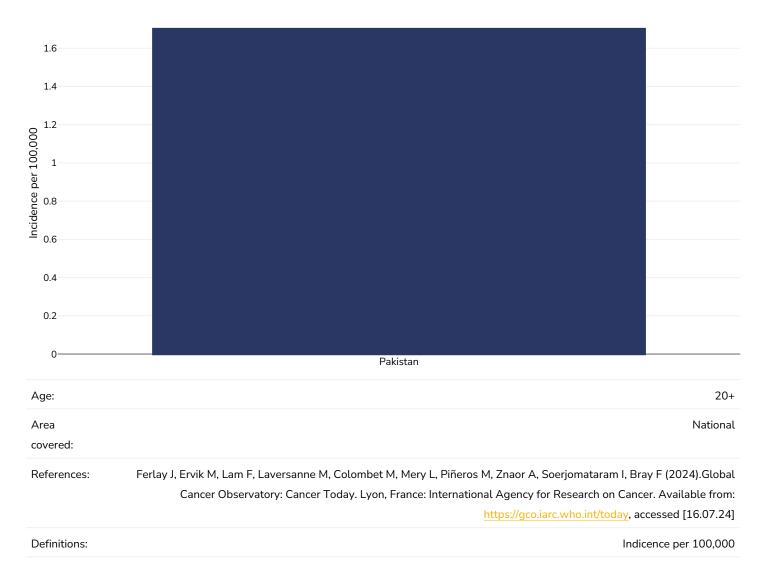
 Cancer Observatory: Cancer Today. Lyon, France: International Agency for Research on Cancer. Available from:

 https://gco.iarc.who.int/today, accessed [16.07.24]

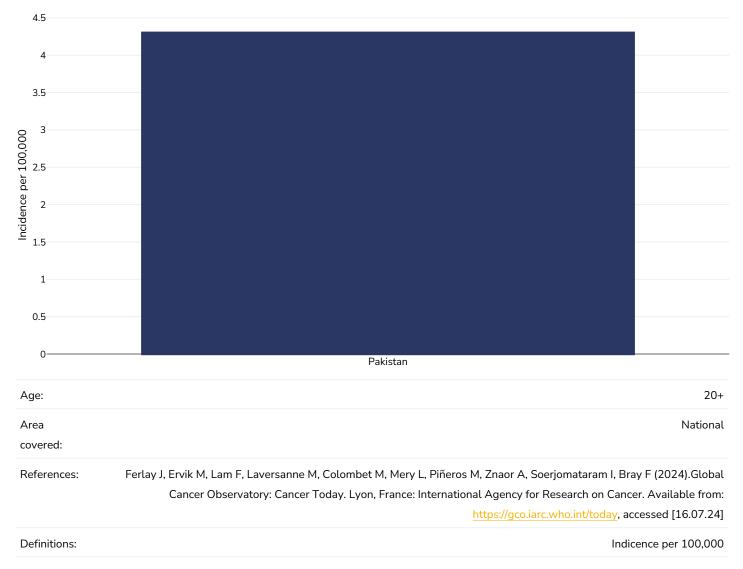
 Definitions:
 Incidence per 100,000



Gallbladder cancer









Kidney cancer









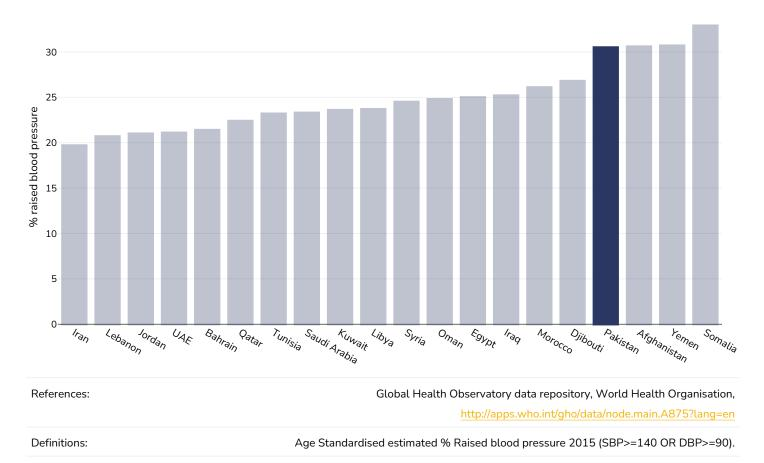
Cancer of the uterus

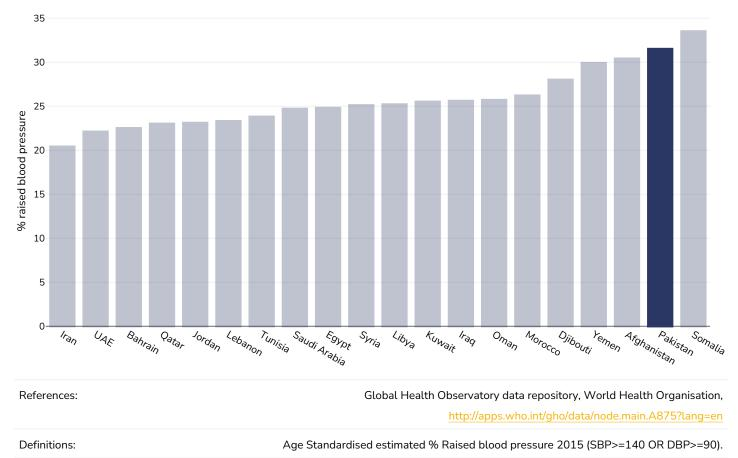




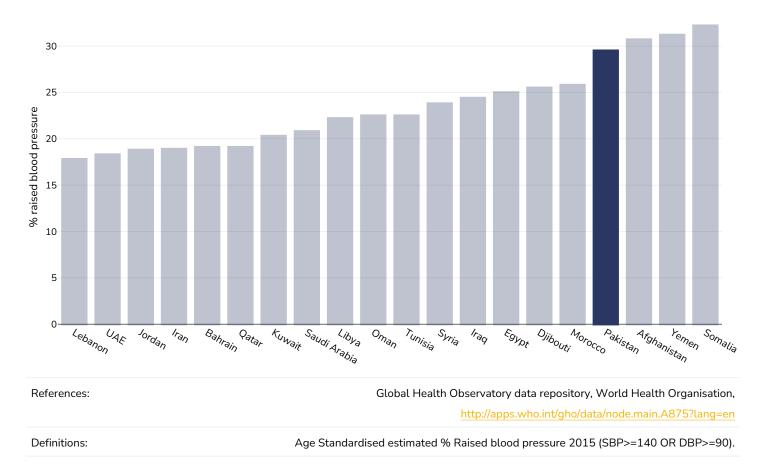
Raised blood pressure

Adults, 2015





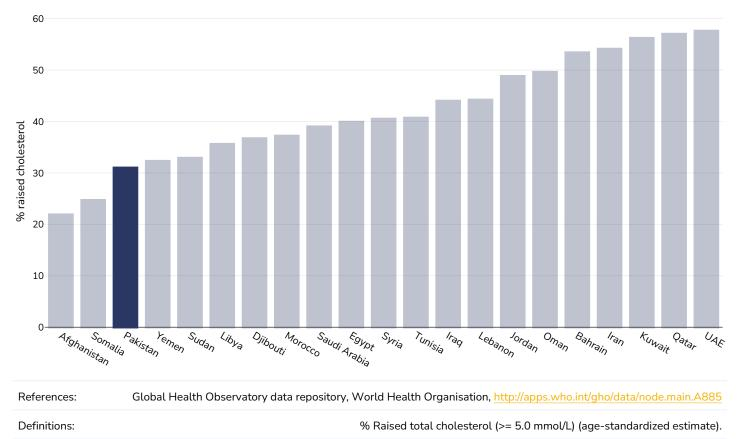




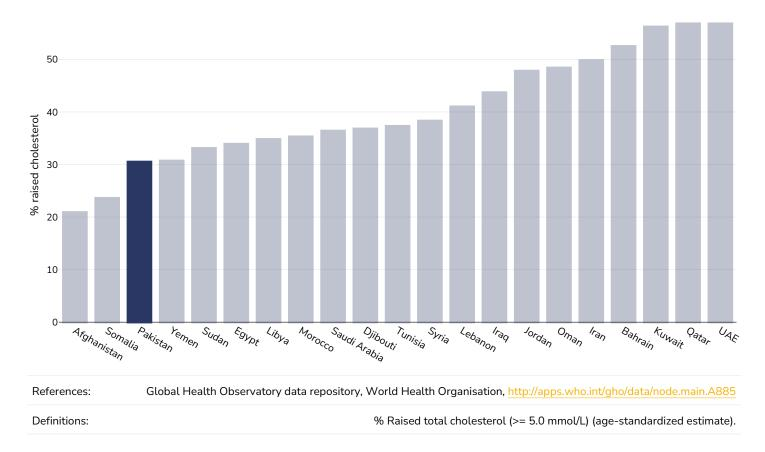


Raised cholesterol

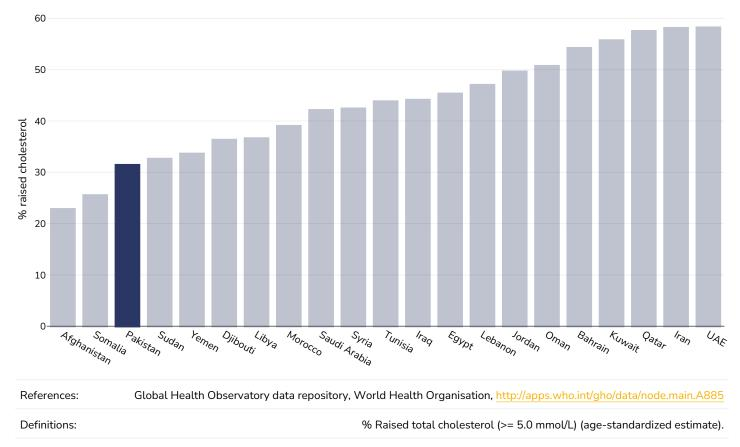
Adults, 2008







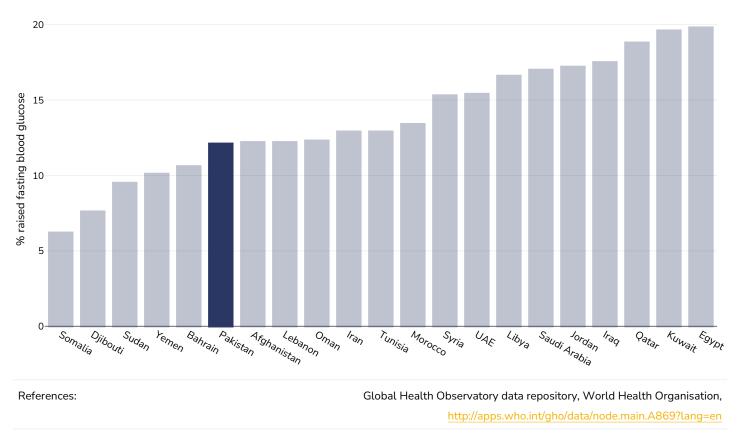






Raised fasting blood glucose

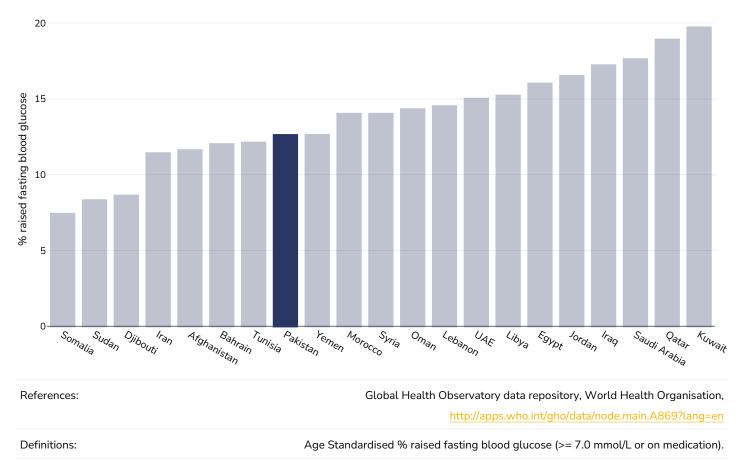




Definitions:

Age Standardised % raised fasting blood glucose (>= 7.0 mmol/L or on medication).

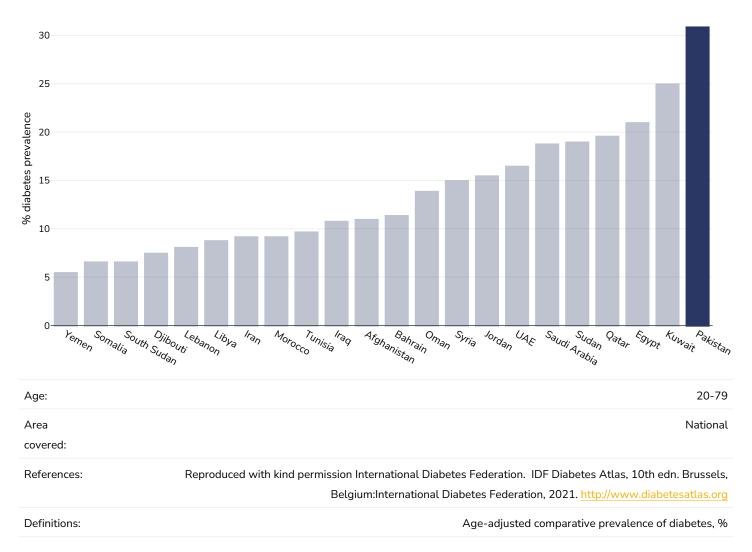






Diabetes prevalence

Adults, 2021





Contextual factors

Disclaimer: These contextual factors should be interpreted with care. Results are updated as regularly as possible and use very specific criteria. The criteria used and full definitions are available for download at the bottom of this page.



Labelling

Is there mandatory nutrition labelling?	×
Front-of-package labelling?	×
Back-of-pack nutrition declaration?	×
Color coding?	×
Warning label?	×

-

$ \begin{array}{c} \hline \hline \\ $	
Are there fiscal policies on unhealthy products?	\checkmark
Tax on unhealthy foods?	×
Tax on unhealthy drinks?	~
Are there fiscal policies on healthy products?	X
Subsidy on fruits?	×
Subsidy on vegetables?	×
Subsidy on other healthy products?	×
Mandatory limit or ban of trans fat (all settings)?	X
Mandatory limit of trans fats in place (all settings)?	X
Ban on trans-fats or phos in place (all settings)?	X
Are there any mandatory policies/marketing restrictions on the promotion of unhealthy food/drinks to children?	×
Mandatory restriction on broadcast media?	×
Mandatory restriction on non-broadcast media?	X
Voluntary policies/marketing restrictions on the promotion of unhealthy food/drinks to children?	×
Are there mandatory standards for food in schools?	X
Are there any mandatory nutrient limits in any manufactured food products?	X
Nutrition standards for public sector procurement?	X





National obesity strategy or nutrition and physical activity national strategy?	X
National obesity strategy?	×
National childhood obesity strategy?	×
Comprehensive nutrition strategy?	~
Comprehensive physical activity strategy?	×
Evidence-based dietary guidelines and/or RDAs?	
National target(s) on reducing obesity?	× × ×
Guidelines/policy on obesity treatment?	X
Promotion of breastfeeding?	\checkmark
Monitoring and surveillance	
Monitoring of the prevalence and incidence for the main obesity-related NCDs and risk factors?	
Within 5 years?	
Governance and resource	
Multi costoral national co. ordination machanism for abasity or nutrition (including abasity)?	

Multi-sectoral national co-ordination mechanism for obesity or nutrition (including obesity)?



Last updated August 8, 2023

PDF created on August 14, 2024