

Niger



Country report card - under-5s

This report card contains the latest data available on the Global Obesity Observatory on overweight and obesity for children under 5. Where available, data on common and relevant obesity drivers and comorbidities are also presented.



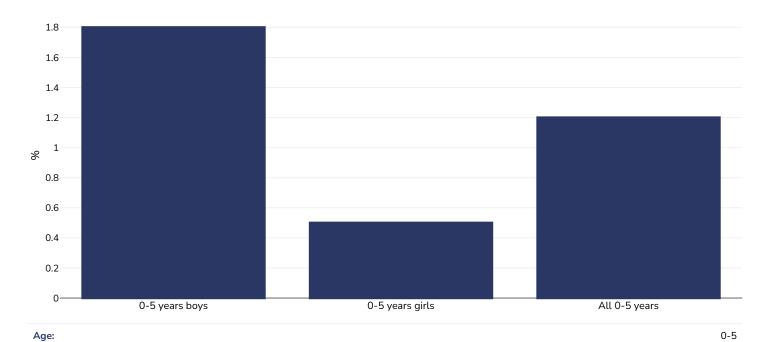
Contents	Page
Obesity prevalence	3
Overweight/obesity by education	4
Overweight/obesity by region	5
Overweight/obesity by socio-economic group	6
Double burden of underweight & overweight	7
% Infants exclusively breastfed 0-5 months	8



Obesity prevalence

0-5 years, 2022

Overweight or obesity



Sample size: 29351086

References:

SMART: Enquete Nutritionnelle et de Mortalite Retrospective au Niger

Notes:

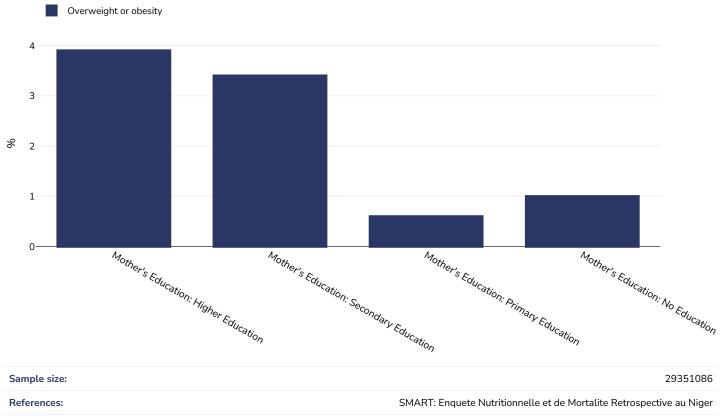
UNICEF/WHO/World Bank Joint Child Malnutrition Estimates Expanded Database: Overweight (Survey Estimates), May 2023, New York.

For more information about the methodology, please consult https://data.unicef.org/resources/jme-2023-country-consultations/
Percentage of children under 5 years of age falling above 2 standard deviations (moderate and severe) from the median weight-forheight of the reference population.



Overweight/obesity by education

0-5 years, 2022



Notes:

UNICEF/WHO/World Bank Joint Child Malnutrition Estimates Expanded Database: Overweight (Survey Estimates), May 2023, New York.

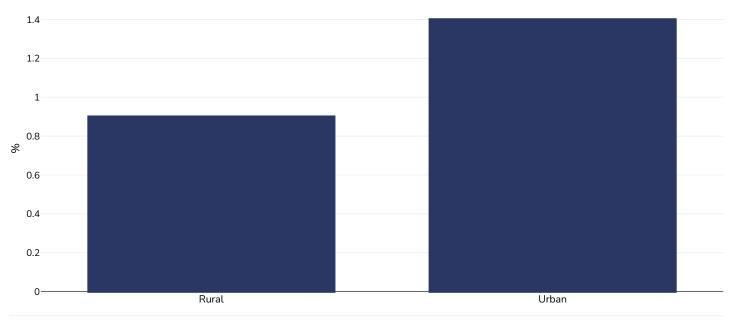
For more information about the methodology, please consult https://data.unicef.org/resources/jme-2023-country-consultations/
Percentage of children under 5 years of age falling above 2 standard deviations (moderate and severe) from the median weight-forheight of the reference population.



Overweight/obesity by region

0-5 years, 2016

Overweight or obesity



Sample size: 3224006

References:

 ${\sf SMART: Evaluation\ Nationale\ De\ La\ Situation\ Nutritionnelle\ par\ la\ Methodologie\ SMART\ Au\ Niger\ 2016}$

Notes:

UNICEF/WHO/World Bank Joint Child Malnutrition Estimates Expanded Database: Overweight (Survey Estimates), May 2023, New York.

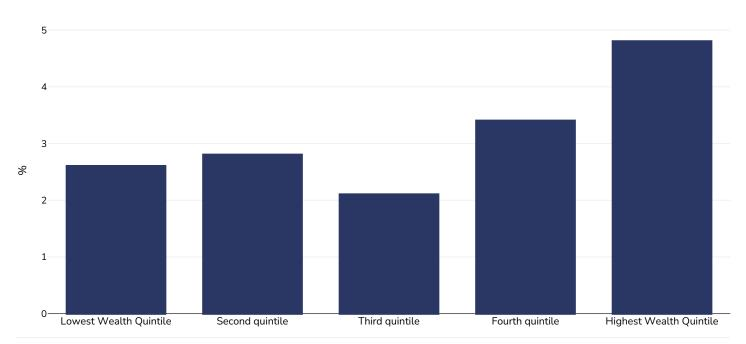
For more information about the methodology, please consult https://data.unicef.org/resources/jme-2023-country-consultations/
Percentage of children under 5 years of age falling above 2 standard deviations (moderate and severe) from the median weight-forheight of the reference population.



Overweight/obesity by socio-economic group

0-5 years, 2012





Sample size: 5661

References:

DHS: Enquête démographique et de santé et indicateurs multiples du Niger 2012. Demographic and Health Surveys and MICS.

Calverton, Maryland, USA: INS et ICF International, 2013

Notes:

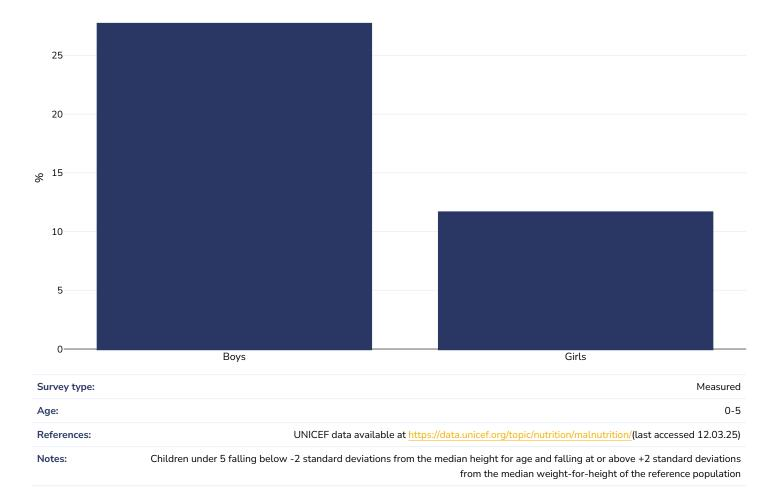
UNICEF/WHO/World Bank Joint Child Malnutrition Estimates Expanded Database: Overweight (Survey Estimates), May 2023, New York.

For more information about the methodology, please consult https://data.unicef.org/resources/jme-2023-country-consultations/
Percentage of children under 5 years of age falling above 2 standard deviations (moderate and severe) from the median weight-forheight of the reference population.



Double burden of underweight & overweight

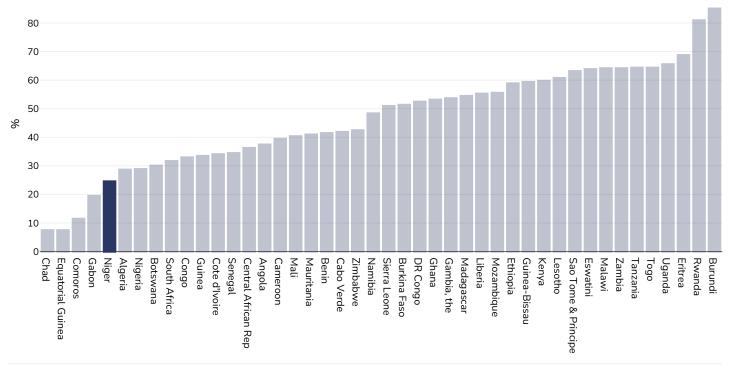
0-5 years, 2022-2022





% Infants exclusively breastfed 0-5 months

0-5 years, 2010-2024



References:

Enquete Nutritionnelle et de Mortalite Retrospective au Niger

Notes:

Full details are available. Original citation United Nations Children's Fund, Division of Data, Analysis, Planning and Monitoring (2023).

Global UNICEF Global Databases: Infant and Young Child Feeding: Exclusive breastfeeding, New York, October 2023.

PDF created on June 17, 2025