

Nicaragua



Country report card - under-5s

This report card contains the latest data available on the Global Obesity Observatory on overweight and obesity for children under 5. Where available, data on common and relevant obesity drivers and comorbidities are also presented.

View the latest version of this report on the Global Obesity Observatory at https://data.worldobesity.org/country/nicaragua-156/.



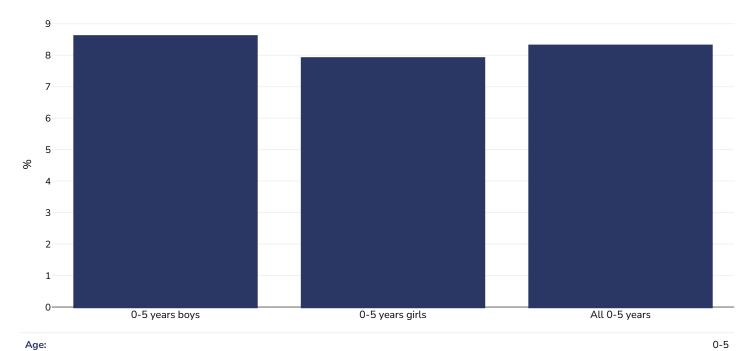
Contents	Page
Obesity prevalence	3
Overweight/obesity by education	4
Overweight/obesity by region	5
Overweight/obesity by socio-economic group	6
Double burden of underweight & overweight	7
% Infants exclusively breastfed 0-5 months	8



Obesity prevalence

0-5 years, 2011-2012

Overweight or obesity



Sample size: 10137

References:

Other: Encuesta Nicaragüense de Demografía y Salud 2011/12 - Informe Final

Notes:

UNICEF/WHO/World Bank Joint Child Malnutrition Estimates Expanded Database: Overweight (Survey Estimates), May 2023, New York.

For more information about the methodology, please consult https://data.unicef.org/resources/jme-2023-country-consultations/
Percentage of children under 5 years of age falling above 2 standard deviations (moderate and severe) from the median weight-forheight of the reference population.

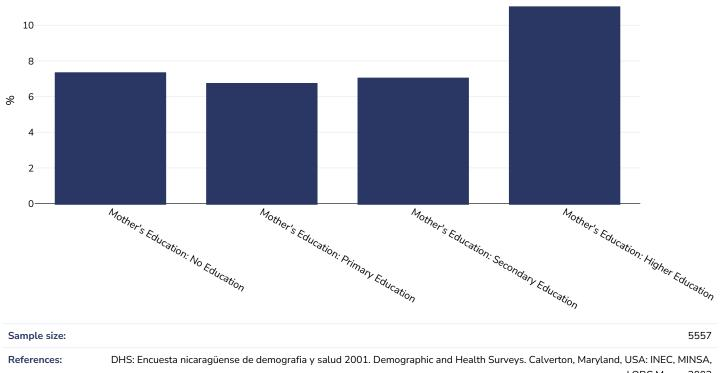
Definitions: =>+2SD



Overweight/obesity by education

0-5 years, 2001





and ORC Macro, 2002

Notes: UNICEF/WHO/World Bank Joint Child Malnutrition Estimates Expanded Database: Overweight (Survey Estimates), May 2023, New York. For more information about the methodology, please consult https://data.unicef.org/resources/jme-2023-country-consultations/ Percentage of children under 5 years of age falling above 2 standard deviations (moderate and severe) from the median weight-forheight of the reference population.

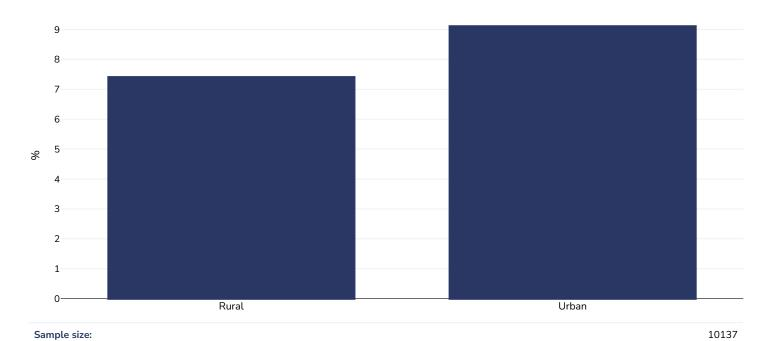
Definitions: =>+2SD



Overweight/obesity by region

0-5 years, 2011-2012

Overweight or obesity



References:

Other: Encuesta Nicaragüense de Demografía y Salud 2011/12 - Informe Final

Notes:

UNICEF/WHO/World Bank Joint Child Malnutrition Estimates Expanded Database: Overweight (Survey Estimates), May 2023, New York.

For more information about the methodology, please consult https://data.unicef.org/resources/jme-2023-country-consultations/
Percentage of children under 5 years of age falling above 2 standard deviations (moderate and severe) from the median weight-forheight of the reference population.

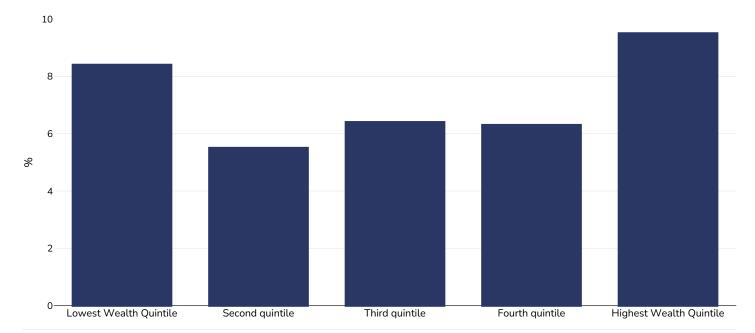
Definitions: =>+2SD



Overweight/obesity by socio-economic group

0-5 years, 2001

Overweight or obesity



Sample size: 5557

References:

DHS: Encuesta nicaragüense de demografia y salud 2001. Demographic and Health Surveys. Calverton, Maryland, USA: INEC, MINSA, and ORC Macro, 2002

Notes:

UNICEF/WHO/World Bank Joint Child Malnutrition Estimates Expanded Database: Overweight (Survey Estimates), May 2023, New York.

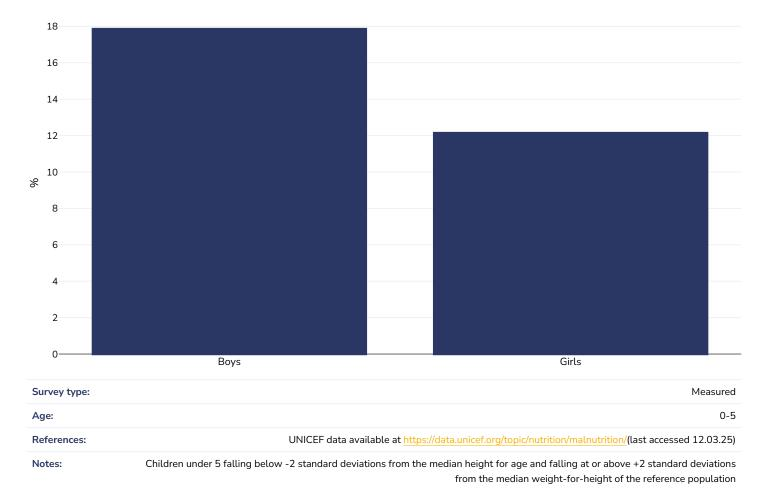
For more information about the methodology, please consult https://data.unicef.org/resources/jme-2023-country-consultations/
Percentage of children under 5 years of age falling above 2 standard deviations (moderate and severe) from the median weight-forheight of the reference population.

Definitions: =>+2SD



Double burden of underweight & overweight

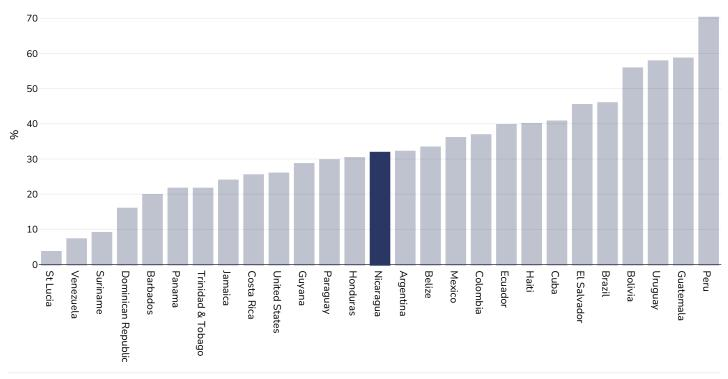
0-5 years, 2011-2012





% Infants exclusively breastfed 0-5 months

0-5 years, 1998-2023



References:

Encuesta Nicaragüense de Demografía y Salud 2011/12 - Informe Final

Notes:

Full details are available. Original citation United Nations Children's Fund, Division of Data, Analysis, Planning and Monitoring (2023).

Global UNICEF Global Databases: Infant and Young Child Feeding: Exclusive breastfeeding, New York, October 2023.

PDF created on June 17, 2025