

Report card Netherlands



	Page
Obesity prevalence	3
Trend: % Adults living with obesity, 1976-1997	5
Trend: % Adults living with overweight or obesity, 1976-1997	6
Trend: % Children living with overweight or obesity, 2020-2023	7
Trend: % Children living with overweight or obesity, 1980-2003	10
Trend: % Adults living with obesity, 2000-2019	11
Trend: % Adults living with overweight or obesity, 2000-2019	13
Trend: % Adults living with obesity, selected countries, 1976-2019	15
Overweight/obesity by age and education	17
Overweight/obesity by education	20
Overweight/obesity by age	22
Overweight/obesity by age and region	24
Overweight/obesity by age and socio-economic group	26
Overweight/obesity by socio-economic group	29
Overweight/obesity by ethnicity	31
Overweight/obesity by age and limited activity	32
Insufficient physical activity	35
Sugar consumption	41
Estimated per capita sugar sweetened beverages intake	42
Prevalence of at least daily carbonated soft drink consumption	43
Prevalence of confectionery consumption	44
Prevalence of sweet/savoury snack consumption	45
Estimated per capita fruit intake	46
Prevalence of less than daily fruit consumption	47
Prevalence of less than daily vegetable consumption	48
Estimated per-capita processed meat intake	49
Estimated per capita whole grains intake	50
Mental health - depression disorders	51
Mental health - anxiety disorders	52
Oesophageal cancer	53
Breast cancer	55
Colorectal cancer	56
Pancreatic cancer	58
Gallbladder cancer	60
Kidney cancer	62
Cancer of the uterus	64
Raised blood pressure	65
Raised cholesterol	68

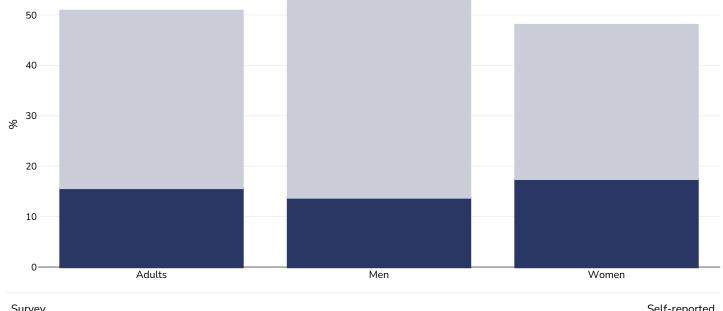
Contents	Page
Raised fasting blood glucose	%%
Diabetes prevalence	%%
Contextual factors	%%



Obesity prevalence

Adults, 2023





Survey Self-reported type:

Age: Self-reported 20+

References:

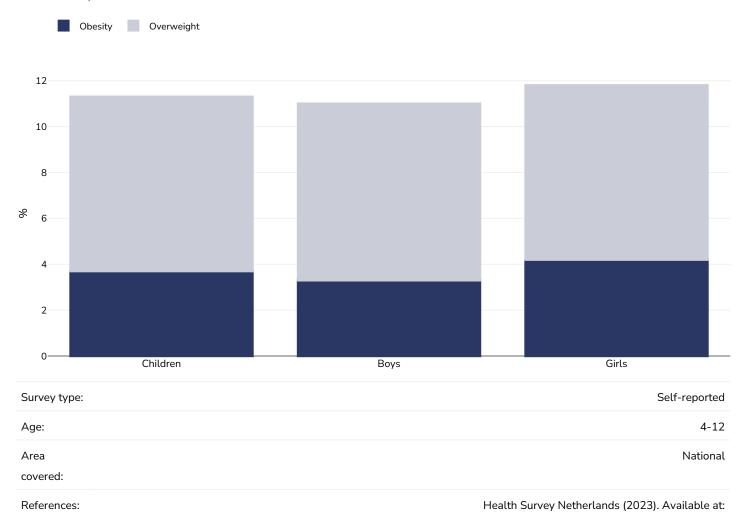
Health Survey Netherlands (2023). Available at:

https://opendata.cbs.nl/statline/#/CBS/nl/dataset/81565NED/table?ts=1620225801465. Last accessed: 12.03.24



Children, 2023

Cutoffs:



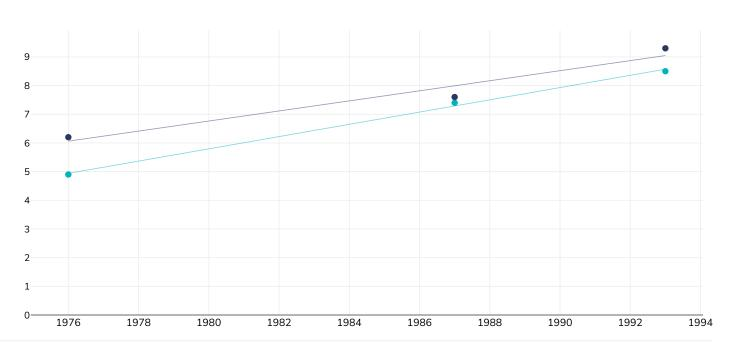
https://opendata.cbs.nl/statline/#/CBS/nl/dataset/81565NED/table?ts=1620225801465. Last accessed: 12.03.24

IOTF



% Adults living with obesity, 1976-1997





Survey Measured

type:

References:

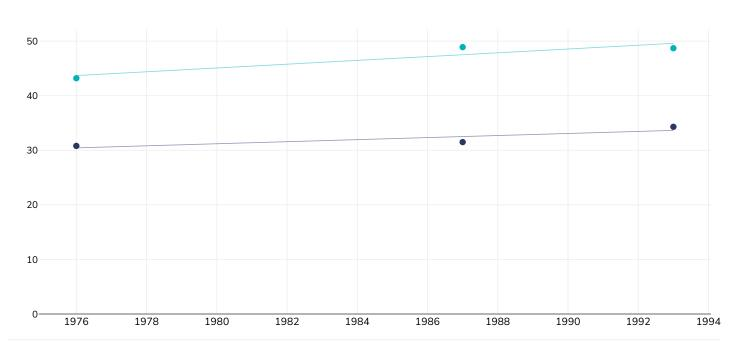
Visscher TLS, Kromhout D, Seidell J. Long term and recent time trends in the prevalence of obesity among Dutch men and women. IJO 2002;26:1218-24Visscher TLS, Kromhout D, Seidell J. Long term and recent time trends in the prevalence of obesity among Dutch men and women. IJO 2002;26:1218-24Visscher TLS, Kromhout D, Seidell J. Long term and recent time trends in the prevalence of obesity among Dutch men and women. IJO 2002;26:1218-24

 $Unless \ otherwise \ noted, overweight \ refers \ to \ a \ BMI \ between \ 25kg \ and \ 29.9kg/m^2, obesity \ refers \ to \ a \ BMI \ greater \ than \ 30kg/m^2.$



% Adults living with overweight or obesity, 1976-1997





Survey Measured

type:

References: Visscher TLS, Kromhout D, Seidell J. Long term and recent time trends in the prevalence of obesity among Dutch men and women. IJO 2002;26:1218-24Visscher TLS, Kromhout D, Seidell J. Long term and recent time trends in the prevalence of obesity among Dutch men and women. IJO 2002;26:1218-24Visscher TLS, Kromhout D, Seidell J. Long term and recent time trends in the prevalence of obesity among Dutch men and women. IJO 2002;26:1218-24

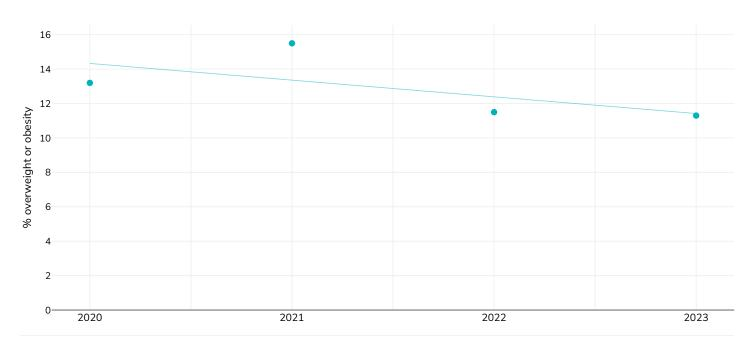
 $Unless \ otherwise \ noted, overweight \ refers \ to \ a \ BMI \ between \ 25kg \ and \ 29.9kg/m^2, obesity \ refers \ to \ a \ BMI \ greater \ than \ 30kg/m^2.$



% Children living with overweight or obesity, 2020-2023

Boys and girls

Overweight or obesity



Survey type: Self-reported

References:

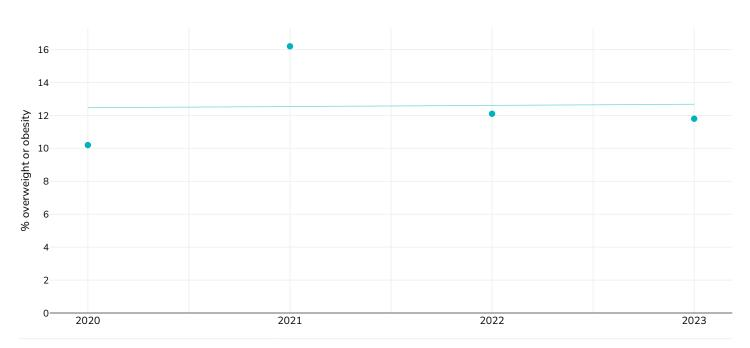
For full details of references visit https://data.worldobesity.org/

Unless otherwise noted, overweight refers to a BMI between 25kg and 29.9kg/m², obesity refers to a BMI greater than 30kg/m².



Girls

Overweight or obesity



Survey type: Self-reported

References:

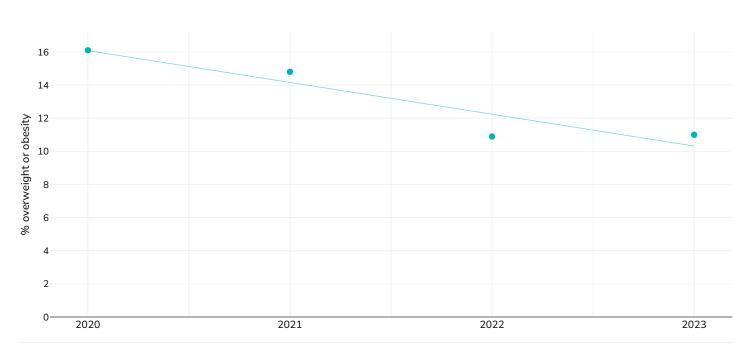
For full details of references visit https://data.worldobesity.org/

 $Unless \ otherwise \ noted, \ overweight \ refers \ to \ a \ BMI \ between \ 25kg \ and \ 29.9kg/m^2, \ obesity \ refers \ to \ a \ BMI \ greater \ than \ 30kg/m^2.$



Boys

Overweight or obesity



Survey type: Self-reported

References:

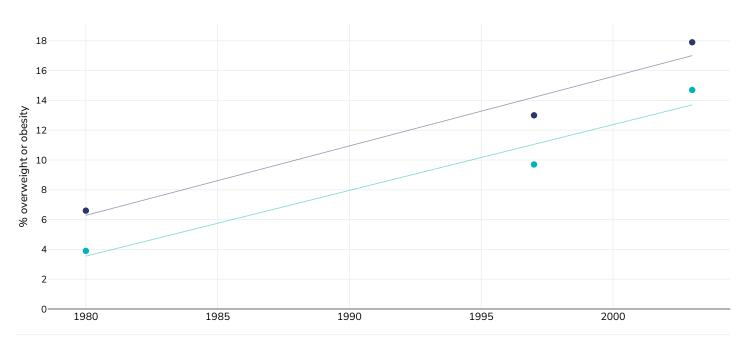
For full details of references visit https://data.worldobesity.org/

 $Unless \ otherwise \ noted, overweight \ refers \ to \ a \ BMI \ between \ 25kg \ and \ 29.9kg/m^2, obesity \ refers \ to \ a \ BMI \ greater \ than \ 30kg/m^2.$



% Children living with overweight or obesity, 1980-2003





Survey Measured

type:

References: 1980, 2003: van den Hurk K, van Buuren P, van Buuren S, Verkerk PH and HiraSing RA. (2007). Prevalence of overweight and obesity in the Netherlands in 2003 compared to 1980 and 1977. Archives Dis Child, 92: 992 - 995. 1997: Katja van den Hurk, Paula van Dommelen, Stef van Buuren, Paul H Verkerk, Remy A HiraSing. Prevalence of overweight and obesity in the Netherlands in 2003 compared to 1980 and 1997. Arch Dis Child 2007;92:992–995. doi: 10.1136/adc.2006.115402

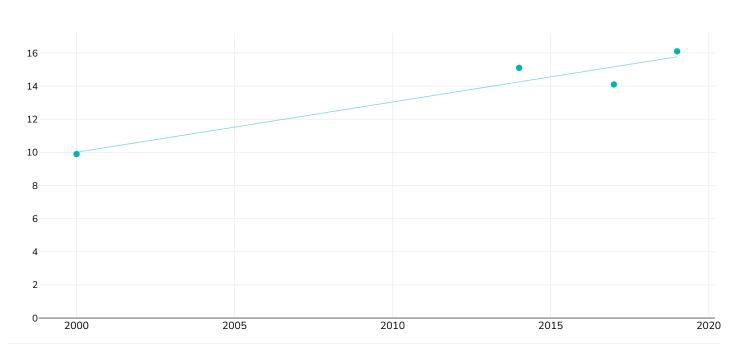
Definitions:



% Adults living with obesity, 2000-2019

Women

Obesity



Survey type: Self-reported

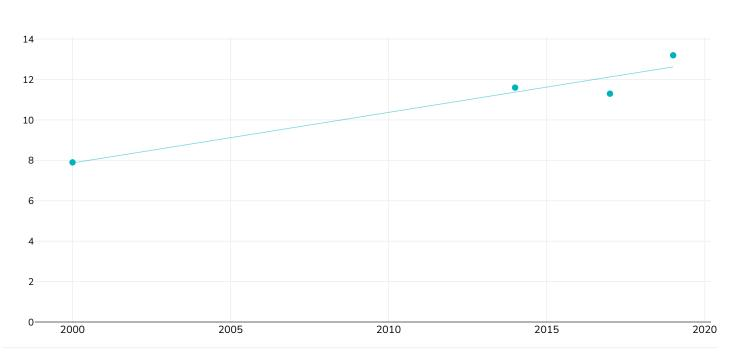
References:

For full details of references visit https://data.worldobesity.org/



Men





Survey type: Self-reported

References:

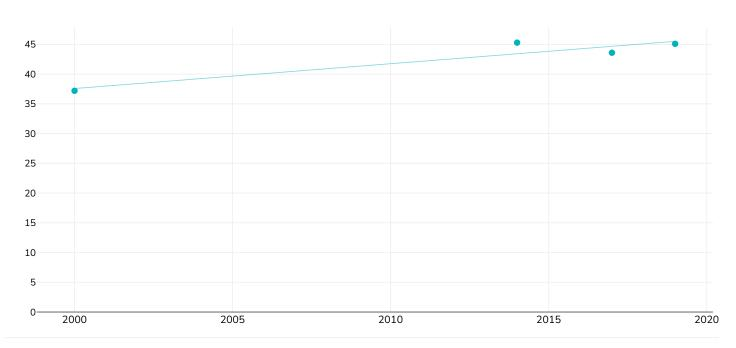
For full details of references visit https://data.worldobesity.org/



% Adults living with overweight or obesity, 2000-2019

Women

Overweight or obesity



Survey type: Self-reported

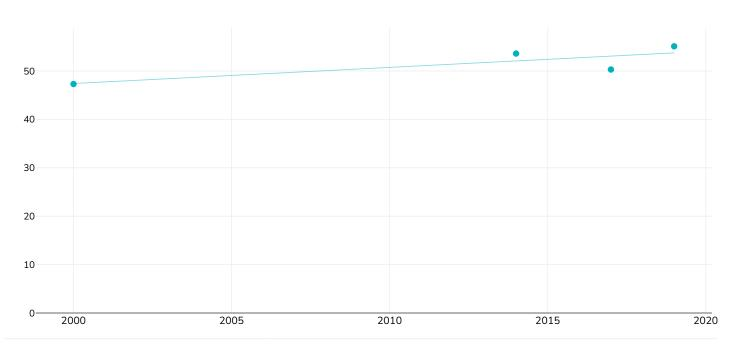
References:

For full details of references visit https://data.worldobesity.org/



Men

Overweight or obesity



Survey type: Self-reported

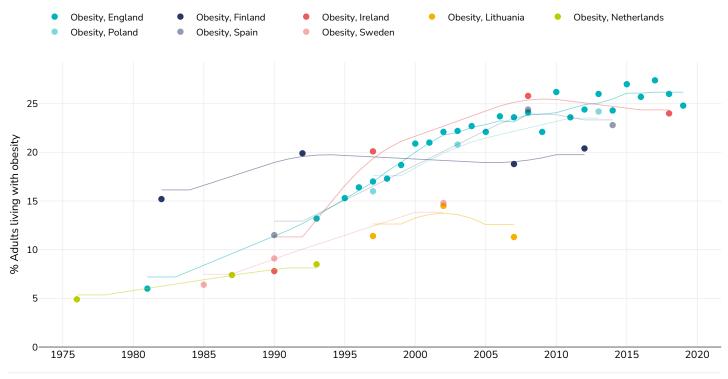
References:

For full details of references visit https://data.worldobesity.org/



% Adults living with obesity, selected countries, 1976-2019

Men

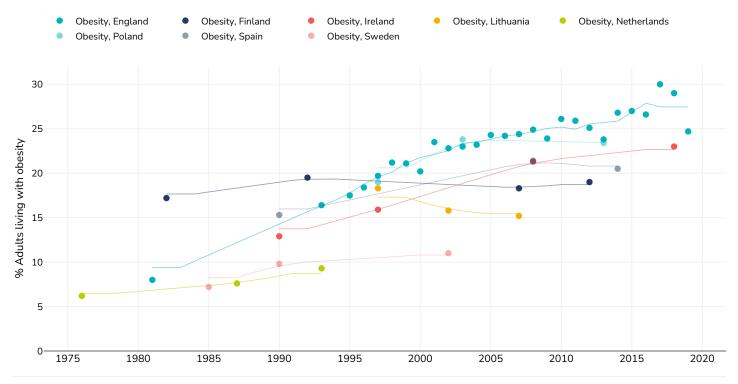


References:

For full details of references visit https://data.worldobesity.org/



Women



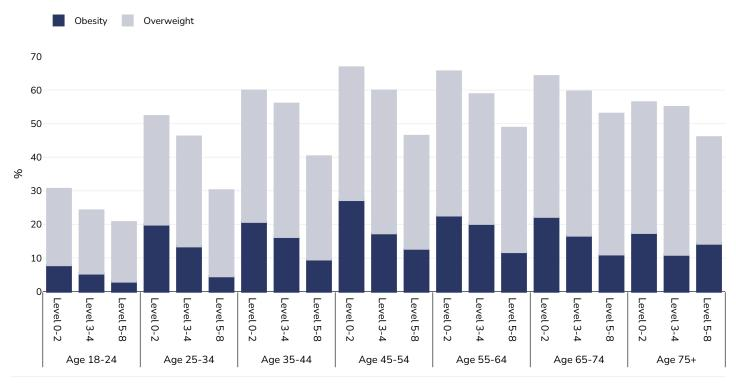
References:

For full details of references visit https://data.worldobesity.org/



Overweight/obesity by age and education

Adults, 2019



Survey type: Self-reported

Area National covered:

References:

 $Eurostat\ 2019.\ Available\ at\ \underline{https://appsso.eurostat.ec.europa.eu/nui/show.do?dataset=hlth_ehis_bm1e\&lang=en}\ (last)$

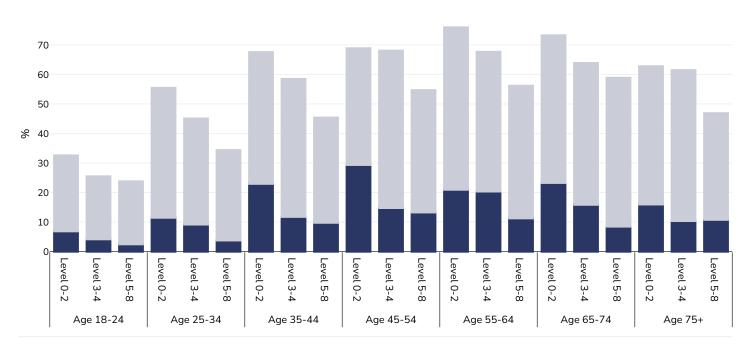
accessed 09.08.21).

 $Unless \ otherwise \ noted, overweight \ refers \ to \ a \ BMI \ between \ 25kg \ and \ 29.9kg/m^2, \ obesity \ refers \ to \ a \ BMI \ greater \ than \ 30kg/m^2.$



Men, 2019





Survey type: Self-reported

Area National

covered:

References: Eurostat 2019. Available at https://appsso.eurostat.ec.europa.eu/nui/show.do?dataset=hlth_ehis_bm1e&lang=en (last

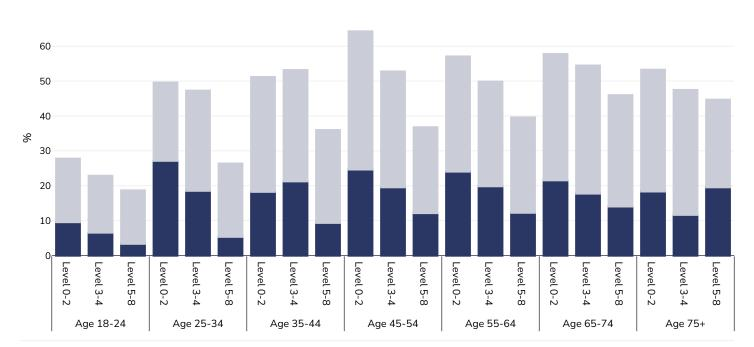
accessed 09.08.21).

 $Unless \ otherwise \ noted, overweight \ refers \ to \ a \ BMI \ between \ 25kg \ and \ 29.9kg/m^2, obesity \ refers \ to \ a \ BMI \ greater \ than \ 30kg/m^2.$



Women, 2019





Survey type: Self-reported

Area National

covered:

References: Eurostat 2019. Available at https://appsso.eurostat.ec.europa.eu/nui/show.do?dataset=hlth_ehis_bm1e&lang=en (last

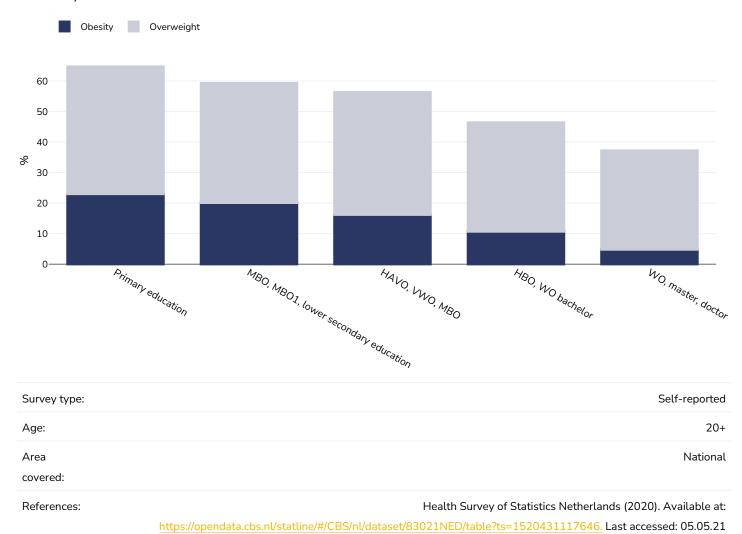
accessed 09.08.21).

 $Unless \ otherwise \ noted, overweight \ refers \ to \ a \ BMI \ between \ 25kg \ and \ 29.9kg/m^2, obesity \ refers \ to \ a \ BMI \ greater \ than \ 30kg/m^2.$



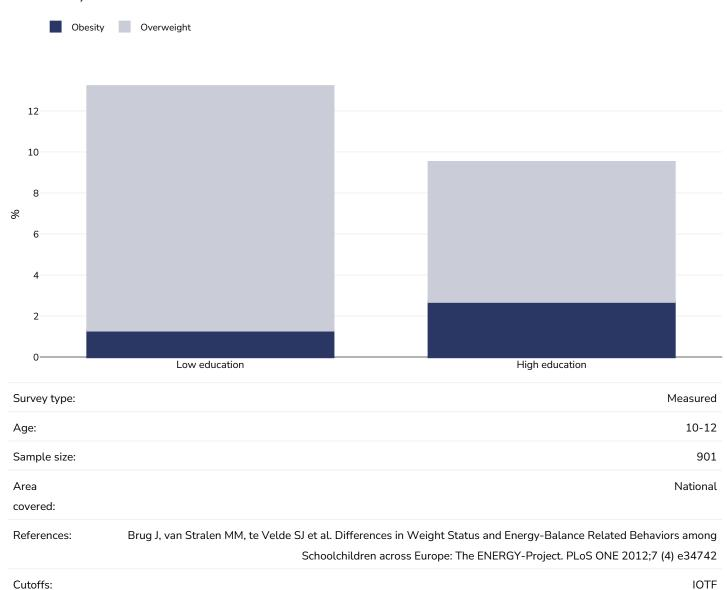
Overweight/obesity by education

Adults, 2020





Children, 2010

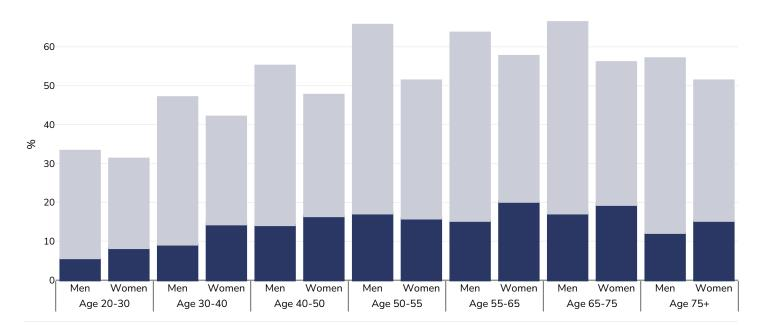




Overweight/obesity by age

Adults, 2020





Survey type: Self-reported

Area National

covered:

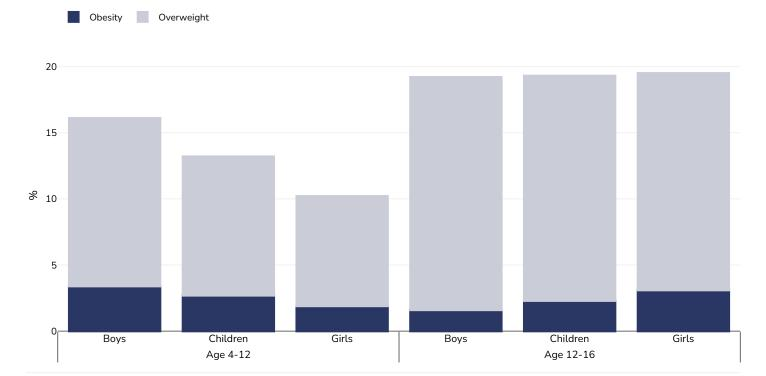
References:

Health Survey of Statistics Netherlands (2020). Available at:

https://opendata.cbs.nl/statline/#/CBS/nl/dataset/81565NED/table?ts=1620225801465. Last accessed: 05.05.21



Children, 2020



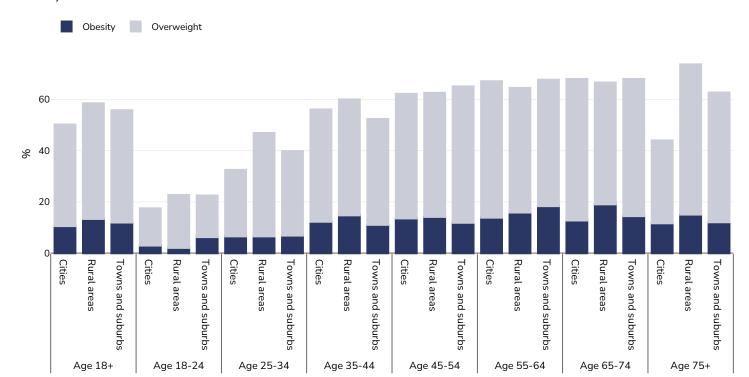
Survey type: Self-reported National Area covered: Health Survey of Statistics Netherlands (2020). Available at: References: https://opendata.cbs.nl/statline/#/CBS/nl/dataset/81565NED/table?ts=1620225801465. Last accessed: 05.05.21

Cutoffs: IOTF



Overweight/obesity by age and region

Men, 2014



Survey type: Self-reported

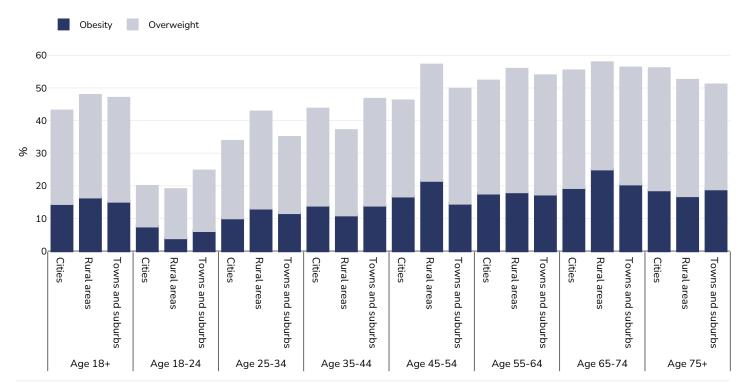
Area National

covered:

References: 2014 Eurostat Database: http://appsso.eurostat.ec.europa.eu/nui/show.do?dataset=hlth_ehis_bm1e&lang=en (last accessed 25.08.20)



Women, 2014



Survey type:

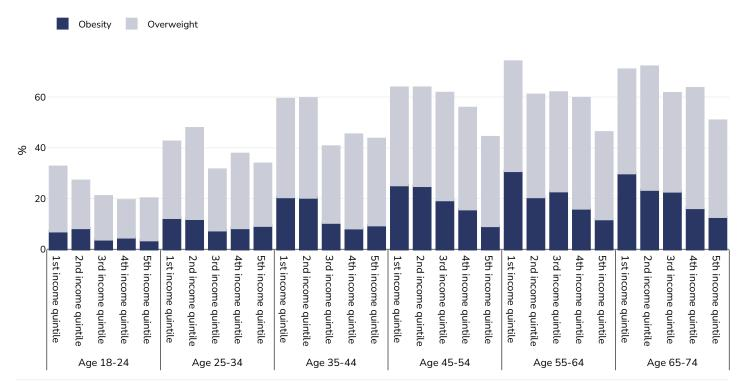
Area
Covered:

References: 2014 Eurostat Database: http://appsso.eurostat.ec.europa.eu/nui/show.do?dataset=hlth_ehis_bm1e&lang=en (last accessed 25.08.20)



Overweight/obesity by age and socio-economic group

Adults, 2019



Survey type: Self-reported

Area National

covered:

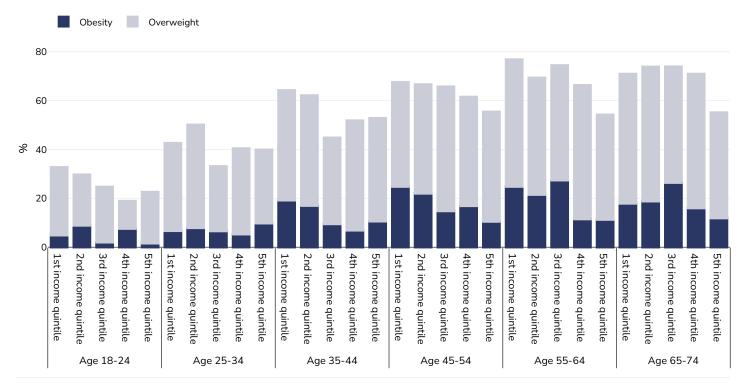
References: Eurostat 2019. Available at https://appsso.eurostat.ec.europa.eu/nui/show.do?dataset=hlth_ehis_bm1i&lang=en (last

accessed 09.08.21).

Notes: NB. Some age ranges missing due to insufficient data to display by age & income quintile



Men, 2019



Survey type: Self-reported

Area National

covered:

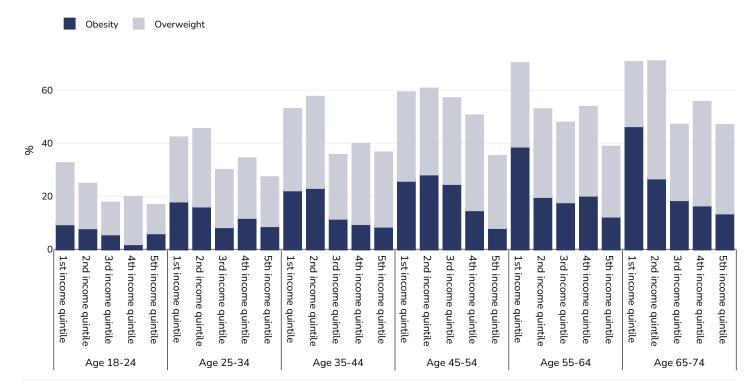
References: Eurostat 2019. Available at https://appsso.eurostat.ec.europa.eu/nui/show.do?dataset=hlth_ehis_bm1i&lang=en (last

accessed 09.08.21).

Notes: NB. Some age ranges missing due to insufficient data to display by age & income quintile



Women, 2019



Survey type: Self-reported

Area National

covered:

References: Eurostat 2019. Available at https://appsso.eurostat.ec.europa.eu/nui/show.do?dataset=hlth_ehis_bm1i&lang=en (last

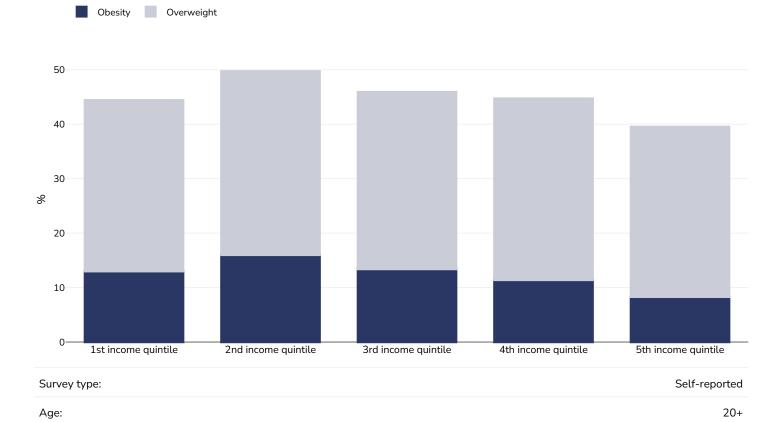
accessed 09.08.21).

Notes: NB. Some age ranges missing due to insufficient data to display by age & income quintile



Overweight/obesity by socio-economic group

Adults, 2020



Area National covered:

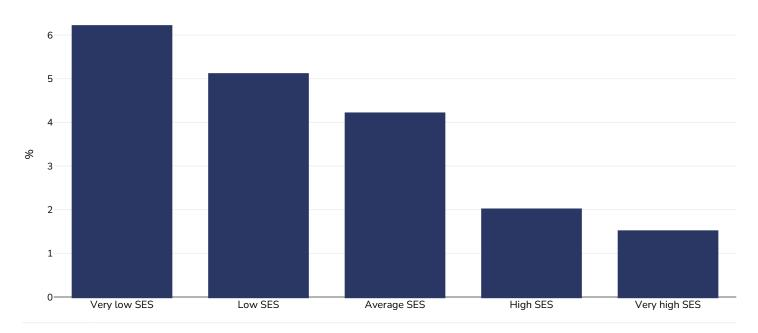
References: Health Survey of Statistics Netherlands (2020). Available at: https://opendata.cbs.nl/statline/#/CBS/nl/dataset/83021NED/table?ts=1520431117646. Last accessed: 05.05.21



Children, 2015



covered:



Survey Measured type:

Age: 5-10

Area Regional - Amsterdam

References: Amsterdam Healthy Weight Programme. Review 2011-2017 Amsterdam Healthy Weight Programme. Available at: <a href="https://www.amsterdam.nl/sociaaldomein/aanpak-gezond-gewicht/amsterdam-healthy-weight-programme-0/#h66c45d7e-https://www.amsterdam.nl/sociaaldomein/aanpak-gezond-gewicht/amsterdam-healthy-weight-programme-0/#h66c45d7e-https://www.amsterdam.nl/sociaaldomein/aanpak-gezond-gewicht/amsterdam-healthy-weight-programme-0/#h66c45d7e-https://www.amsterdam.nl/sociaaldomein/aanpak-gezond-gewicht/amsterdam-healthy-weight-programme-0/#h66c45d7e-https://www.amsterdam.nl/sociaaldomein/aanpak-gezond-gewicht/amsterdam-healthy-weight-programme-0/#h66c45d7e-https://www.amsterdam-healthy-weight-program-healthy-weight-program-healthy-healthy-healthy-healthy-healthy-healthy-h

Cutoffs: IOTF

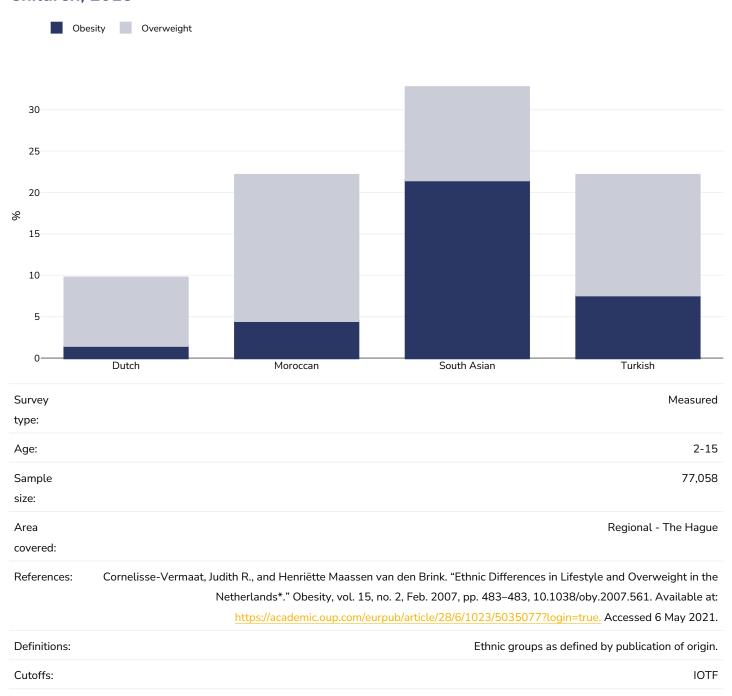
bfca-4788-8511-7f6754e688e1. Last accessed 06.05.21.



Overweight/obesity by ethnicity

Ethnic groups are as defined by publication of origin and are not as defined by WOF. In some instances ethnicity is conflated with nationality and/or race.

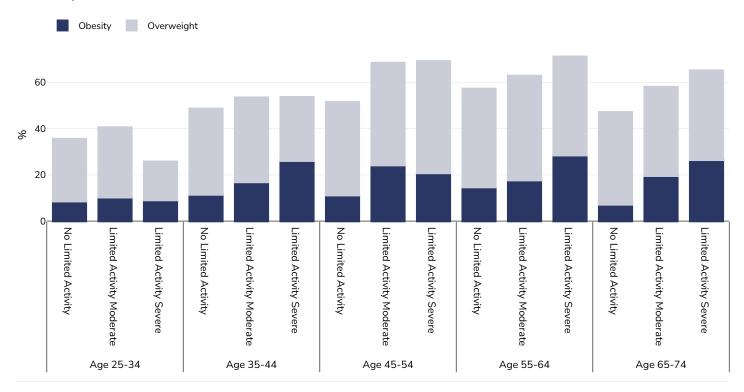
Children, 2015





Overweight/obesity by age and limited activity

Adults, 2014



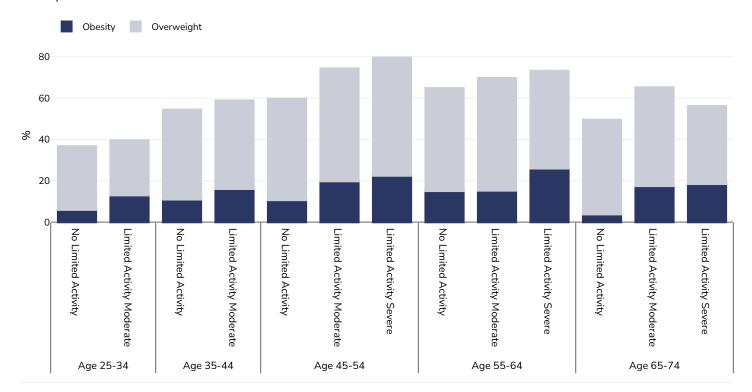
Survey type: Self-reported

Area covered: National

References: Eurostat 2014 available at https://appsso.eurostat.ec.europa.eu/nui/submitViewTableAction.do (last accessed 06.10.21)



Men, 2014



Survey type: Self-reported

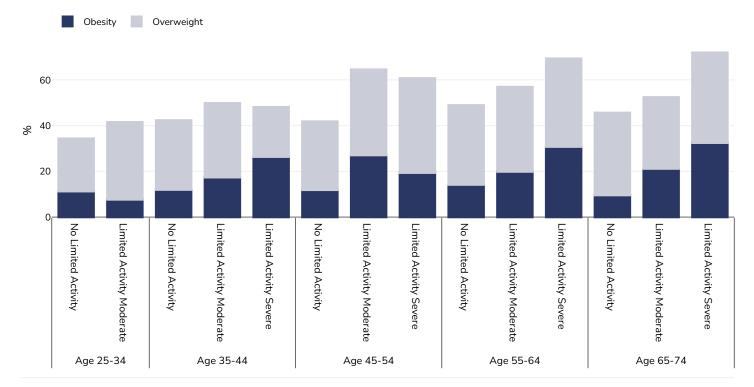
Area covered: National

References:

Eurostat 2014 available at https://appsso.eurostat.ec.europa.eu/nui/submitViewTableAction.do (last accessed 06.10.21)



Women, 2014



Survey type: Self-reported

Area covered: National

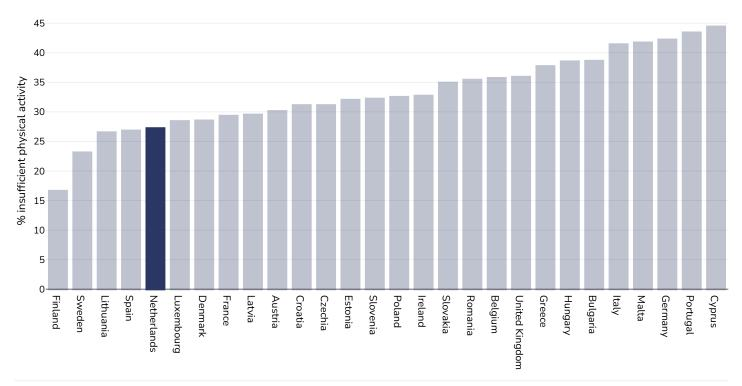
References:

Eurostat 2014 available at https://appsso.eurostat.ec.europa.eu/nui/submitViewTableAction.do (last accessed 06.10.21)



Insufficient physical activity

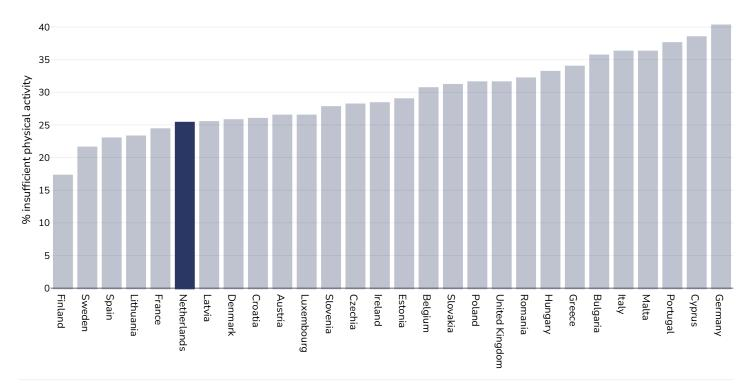
Adults, 2016



References: Guthold R, Stevens GA, Riley LM, Bull FC. Worldwide trends in insufficient physical activity from 2001 to 2016: a pooled analysis of 358 population-based surveys with 1.9 million participants. Lancet 2018 http://dx.doi.org/10.1016/S2214-109X
(18)30357-7

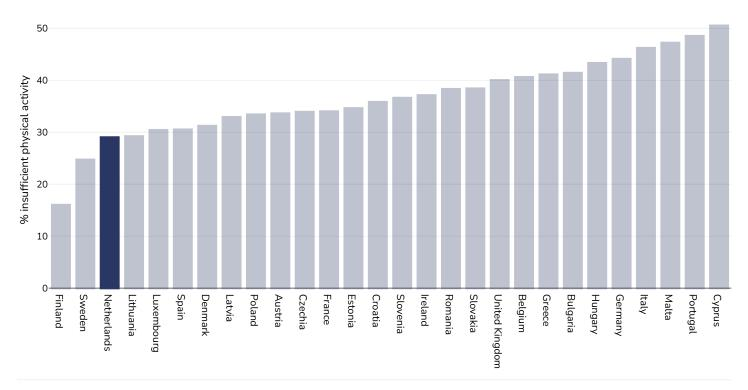


Men, 2016



References: Guthold R, Stevens GA, Riley LM, Bull FC. Worldwide trends in insufficient physical activity from 2001 to 2016: a pooled analysis of 358 population-based surveys with 1.9 million participants. Lancet 2018 http://dx.doi.org/10.1016/S2214-109X
(18)30357-7

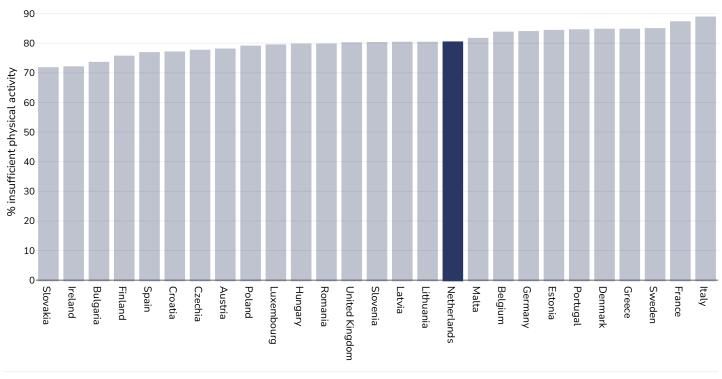




References: Guthold R, Stevens GA, Riley LM, Bull FC. Worldwide trends in insufficient physical activity from 2001 to 2016: a pooled analysis of 358 population-based surveys with 1.9 million participants. Lancet 2018 http://dx.doi.org/10.1016/S2214-109X
(18)30357-7



Children, 2016

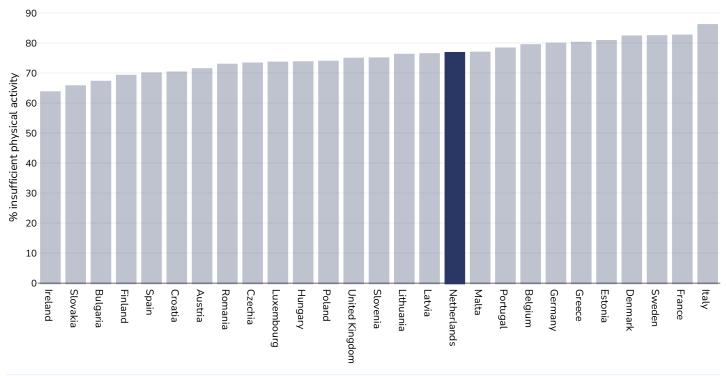


Survey type:	Self-reported	
Age:	11-17	
References:	Global Health Observatory data repository, World Health Organisation, https://apps.who.int/gho/data/node.main.A893ADO?lang=en (last accessed 16.03.21)	
Notes:	% of school going adolescents not meeting WHO recommendations on Physical Activity for Health, i.e. doing less than 60 minutes of moderate- to vigorous-intensity physical activity daily.	

Definitions: % Adolescents insufficiently active (age standardised estimate)



Boys, 2016



Survey type:	Self-reported
Age:	11-17
References:	Global Health Observatory data repository, World Health Organisation, https://apps.who.int/gho/data/node.main.A893ADO?lang=en (last accessed 16.03.21)
Notes:	% of school going adolescents not meeting WHO recommendations on Physical Activity for Health, i.e. doing less than 60

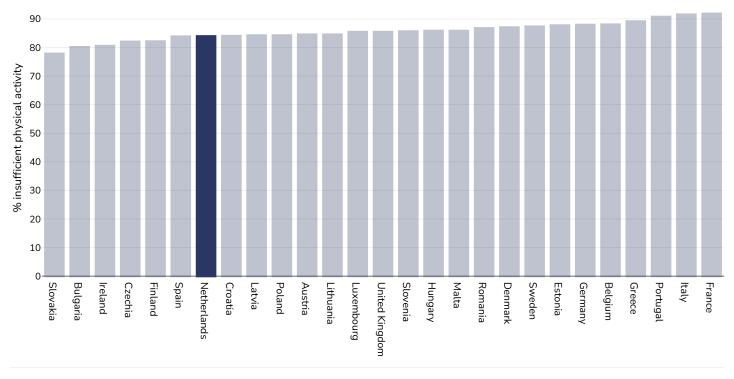
Definitions:

% Adolescents insufficiently active (age standardised estimate)

minutes of moderate- to vigorous-intensity physical activity daily.



Girls, 2016

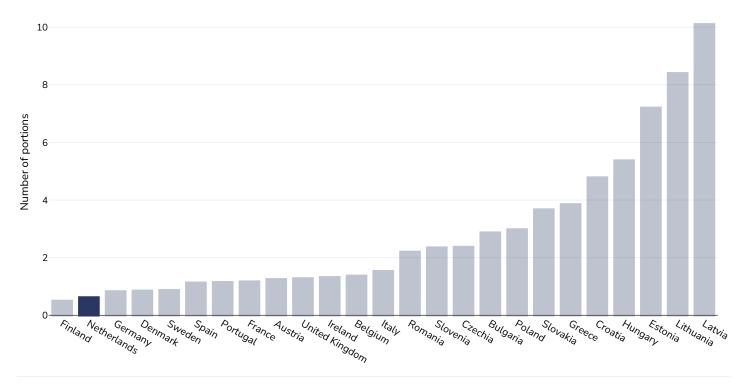


Survey	Self-reported Self-reported
type:	
Age:	11-17
References:	Global Health Observatory data repository, World Health Organisation, https://apps.who.int/gho/data/node.main.A893ADO?lang=en (last accessed 16.03.21)
Notes:	% of school going adolescents not meeting WHO recommendations on Physical Activity for Health, i.e. doing less than 60 minutes of moderate- to vigorous-intensity physical activity daily.
Definitions:	% Adolescents insufficiently active (age standardised estimate)



Sugar consumption

Adults, 2016



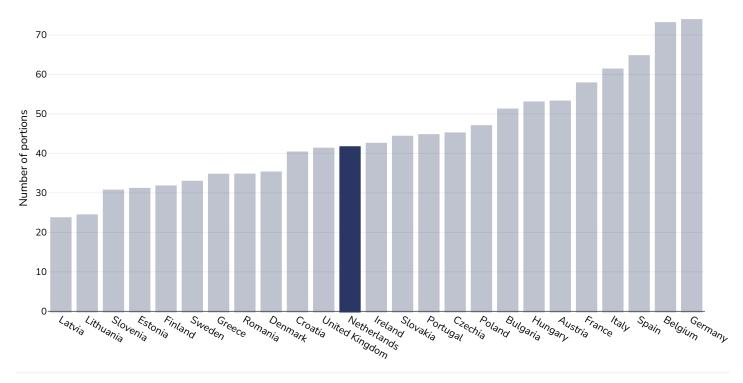
References: Source: Euromonitor International

Definitions: Sugar consumption (Number of 500g sugar portions/person/month)



Estimated per capita sugar sweetened beverages intake

Adults, 2016



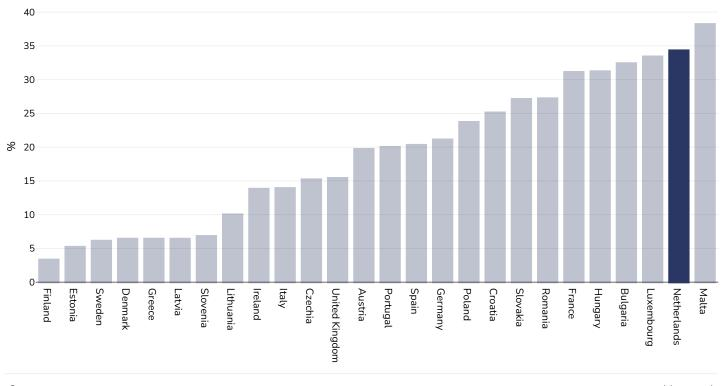
References:

Source: Euromonitor International



Prevalence of at least daily carbonated soft drink consumption

Children, 2014



Survey Measured type:

References:

World Health Organization. (2017). Adolescent obesity and related behaviours: Trends and inequalities in the who european region, 2002-2014: observations from the Health Behavior in School-aged Children (HBSC) WHO collaborative crossnational study (J. Inchley, D. Currie, J. Jewel, J. Breda, & V. Barnekow, Eds.). World Health Organization. Sourced from Food Systems Dashboard http://www.foodsystemsdashboard.org

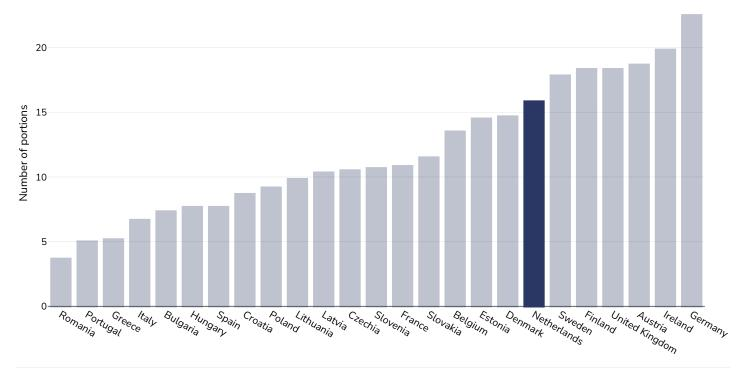
Notes: 15-year-old adolescents

Definitions: Prevalence of at least daily carbonated soft drink consumption (% of at least daily carbonated soft drink consumption)



Prevalence of confectionery consumption

Adults, 2016



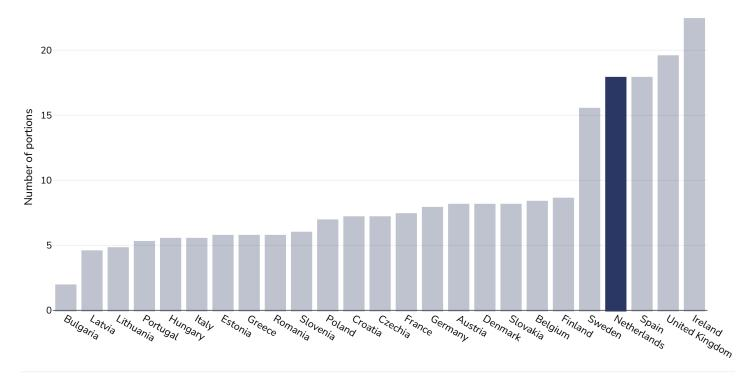
References: Source: Euromonitor International

Definitions: Prevalence of confectionery consumption (Number of 50g confectionery portions/person/month)



Prevalence of sweet/savoury snack consumption

Adults, 2016



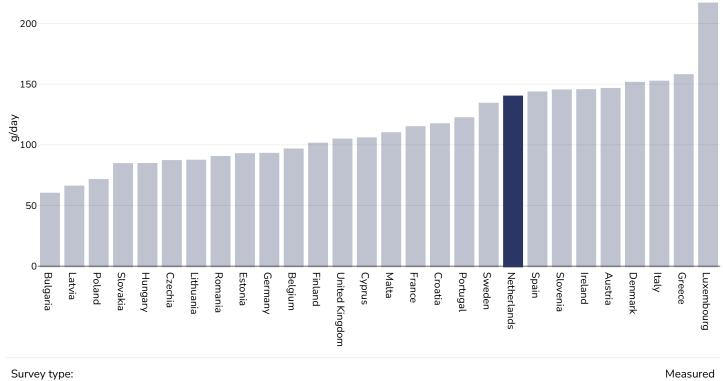
References: Source: Euromonitor International

Definitions: Prevalence of sweet/savoury snack consumption (Number of 35g sweet/savoury snack portions/person/month)



Estimated per capita fruit intake

Adults, 2017



Survey type:

Age:

Clobal Burden of Disease, the Institute for Health Metrics and Evaluation http://ghdx.healthdata.org/

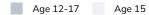
Definitions:

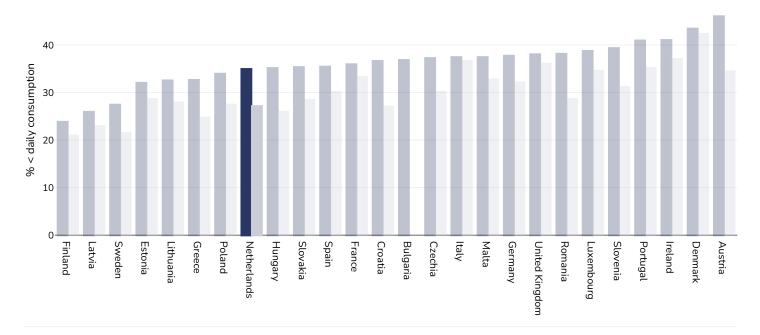
Estimated per-capita fruit intake (g/day)



Prevalence of less than daily fruit consumption

Children, 2014





Survey Measured type:

References:

Global School-based Student Health Surveys. Beal et al (2019). Global Patterns of Adolescent Fruit, Vegetable, Carbonated Soft Drink, and Fast-food consumption: A meta-analysis of global school-based student health surveys. Food and Nutrition Bulletin. https://doi.org/10.1177/0379572119848287. Sourced from Food Systems Dashboard

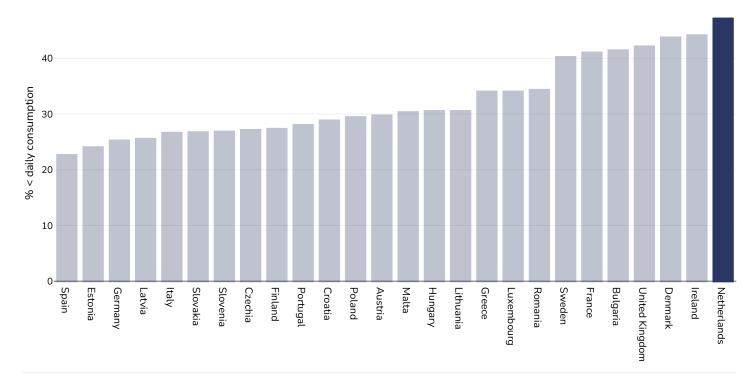
http://www.foodsystemsdashboard.org/food-system

Definitions: Prevalence of less-than-daily fruit consumption (% less-than-daily fruit consumption)



Prevalence of less than daily vegetable consumption

Children, 2014



Survey Measured

type:

Age: 12-17

References:

Beal et al. (2019). Global Patterns of Adolescent Fruit, Vegetable, Carbonated Soft Drink, and Fast-food consumption: A meta-analysis of global school-based student health surveys. Food and Nutrition Bulletin.

https://doi.org/10.1177/0379572119848287 sourced from Food Systems Dashboard

http://www.foodsystemsdashboard.org/food-system

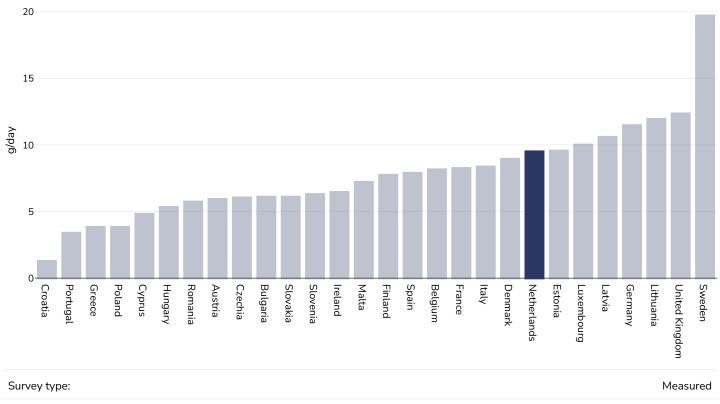
Definitions:

Prevalence of less-than-daily vegetable consumption (% less-than-daily vegetable consumption)



Estimated per-capita processed meat intake

Adults, 2017



Survey type: Measured

Age: 25+

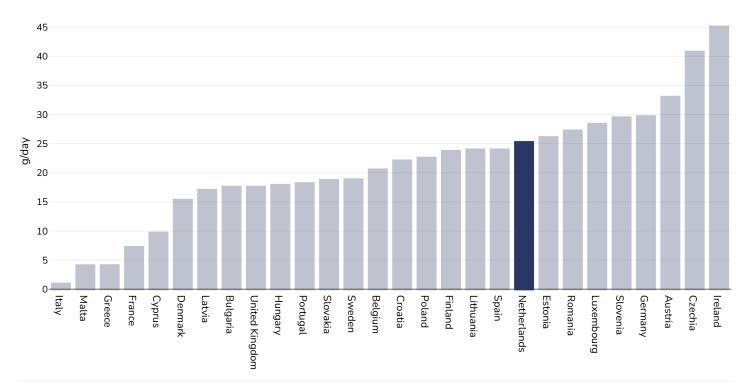
References: Global Burden of Disease, the Institute for Health Metrics and Evaluation http://ghdx.healthdata.org/

Definitions: Estimated per-capita processed meat intake (g per day)



Estimated per capita whole grains intake

Adults, 2017

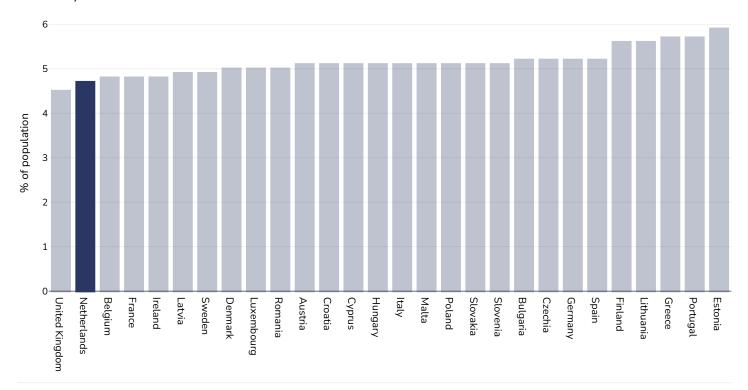


Survey type:	Measured
Age:	25+
References:	Global Burden of Disease, the Institute for Health Metrics and Evaluation http://ghdx.healthdata.org/
Definitions:	Estimated per-capita whole grains intake (g/day)



Mental health - depression disorders

Adults, 2015



References:

Prevalence data from Global Burden of Disease study 2015 (http://ghdx.healthdata.org) published in: Depression and Other Common Mental Disorders: Global Health Estimates. Geneva: World Health Organization; 2017. Licence: CC BY-NC-SA 3.0 IGO.

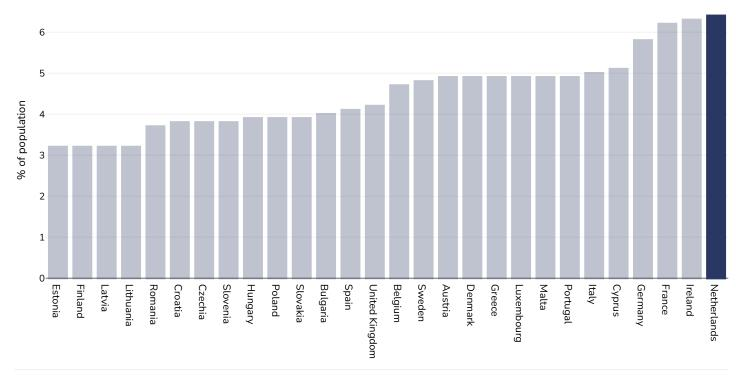
Definitions:

% of population with depression disorders



Mental health - anxiety disorders

Adults, 2015



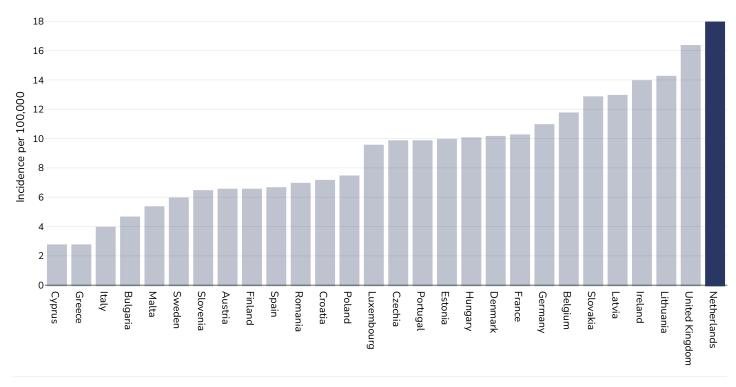
References: Prevalence data from Global Burden of Disease study 2015 (http://ghdx.healthdata.org) published in: Depression and Other Common Mental Disorders: Global Health Estimates. Geneva: World Health Organization; 2017. Licence: CC BY-NC-SA 3.0 IGO.

Definitions: % of population with anxiety disorders



Oesophageal cancer

Men, 2020



Age: 20+

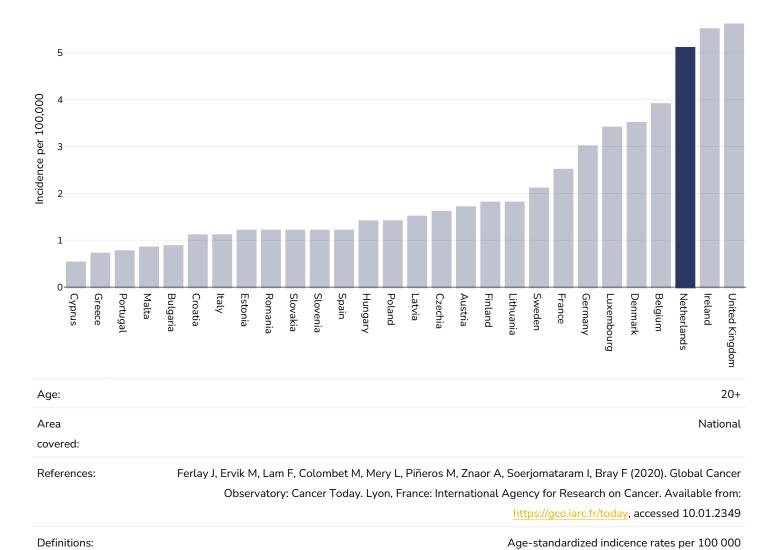
Area National covered:

References:

Ferlay J, Ervik M, Lam F, Colombet M, Mery L, Piñeros M, Znaor A, Soerjomataram I, Bray F (2020). Global Cancer Observatory: Cancer Today. Lyon, France: International Agency for Research on Cancer. Available from:

https://gco.iarc.fr/today, accessed 10.01.2349

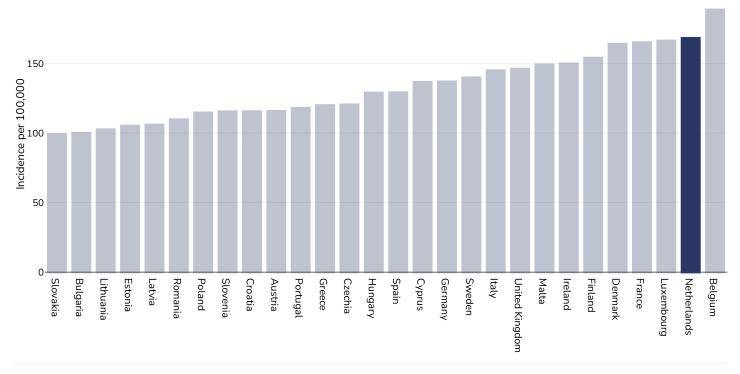






Breast cancer

Women, 2020



Age: 20+

Area National covered:

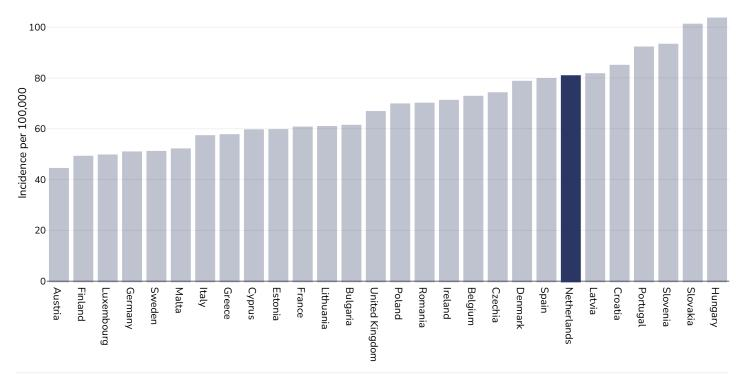
References:

Ferlay J, Ervik M, Lam F, Colombet M, Mery L, Piñeros M, Znaor A, Soerjomataram I, Bray F (2020). Global Cancer Observatory: Cancer Today. Lyon, France: International Agency for Research on Cancer. Available from: https://gco.iarc.fr/today, accessed 10.01.2349



Colorectal cancer

Men, 2020



Age: 20+

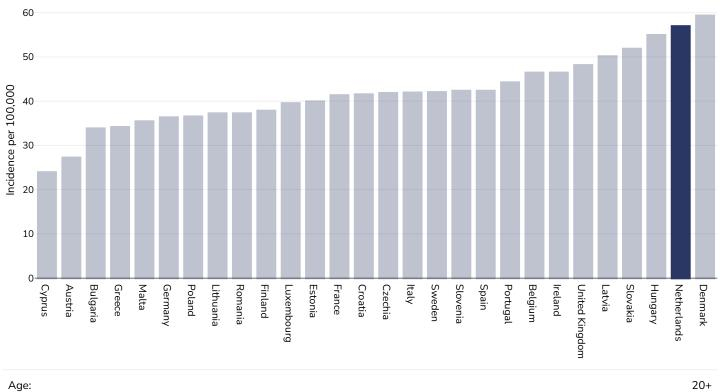
Area National covered:

References:

Ferlay J, Ervik M, Lam F, Colombet M, Mery L, Piñeros M, Znaor A, Soerjomataram I, Bray F (2020). Global Cancer Observatory: Cancer Today. Lyon, France: International Agency for Research on Cancer. Available from:

https://gco.iarc.fr/today, accessed 10.01.2349





National Area

covered:

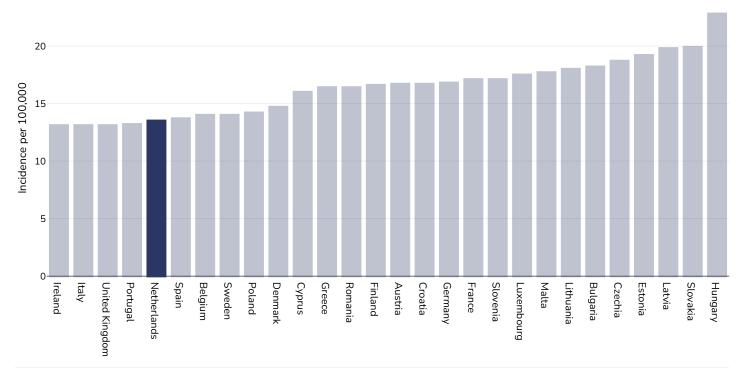
Ferlay J, Ervik M, Lam F, Colombet M, Mery L, Piñeros M, Znaor A, Soerjomataram I, Bray F (2020). Global Cancer References: Observatory: Cancer Today. Lyon, France: International Agency for Research on Cancer. Available from:

https://gco.iarc.fr/today, accessed 10.01.2349



Pancreatic cancer

Men, 2020



Age: 20+

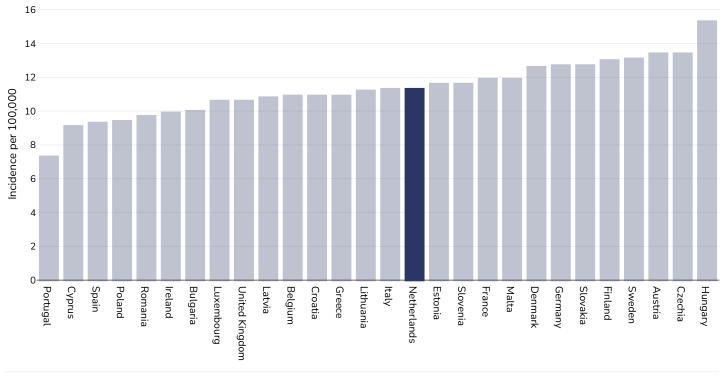
Area National covered:

References:

Ferlay J, Ervik M, Lam F, Colombet M, Mery L, Piñeros M, Znaor A, Soerjomataram I, Bray F (2020). Global Cancer Observatory: Cancer Today. Lyon, France: International Agency for Research on Cancer. Available from:

https://gco.iarc.fr/today, accessed 10.01.2349





Age: 20+

Area National

covered:

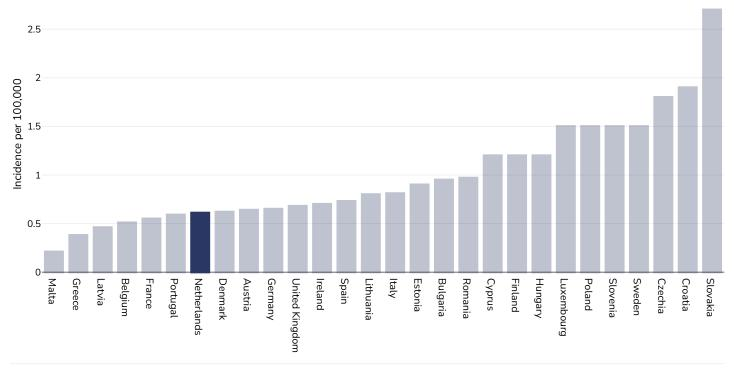
References: Ferlay J, Ervik M, Lam F, Colombet M, Mery L, Piñeros M, Znaor A, Soerjomataram I, Bray F (2020). Global Cancer Observatory: Cancer Today. Lyon, France: International Agency for Research on Cancer. Available from:

https://gco.iarc.fr/today, accessed 10.01.2349



Gallbladder cancer

Men, 2020



Age: 20+

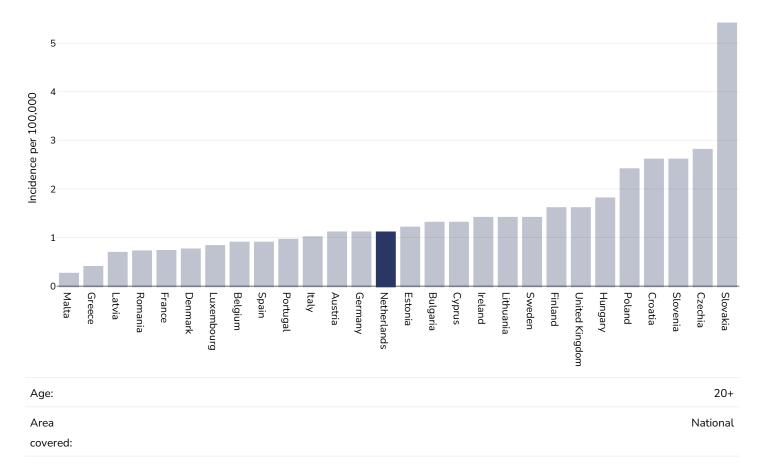
Area National covered:

References:

Ferlay J, Ervik M, Lam F, Colombet M, Mery L, Piñeros M, Znaor A, Soerjomataram I, Bray F (2020). Global Cancer Observatory: Cancer Today. Lyon, France: International Agency for Research on Cancer. Available from:

https://gco.iarc.fr/today, accessed 10.01.2349





References:

Ferlay J, Ervik M, Lam F, Colombet M, Mery L, Piñeros M, Znaor A, Soerjomataram I, Bray F (2020). Global Cancer Observatory: Cancer Today. Lyon, France: International Agency for Research on Cancer. Available from:

https://gco.iarc.fr/today, accessed 10.01.2349

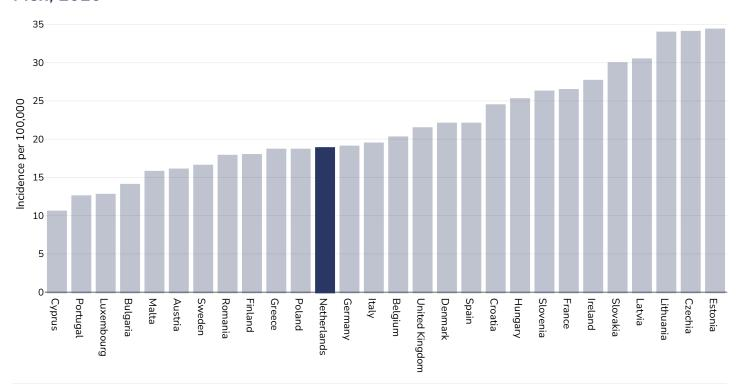
Definitions:

Age-standardized indicence rates per 100 000



Kidney cancer

Men, 2020



Age: 20+

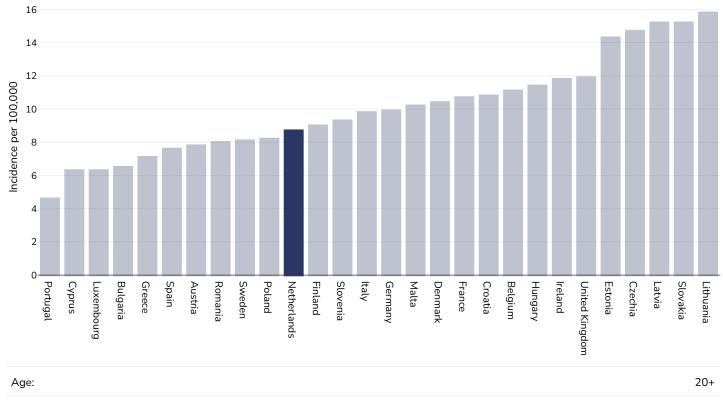
Area National covered:

References:

Ferlay J, Ervik M, Lam F, Colombet M, Mery L, Piñeros M, Znaor A, Soerjomataram I, Bray F (2020). Global Cancer Observatory: Cancer Today. Lyon, France: International Agency for Research on Cancer. Available from:

https://gco.iarc.fr/today, accessed 10.01.2349





Area National

covered:

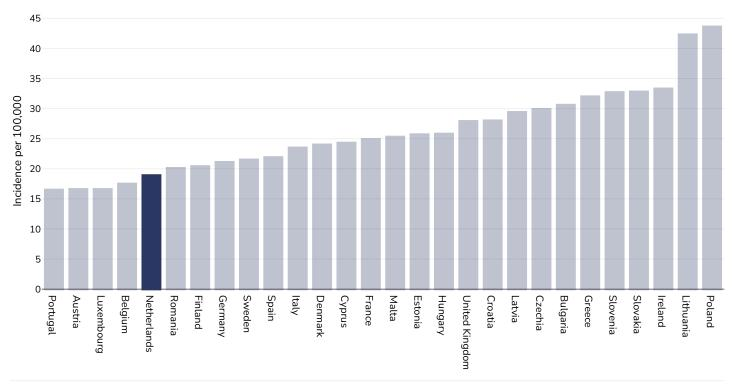
References: Ferlay J, Ervik M, Lam F, Colombet M, Mery L, Piñeros M, Znaor A, Soerjomataram I, Bray F (2020). Global Cancer Observatory: Cancer Today. Lyon, France: International Agency for Research on Cancer. Available from:

https://gco.iarc.fr/today, accessed 10.01.2349



Cancer of the uterus

Women, 2020



Age: 20+

Area National covered:

References:

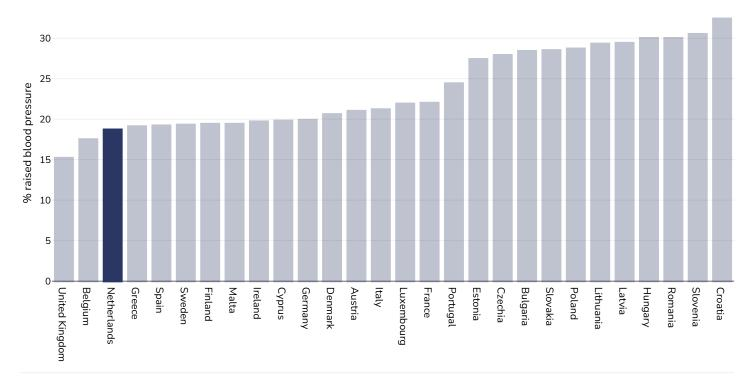
Ferlay J, Ervik M, Lam F, Colombet M, Mery L, Piñeros M, Znaor A, Soerjomataram I, Bray F (2020). Global Cancer Observatory: Cancer Today. Lyon, France: International Agency for Research on Cancer. Available from:

https://gco.iarc.fr/today, accessed 10.01.2349



Raised blood pressure

Adults, 2015



References:

Global Health Observatory data repository, World Health Organisation,

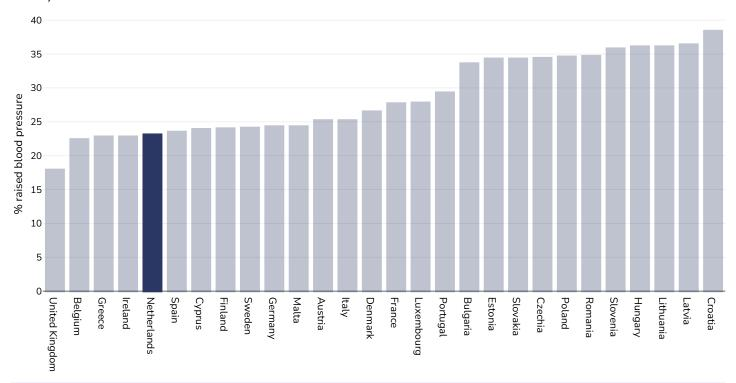
http://apps.who.int/gho/data/node.main.A875?lang=en

Definitions:

Age Standardised estimated % Raised blood pressure 2015 (SBP>=140 OR DBP>=90).



Men, 2015



References:

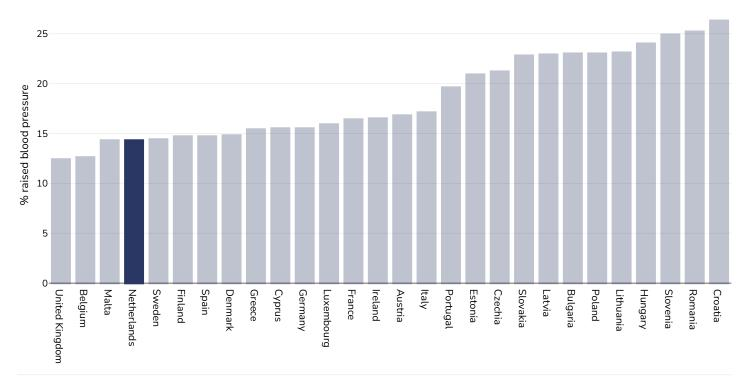
Global Health Observatory data repository, World Health Organisation,

http://apps.who.int/gho/data/node.main.A875?lang=en

Definitions:

Age Standardised estimated % Raised blood pressure 2015 (SBP>=140 OR DBP>=90).





References:

Global Health Observatory data repository, World Health Organisation,

http://apps.who.int/gho/data/node.main.A875?lang=en

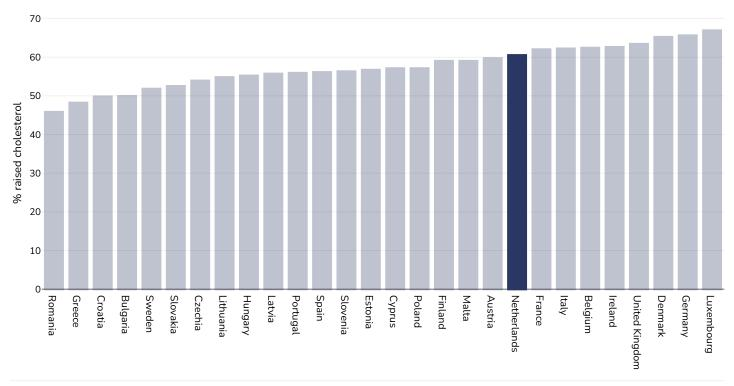
Definitions:

Age Standardised estimated % Raised blood pressure 2015 (SBP>=140 OR DBP>=90).



Raised cholesterol

Adults, 2008



References:

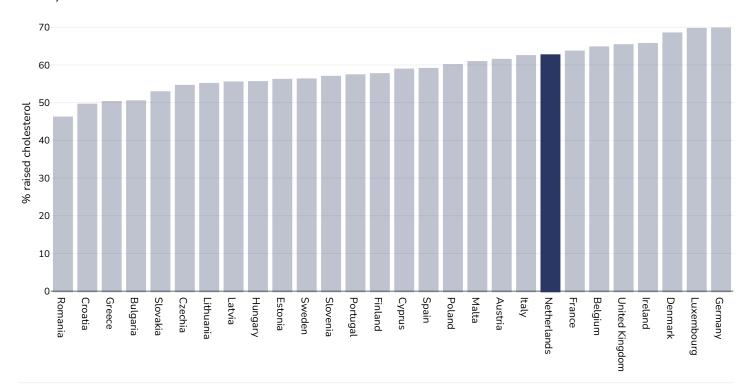
Global Health Observatory data repository, World Health Organisation, http://apps.who.int/gho/data/node.main.A885

Definitions:

% Raised total cholesterol (>= 5.0 mmol/L) (age-standardized estimate).



Men, 2008

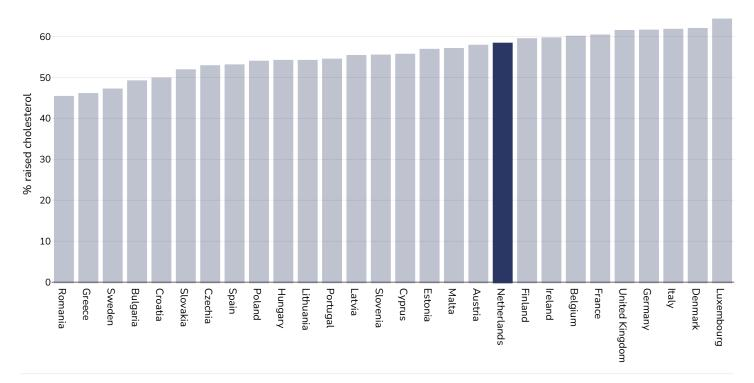


References: Global Health Observatory data repository, World Health Organisation, http://apps.who.int/gho/data/node.main.A885

Definitions:

% Raised total cholesterol (>= 5.0 mmol/L) (age-standardized estimate).





References: Global Health Observatory data repository, World Health Organisation, http://apps.who.int/gho/data/node.main.A885

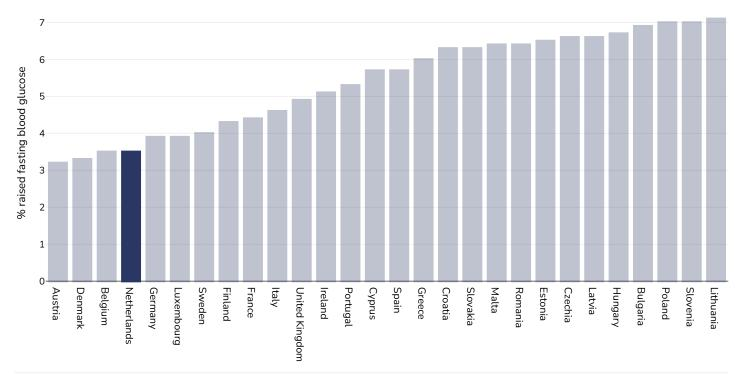
Definitions:

% Raised total cholesterol (>= 5.0 mmol/L) (age-standardized estimate).



Raised fasting blood glucose

Men, 2014



References:

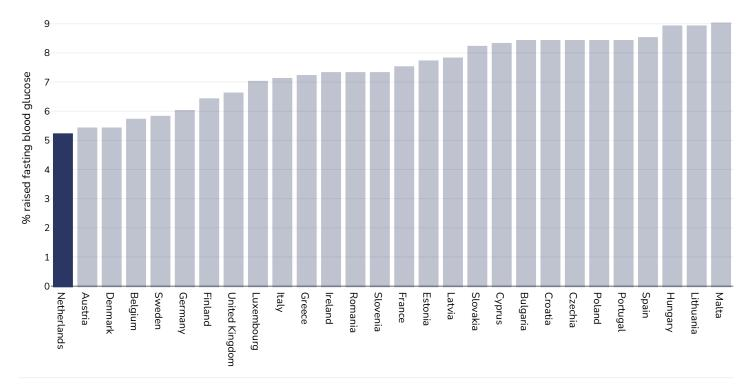
Global Health Observatory data repository, World Health Organisation,

http://apps.who.int/gho/data/node.main.A869?lang=en

Definitions:

Age Standardised % raised fasting blood glucose (>= 7.0 mmol/L or on medication).





References:

Global Health Observatory data repository, World Health Organisation,

http://apps.who.int/gho/data/node.main.A869?lang=en

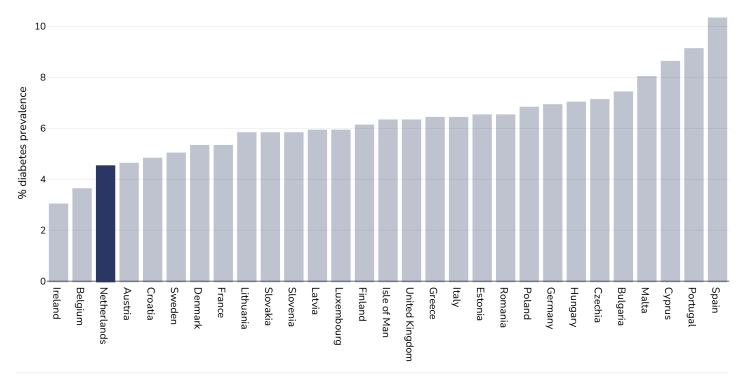
Definitions:

Age Standardised % raised fasting blood glucose (>= 7.0 mmol/L or on medication).



Diabetes prevalence

Adults, 2021



Age: 20-79

Area National

covered:

References: Reproduced with kind permission International Diabetes Federation. IDF Diabetes Atlas, 10th edn. Brussels,

Belgium:International Diabetes Federation, 2021. http://www.diabetesatlas.org

Detgluin.international Diabetes 1 ederation, 2021. http://www.diabetesattas.org

Definitions: Age-adjusted comparative prevalence of diabetes, %




Contextual factors

Disclaimer: These contextual factors should be interpreted with care. Results are updated as regularly as possible and use very specific criteria. The criteria used and full definitions are available for download at the bottom of this page.



Labelling







Regulation and marketing

Are there fiscal policies on unhealthy products? Tax on unhealthy foods? Tax on unhealthy drinks? Are there fiscal policies on healthy products? Subsidy on fruits? Subsidy on regetables? Subsidy on either healthy products? Subsidy on ather healthy products? Mandatory limit or ban of trans fat (all settings)? Mandatory limit or ban of trans fats in place (all settings)? Whandatory limit or phos in place (all settings)? Are there any mandatory policies/marketing restrictions on the promotion of unhealthy food/drinks to children? Mandatory restriction on broadcast media? Voluntary policies/marketing restrictions on the promotion of unhealthy food/drinks to children? Are there any mandatory standards for food in schools? Are there any mandatory nutrient limits in any manufactured food products? Vulrition standards for public sector procurement?		
Tax on unhealthy drinks? Are there fiscal policies on healthy products? Subsidy on fruits? Subsidy on vegetables? Subsidy on other healthy products? Mandatory limit or ban of trans fat (all settings)? Mandatory limit of trans fats in place (all settings)? Mandatory limit of trans fats in place (all settings)? Are there any mandatory policies/marketing restrictions on the promotion of unhealthy food/drinks to children? Mandatory restriction on horoadcast media? Mandatory restriction on non-broadcast media? Are there mandatory standards for food in schools? Are there any mandatory nutrient limits in any manufactured food products?	Are there fiscal policies on unhealthy products?	X
Are there fiscal policies on healthy products? Subsidy on fruits? Subsidy on vegetables? Subsidy on other healthy products? Mandatory limit or ban of trans fat (all settings)? Mandatory limit of trans fats in place (all settings)? Mandatory limit of trans fats in place (all settings)? Are there any mandatory policies/marketing restrictions on the promotion of unhealthy food/drinks to children? Mandatory restriction on broadcast media? Mandatory restriction on non-broadcast media? Are there mandatory standards for food in schools? Are there any mandatory nutrient limits in any manufactured food products?	Tax on unhealthy foods?	X
Subsidy on ruits? Subsidy on vegetables? Subsidy on other healthy products? Mandatory limit or ban of trans fat (all settings)? Mandatory limit of trans fats in place (all settings)? Mandatory limit of trans fats in place (all settings)? Are there any mandatory policies/marketing restrictions on the promotion of unhealthy food/drinks to children? Mandatory restriction on broadcast media? Mandatory restriction on non-broadcast media? Voluntary policies/marketing restrictions on the promotion of unhealthy food/drinks to children? Are there mandatory standards for food in schools? Are there any mandatory nutrient limits in any manufactured food products?	Tax on unhealthy drinks?	X
Subsidy on vegetables? Subsidy on other healthy products? Mandatory limit or ban of trans fat (all settings)? Mandatory limit of trans fats in place (all settings)? Are there any mandatory policies/marketing restrictions on the promotion of unhealthy food/drinks to children? Mandatory restriction on broadcast media? Mandatory restriction on non-broadcast media? Voluntary policies/marketing restrictions of unhealthy food/drinks to children? Are there any mandatory standards for food in schools? Are there any mandatory nutrient limits in any manufactured food products?	Are there fiscal policies on healthy products?	X
Subsidy on other healthy products? Mandatory limit or ban of trans fat (all settings)? Mandatory limit of trans fats in place (all settings)? Ban on trans-fats or phos in place (all settings)? Are there any mandatory policies/marketing restrictions on the promotion of unhealthy food/drinks to children? Mandatory restriction on broadcast media? Mandatory restriction on non-broadcast media? Voluntary policies/marketing restrictions on the promotion of unhealthy food/drinks to children? Are there mandatory standards for food in schools? Are there any mandatory nutrient limits in any manufactured food products?	Subsidy on fruits?	×
Mandatory limit or ban of trans fat (all settings)? Mandatory limit of trans fats in place (all settings)? Ban on trans-fats or phos in place (all settings)? Are there any mandatory policies/marketing restrictions on the promotion of unhealthy food/drinks to children? Mandatory restriction on broadcast media? Mandatory restriction on non-broadcast media? Voluntary policies/marketing restrictions on the promotion of unhealthy food/drinks to children? Are there mandatory standards for food in schools? Are there any mandatory nutrient limits in any manufactured food products?	Subsidy on vegetables?	×
Mandatory limit of trans fats in place (all settings)? Ban on trans-fats or phos in place (all settings)? Are there any mandatory policies/marketing restrictions on the promotion of unhealthy food/drinks to children? Mandatory restriction on broadcast media? Mandatory restriction on non-broadcast media? Voluntary policies/marketing restrictions on the promotion of unhealthy food/drinks to children? Are there mandatory standards for food in schools? Are there any mandatory nutrient limits in any manufactured food products?	Subsidy on other healthy products?	X
Ban on trans-fats or phos in place (all settings)? Are there any mandatory policies/marketing restrictions on the promotion of unhealthy food/drinks to children? Mandatory restriction on broadcast media? Mandatory restriction on non-broadcast media? Voluntary policies/marketing restrictions on the promotion of unhealthy food/drinks to children? Are there mandatory standards for food in schools? Are there any mandatory nutrient limits in any manufactured food products?	Mandatory limit or ban of trans fat (all settings)?	~
Are there any mandatory policies/marketing restrictions on the promotion of unhealthy food/drinks to children? Mandatory restriction on broadcast media? Mandatory restriction on non-broadcast media? Voluntary policies/marketing restrictions on the promotion of unhealthy food/drinks to children? Are there mandatory standards for food in schools? Are there any mandatory nutrient limits in any manufactured food products?	Mandatory limit of trans fats in place (all settings)?	~
children? Mandatory restriction on broadcast media? Mandatory restriction on non-broadcast media? Voluntary policies/marketing restrictions on the promotion of unhealthy food/drinks to children? Are there mandatory standards for food in schools? Are there any mandatory nutrient limits in any manufactured food products?	Ban on trans-fats or phos in place (all settings)?	×
Mandatory restriction on non-broadcast media? Voluntary policies/marketing restrictions on the promotion of unhealthy food/drinks to children? Are there mandatory standards for food in schools? Are there any mandatory nutrient limits in any manufactured food products?		X
Voluntary policies/marketing restrictions on the promotion of unhealthy food/drinks to children? Are there mandatory standards for food in schools? Are there any mandatory nutrient limits in any manufactured food products?	Mandatory restriction on broadcast media?	×
Are there mandatory standards for food in schools? Are there any mandatory nutrient limits in any manufactured food products?	Mandatory restriction on non-broadcast media?	×
Are there any mandatory nutrient limits in any manufactured food products?	Voluntary policies/marketing restrictions on the promotion of unhealthy food/drinks to children?	~
	Are there mandatory standards for food in schools?	X
Nutrition standards for public sector procurement?	Are there any mandatory nutrient limits in any manufactured food products?	~
	Nutrition standards for public sector procurement?	~





Political will and support

National obesity strategy or nutrition and physical activity national strategy?	/
National obesity strategy?	~
National childhood obesity strategy?	×
Comprehensive nutrition strategy?	~
Comprehensive physical activity strategy?	~
Evidence-based dietary guidelines and/or RDAs?	~
National target(s) on reducing obesity?	~
Guidelines/policy on obesity treatment?	~
Promotion of breastfeeding?	~
Monitoring and surveillance	
Monitoring of the prevalence and incidence for the main obesity-related NCDs and risk factors?	~
Within 5 years?	~
Governance and resource	
Multi-sectoral national co-ordination mechanism for obesity or nutrition (including obesity)?	~
Key	
Present Present Incoming Absent ? Unknown	1
(voluntary)	

Last updated April 4, 2024

PDF created on May 27, 2024