

# Malaysia



Country report card - under-5s

This report card contains the latest data available on the Global Obesity Observatory on overweight and obesity for children under 5. Where available, data on common and relevant obesity drivers and comorbidities are also presented.

View the latest version of this report on the Global Obesity Observatory at <a href="https://data.worldobesity.org/country/malaysia-130/">https://data.worldobesity.org/country/malaysia-130/</a>.



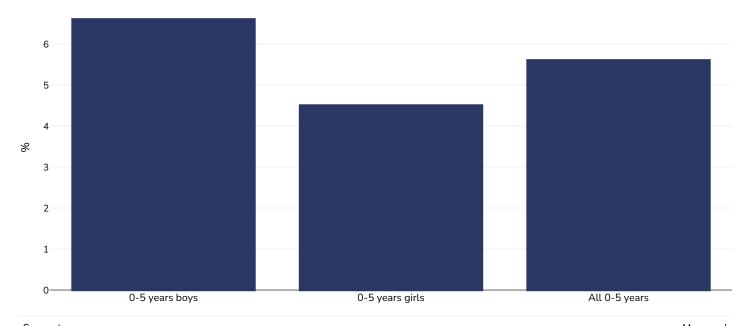
| Contents                                   | Page |
|--|------|
| Obesity prevalence                         | 3    |
| Overweight/obesity by education            | 4    |
| Overweight/obesity by region               | 5    |
| Overweight/obesity by socio-economic group | 6    |
| Overweight/obesity by ethnicity            | 7    |
| % Infants exclusively breastfed 0-5 months | 8    |



## **Obesity prevalence**

## 0-5 years, 2022

Overweight or obesity



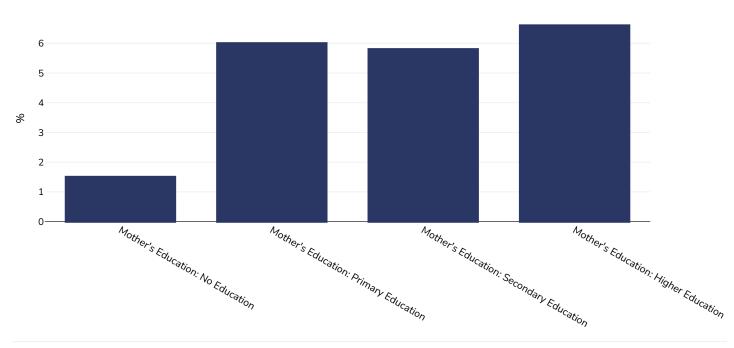
| Survey type:  | Measured   |
|---------------|--|
| Age:          | 0-5  |
| Sample size:  | 16790  |
| Area covered: | National   |
| References:   | Institute for Public Health (IPH) 2023. Technical Report National Health and Morbidity Survey (NHMS) 2022: Maternal and Child Health, Malaysia <a href="https://iku.gov.my/images/teknikal-report/trnhmsmch2022v2.pdf">https://iku.gov.my/images/teknikal-report/trnhmsmch2022v2.pdf</a> |
| Definitions:  | Overweight was defined as children's weight-for height more than 2 SD of the WHO Child growth standards median   |
| Cutoffs:      | =>+2SD   |



## Overweight/obesity by education

#### 0-5 years, 2016





References:

Other: Malaysia National Health and Morbidity Survey 2016

Notes:

UNICEF/WHO/World Bank Joint Child Malnutrition Estimates Expanded Database: Overweight (Survey Estimates), May 2023, New York.

For more information about the methodology, please consult <a href="https://data.unicef.org/resources/jme-2023-country-consultations/">https://data.unicef.org/resources/jme-2023-country-consultations/</a>
Percentage of children under 5 years of age falling above 2 standard deviations (moderate and severe) from the median weight-forheight of the reference population.

Definitions: =>+2SD

=>+2SD



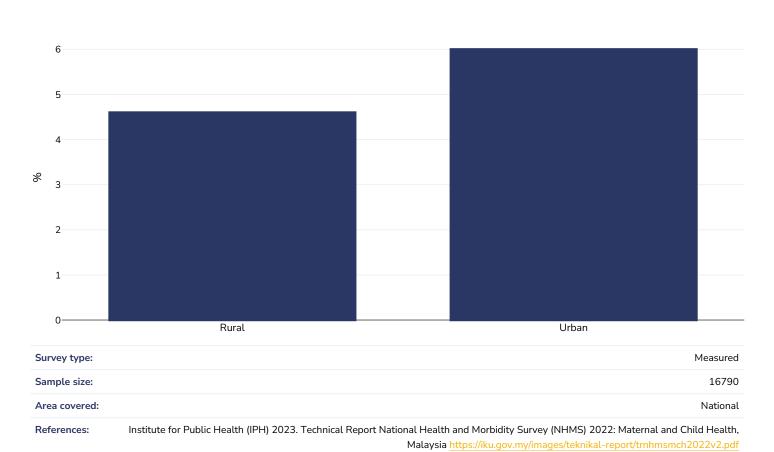
## Overweight/obesity by region

#### 0-5 years, 2022

**Definitions:** 

**Cutoffs:** 

Overweight or obesity



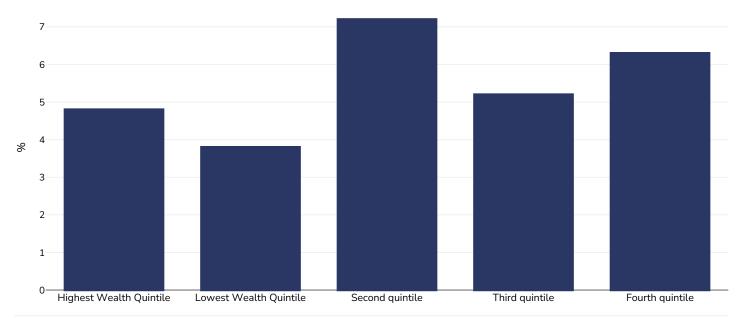
Overweight was defined as children's weight-for height more than 2 SD of the WHO Child growth standards median



## Overweight/obesity by socio-economic group

#### 0-5 years, 2019

Overweight or obesity



Sample size: 2272206

References:

Other: Malaysia National Health and Morbidity Survey (NHMS) 2019

Notes:

UNICEF/WHO/World Bank Joint Child Malnutrition Estimates Expanded Database: Overweight (Survey Estimates), May 2023, New York.

For more information about the methodology, please consult <a href="https://data.unicef.org/resources/jme-2023-country-consultations/">https://data.unicef.org/resources/jme-2023-country-consultations/</a>
Percentage of children under 5 years of age falling above 2 standard deviations (moderate and severe) from the median weight-forheight of the reference population.

Definitions: =>+2SD

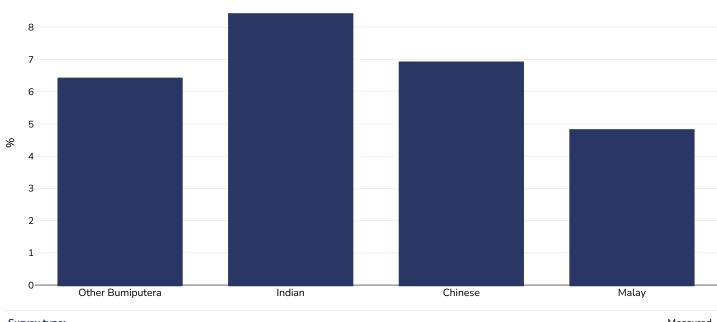


## Overweight/obesity by ethnicity

Ethnic groups are as defined by publication of origin and are not as defined by WOF. In some instances ethnicity is conflated with nationality and/or race.

#### 0-5 years, 2022

Overweight or obesity

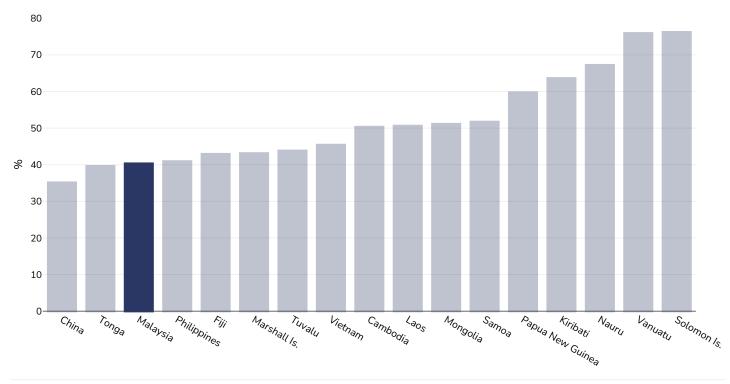


| Survey type:  | Measured   |
|---------------|--|
| Sample size:  | 16790  |
| Area covered: | National   |
| References:   | Institute for Public Health (IPH) 2023. Technical Report National Health and Morbidity Survey (NHMS) 2022: Maternal and Child Health, Malaysia <a href="https://iku.gov.my/images/teknikal-report/trnhmsmch2022v2.pdf">https://iku.gov.my/images/teknikal-report/trnhmsmch2022v2.pdf</a> |
| Definitions:  | Overweight was defined as children's weight-for height more than 2 SD of the WHO Child growth standards median   |
| Cutoffs:      | =>+2SD   |



## % Infants exclusively breastfed 0-5 months

#### 0-5 years, 2007-2023



References:

Malaysia National Health and Morbidity Survey 2016

Notes:

Full details are available. Original citation United Nations Children's Fund, Division of Data, Analysis, Planning and Monitoring (2023).

Global UNICEF Global Databases: Infant and Young Child Feeding: Exclusive breastfeeding, New York, October 2023.

PDF created on July 18, 2025