

Report card Latvia



Contents	Page
Obesity prevalence	2
Trend: % Children living with obesity, 2007-2020	4
Trend: % Adults living with obesity, 2000-2019	6
Trend: % Adults living with overweight or obesity, 2000-2019	8
Overweight/obesity by age and education	10
Overweight/obesity by education	13
Overweight/obesity by age	14
Overweight/obesity by region	16
Overweight/obesity by age and region	18
Overweight/obesity by age and socio-economic group	20
Overweight/obesity by socio-economic group	23
Overweight/obesity by age and limited activity	26
Insufficient physical activity	29
Sugar consumption	35
Estimated per capita sugar sweetened beverages intake	36
Prevalence of at least daily carbonated soft drink consumption	37
Prevalence of confectionery consumption	38
Prevalence of sweet/savoury snack consumption	39
Estimated per capita fruit intake	40
Prevalence of less than daily fruit consumption	41
Prevalence of less than daily vegetable consumption	42
Estimated per-capita processed meat intake	43
Estimated per capita whole grains intake	44
Mental health - depression disorders	45
Mental health - anxiety disorders	46
Oesophageal cancer	47
Breast cancer	49
Colorectal cancer	50
Pancreatic cancer	52
Gallbladder cancer	54
Kidney cancer	56
Cancer of the uterus	58
Raised blood pressure	59
Raised cholesterol	62
Raised fasting blood glucose	65
Diabetes prevalence	67
Contextual factors	68

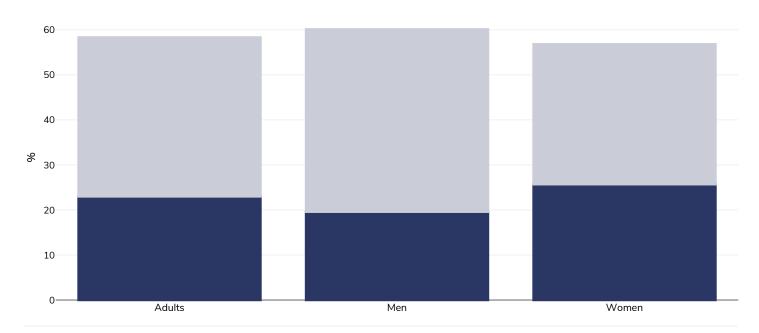


Obesity prevalence

Adults, 2019

References:





Survey type: Self-reported

Age: 18+

Area covered: National

https://data.stat.gov.lv/pxweb/en/OSP_OD_OSP_OD_apsekojumi_vesel_ap/VEA070.px/. Last accessed: 10.06.21.

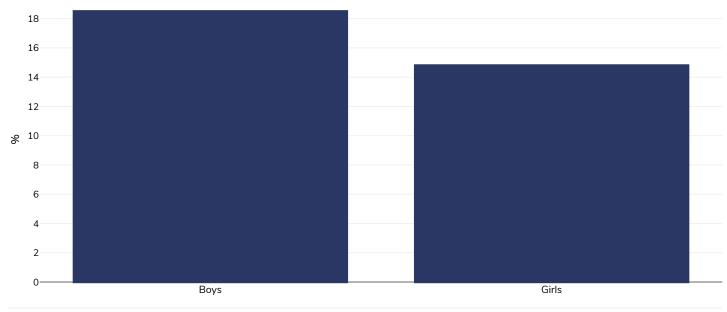
Official Statistics Latvia. EHIS 2019 results. Available at:

Notes: Participant numbers currently not available. Data from EHIS: representative sample will be ensured.



Children, 2018

Overweight or obesity

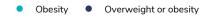


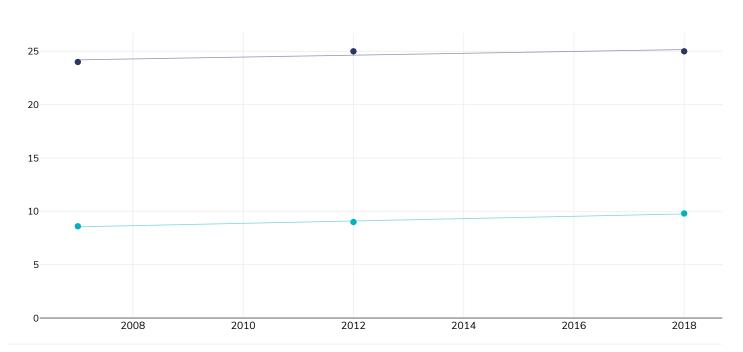
Survey type:	Self-reported
Age:	11-15
Sample size:	4396
Area covered:	National
References:	Oja, L., SlapšinskaitÄ , A., Piksööt, J. and Šmigelskas, K., 2020. Baltic Adolescents' Health Behaviour: An International Comparison. International Journal of Environmental Research and Public Health, 17(22), p.8609.
Cutoffs:	IOTF



% Children living with obesity, 2007-2020

Boys





Survey type: Measured

References:

2007: Wijnhoven, T.M.A., van Raaij, J.M.A., Spinelli, A., Rito, A.I., Hovengen, R., Kunesova, M., Starc, G., Rutter, H., Sjöberg, A., Petrauskiene, A., O'Dwyer, U., Petrova, S., Farrugia Sant'Angelo, V., Wauters, M., Yngve, A., Rubana, I.-M. and Breda, J. (2013), WHO-COSI 2008: weight, height and BMI. Pediatric Obesity, 8: 79-97. https://doi.org/10.1111/j.2047-6310.2012.00090.x

2012: WORLD HEALTH ORGANIZATION. (2018). WHO European Childhood Obesity Surveillance Initiative: overweight and obesity among 6–9-year-old children. Available: http://www.euro.who.int/__data/assets/pdf_file/0010/378865/COSI-3.pdf?ua=1. Last accessed [Accessed 28th Aug 2018].

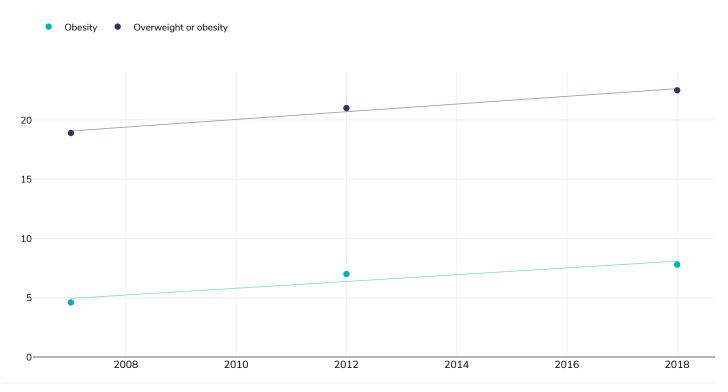
2018: Report on the fifth round of data collection, 2018–2020: WHO European Childhood Obesity Surveillance Initiative (COSI). Copenhagen: WHO Regional Office for Europe; 2022. Licence: CC BY-NC-SA 3.0 IGO.

Definitions: WHO 2007

Unless otherwise noted, overweight refers to a BMI between 25kg and 29.9kg/m², obesity refers to a BMI greater than 30kg/m².



Girls



Survey type: Measured

References:

2007: Wijnhoven, T.M.A., van Raaij, J.M.A., Spinelli, A., Rito, A.I., Hovengen, R., Kunesova, M., Starc, G., Rutter, H., Sjöberg, A., Petrauskiene, A., O'Dwyer, U., Petrova, S., Farrugia Sant'Angelo, V., Wauters, M., Yngve, A., Rubana, I.-M. and Breda, J. (2013), WHO-COSI 2008: weight, height and BMI. Pediatric Obesity, 8: 79-97. https://doi.org/10.1111/j.2047-6310.2012.00090.x

2012: WORLD HEALTH ORGANIZATION. (2018). WHO European Childhood Obesity Surveillance Initiative: overweight and obesity among 6–9-year-old children. Available: http://www.euro.who.int/_data/assets/pdf_file/0010/378865/COSI-3.pdf?ua=1. Last accessed [Accessed 28th Aug 2018].

2018: Report on the fifth round of data collection, 2018–2020: WHO European Childhood Obesity Surveillance Initiative (COSI). Copenhagen: WHO Regional Office for Europe; 2022. Licence: CC BY-NC-SA 3.0 IGO.

Definitions: WHO 2007

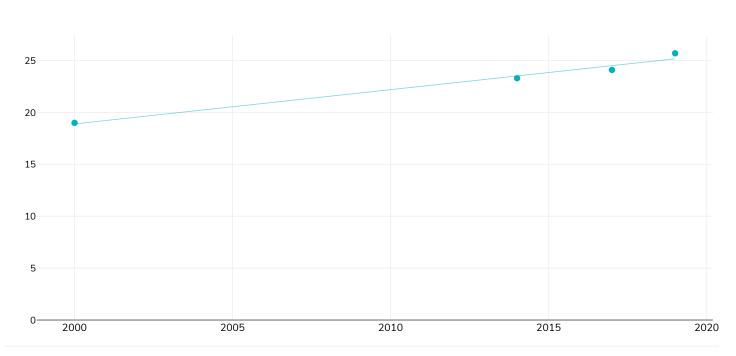
Unless otherwise noted, overweight refers to a BMI between 25kg and 29.9kg/m², obesity refers to a BMI greater than 30kg/m².



% Adults living with obesity, 2000-2019

Women

Obesity



Survey type: Self-reported

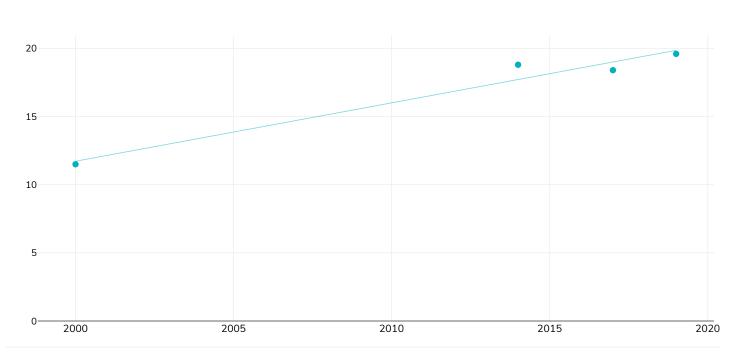
References:

For full details of references visit https://data.worldobesity.org/



Men





Survey type: Self-reported

References:

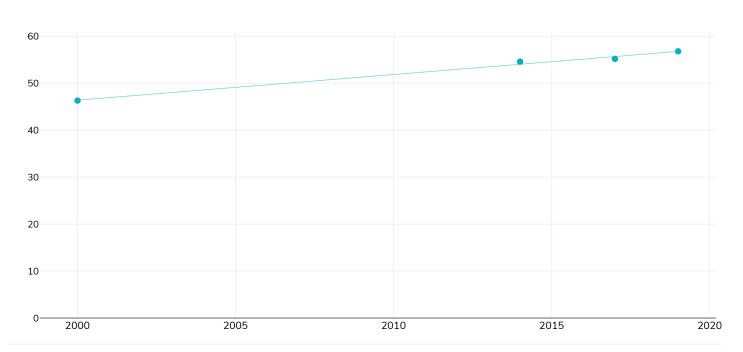
For full details of references visit https://data.worldobesity.org/



% Adults living with overweight or obesity, 2000-2019

Women

Overweight or obesity



Survey type: Self-reported

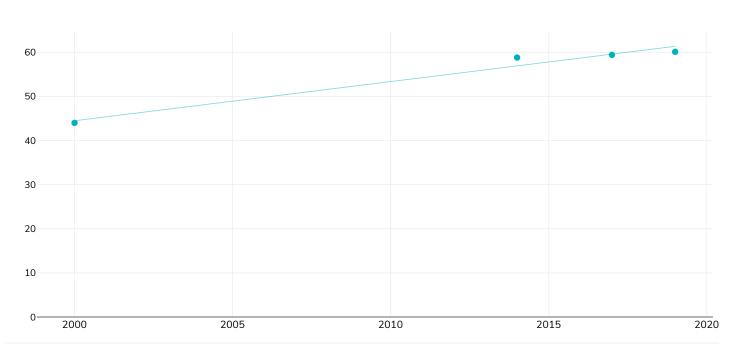
References:

For full details of references visit https://data.worldobesity.org/



Men

Overweight or obesity



Survey type: Self-reported

References:

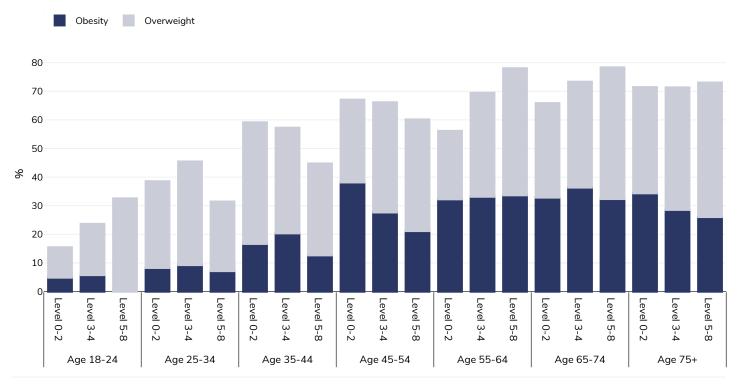
For full details of references visit https://data.worldobesity.org/



Overweight/obesity by age and education

Adults, 2019

Notes:



Survey type: Self-reported

Area covered: National

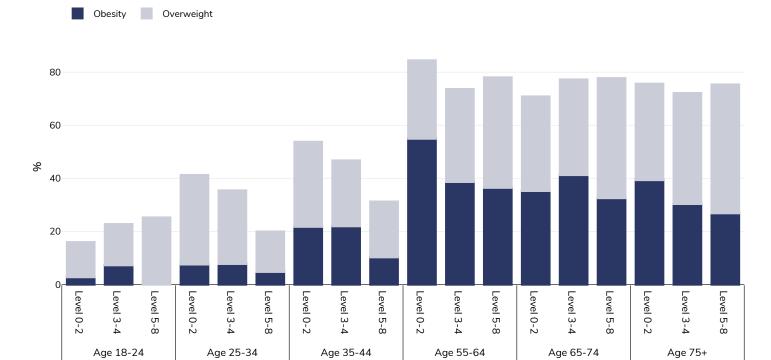
References: Eurostat 2019. Available at https://appsso.eurostat.ec.europa.eu/nui/show.do?dataset=hlth_ehis_bm1e&lang=en (last accessed 09.08.21).

,

NB. Some age ranges missing due to insufficient data to display by age & educational status



Women, 2019



Survey type: Self-reported

Area covered: National

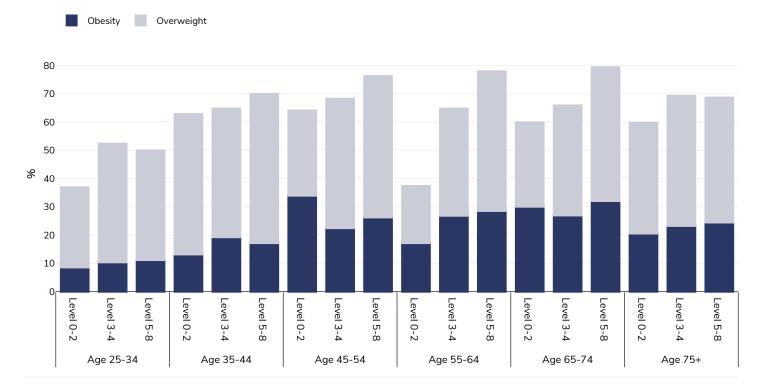
References: Eurostat 2019. Available at https://appsso.eurostat.ec.europa.eu/nui/show.do?dataset=hlth_ehis_bm1e&lang=en

(last accessed 09.08.21).

Notes: NB. Some age ranges missing due to insufficient data to display by age & educational status



Men, 2019



Survey type: Self-reported

Area covered: National

References: Eurostat 2019. Available at https://appsso.eurostat.ec.europa.eu/nui/show.do?dataset=hlth_ehis_bm1e&lang=en

(last accessed 09.08.21).

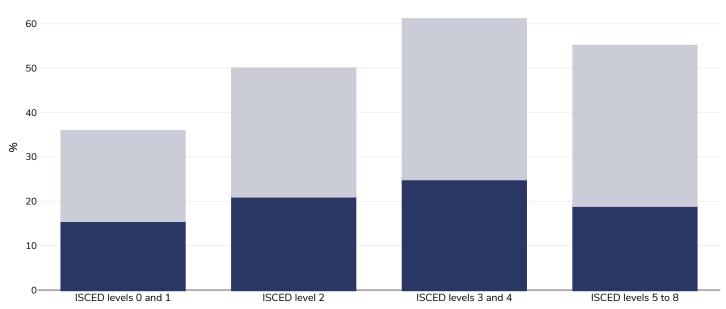
Notes: NB. Some age ranges missing due to insufficient data to display by age & educational status



Overweight/obesity by education

Adults, 2017



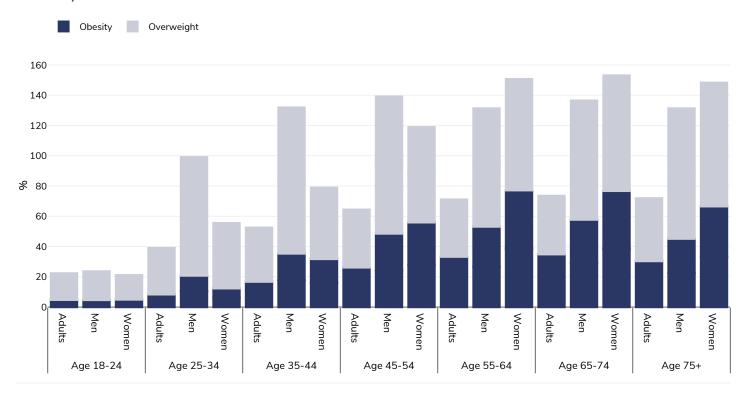


Survey type:	Self-reported
Age:	15+
Area covered:	National
References:	Official Statistics Latvia. EHIS 2019 results. Available at: https://data.stat.gov.lv/pxweb/en/OSP_OD/OSP_OD_apsekojumi_vesel_ap/VEA070.px/ . Last accessed: 10.06.21.
Notes:	Participant numbers currently not available. Data from EHIS: representative sample will be ensured.
Definitions:	ISDEC levels 0 and $1 = No$ formal education, less than primary or primary education, ISCED level $2 = Lower$ secondary education (basic education), ISCED levels 3 and $4 = General$ secondary education or professional secondary education, ISCED levels 5 to $8 = Higher$ education



Overweight/obesity by age

Adults, 2019



Survey type: Self-reported

Area covered: National

References: Official Statistics Latvia. EHIS 2019 results. Available at:

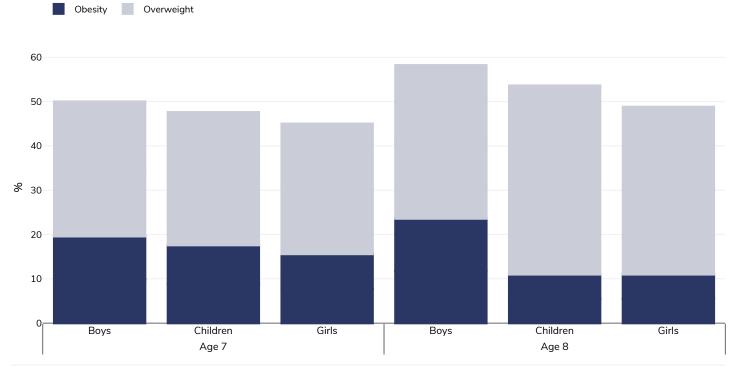
https://data.stat.gov.lv/pxweb/en/OSP_OD/OSP_OD_apsekojumi_vesel_ap/VEA070.px/. Last accessed: 10.06.21.

Notes: Participant numbers currently not available. Data from EHIS: representative sample will be ensured. Data for ages

15-24 missing.



Children, 2018-2020



Survey type:	Measured
Sample size:	5664
Area covered:	National
References:	Report on the fifth round of data collection, 2018–2020: WHO European Childhood Obesity Surveillance Initiative (COSI). Copenhagen: WHO Regional Office for Europe; 2022. Licence: CC BY-NC-SA 3.0 IGO.
Cutoffs:	WHO 2007

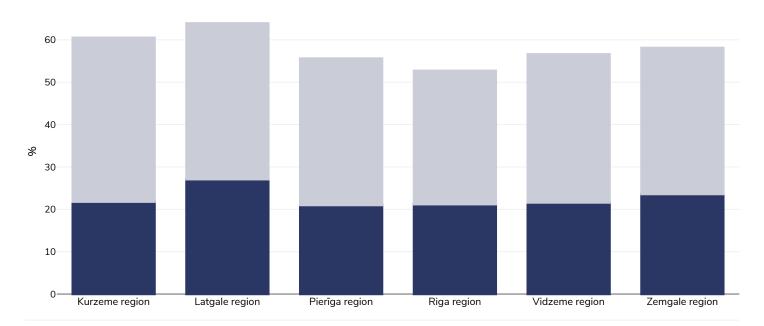


Overweight/obesity by region

Adults, 2019

Notes:





Survey type: Self-reported Age: 15+

Area covered: National

References: Official Statistics Latvia. EHIS 2019 results. Available at:

https://data.stat.gov.lv/pxweb/en/OSP_OD/OSP_OD_apsekojumi_vesel_ap/VEA070.px/. Last accessed: 10.06.21.

Unless otherwise noted, overweight refers to a BMI between 25kg and 29.9kg/m², obesity refers to a BMI greater than 30kg/m².

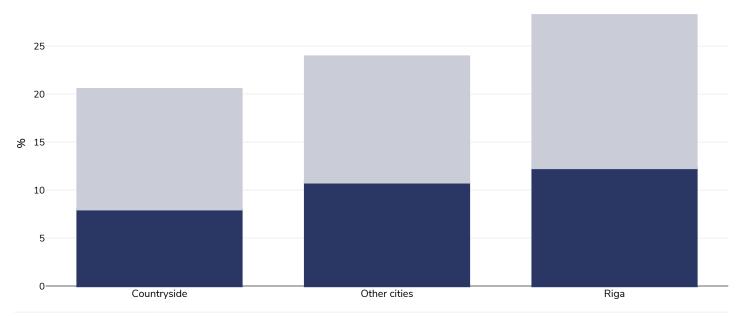
Participant numbers currently not available. Data from EHIS: representative sample will be ensured.



Children, 2010

Cutoffs:





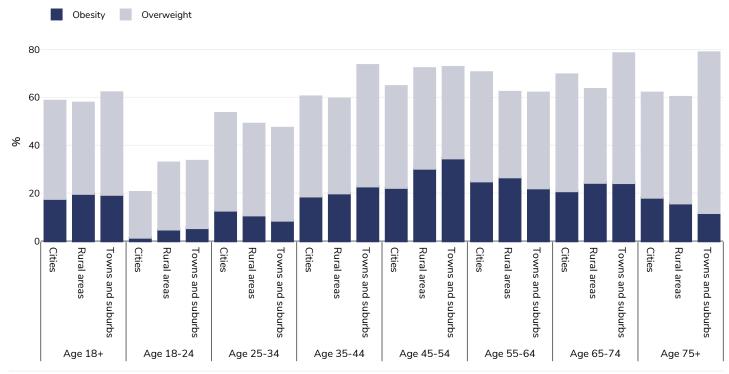
Survey type:	Self-reported
Age:	7
Area covered:	National
References:	Latvian Cosi Study: www.lm.gov.lv/upload/berns/bernu/akti/lmzino_280513_berni.doc (last accessed 25.8.15)
Notes:	WHO child BMI Cut-offs

WHO



Overweight/obesity by age and region

Men, 2014



Survey type:

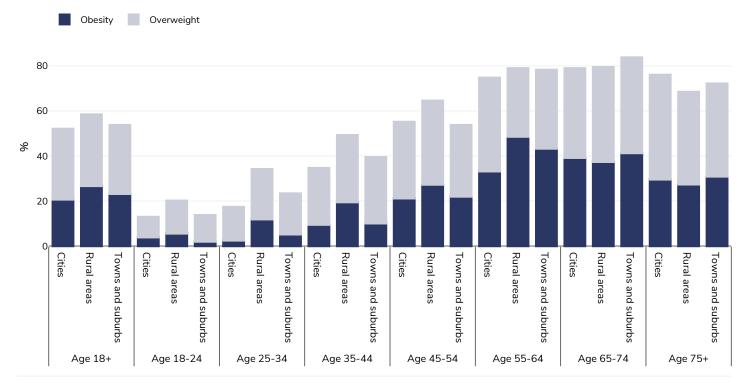
Area covered:

References:

Eurostat http://appsso.eurostat.ec.europa.eu/nui/show.do?dataset=hlth_ehis_bm1u&lang=en (last accessed 25.08.20)



Women, 2014



Survey type: Self-reported

Area covered: National

References:

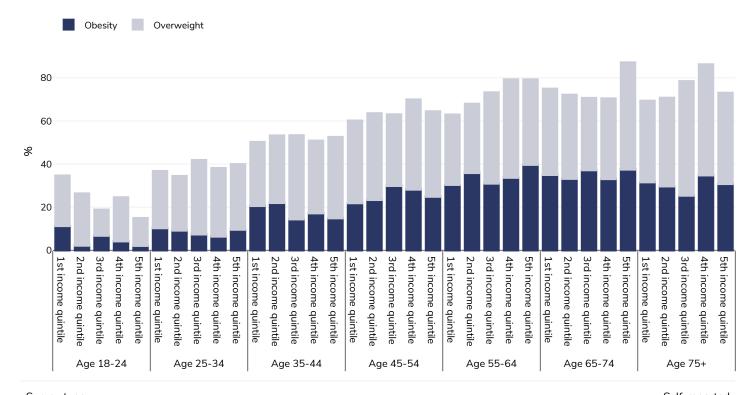
Eurostat http://appsso.eurostat.ec.europa.eu/nui/show.do?dataset=hlth_ehis_bm1u&lang=en (last accessed

25.08.20)



Overweight/obesity by age and socio-economic group

Adults, 2019



Survey type: Self-reported

Area covered: National

References: Eurostat 2019. Available at https://appsso.eurostat.ec.europa.eu/nui/show.do?dataset=hlth_ehis_bm1i&lang=en

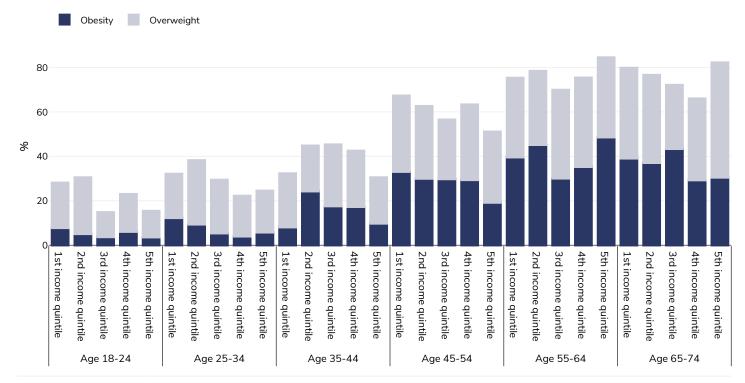
(last accessed 09.08.21).

Notes: NB. Some age ranges missing due to insufficient data to display by age & income quintile

 $Unless \ otherwise \ noted, overweight \ refers \ to \ a \ BMI \ between \ 25kg \ and \ 29.9kg/m^2, obesity \ refers \ to \ a \ BMI \ greater \ than \ 30kg/m^2.$



Women, 2019



Survey type: Self-reported

Area covered: National

References: Eurostat 2019. Available at https://appsso.eurostat.ec.europa.eu/nui/show.do?dataset=hlth_ehis_bm1i&lang=en

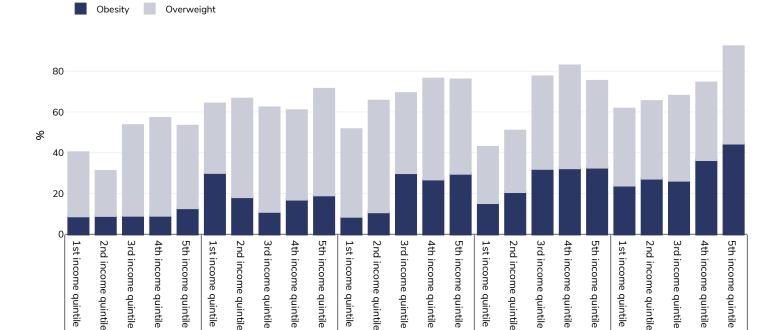
(last accessed 09.08.21).

Notes: NB. Some age ranges missing due to insufficient data to display by age & income quintile



Men, 2019

Age 25-34



Survey type: Self-reported

Age 45-54

Age 55-64

Age 35-44

Area covered: National

References: Eurostat 2019. Available at https://appsso.eurostat.ec.europa.eu/nui/show.do?dataset=hlth_ehis_bm1i&lang=en

(last accessed 09.08.21).

Age 65-74

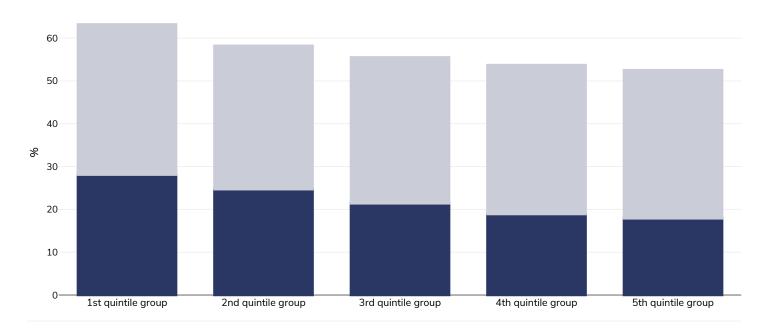
Notes: NB. Some age ranges missing due to insufficient data to display by age & income quintile



Overweight/obesity by socio-economic group

Adults, 2019





Survey type: Self-reported

Age: 15+

Area covered: National

References: Official Statistics Latvia. EHIS 2019 results. Available at:

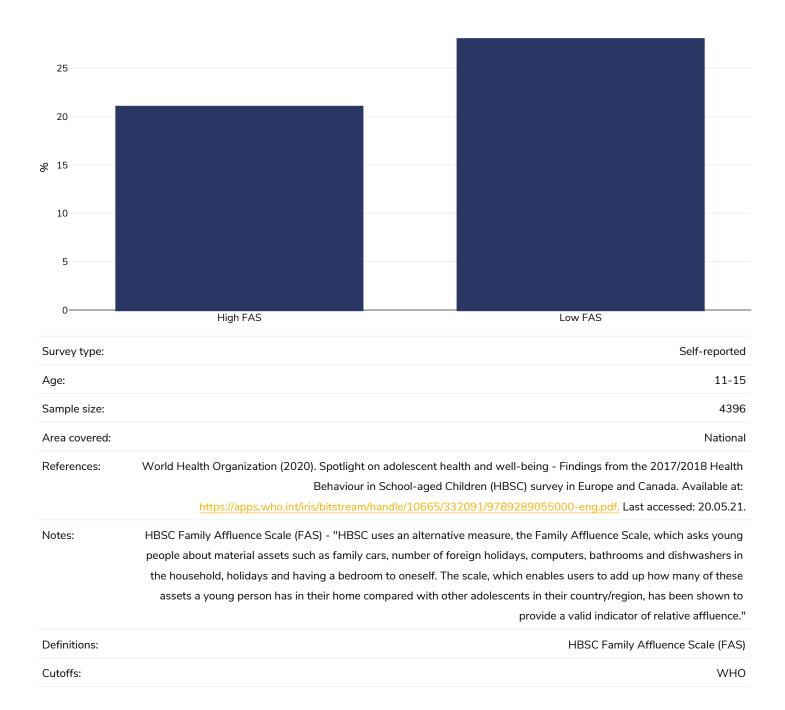
https://data.stat.gov.lv/pxweb/en/OSP_OD/OSP_OD_apsekojumi_vesel_ap/VEA070.px/. Last accessed: 10.06.21.

Notes: Participant numbers currently not available. Data from EHIS: representative sample will be ensured.



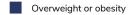
Boys, 2017-2018

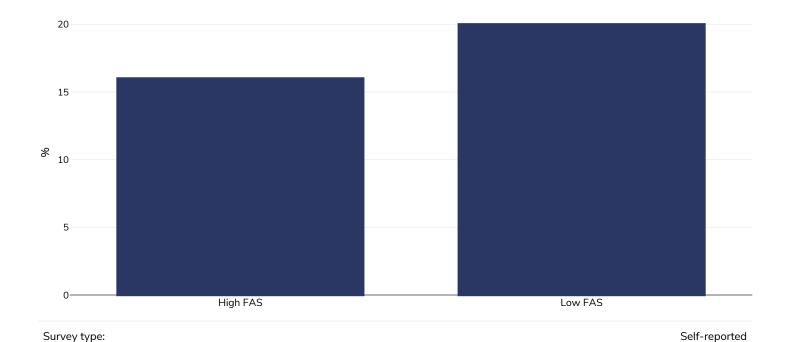
Overweight or obesity





Girls, 2017-2018





Age:	11-15
Sample size:	4396
Area covered:	National
References:	World Health Organization (2020). Spotlight on adolescent health and well-being - Findings from the 2017/2018 Health
	Behaviour in School-aged Children (HBSC) survey in Europe and Canada. Available at:
	https://apps.who.int/iris/bitstream/handle/10665/332091/9789289055000-eng.pdf Last accessed: 20.05.21

Notes:

HBSC Family Affluence Scale (FAS) - "HBSC uses an alternative measure, the Family Affluence Scale, which asks young people about material assets such as family cars, number of foreign holidays, computers, bathrooms and dishwashers in the household, holidays and having a bedroom to oneself. The scale, which enables users to add up how many of these assets a young person has in their home compared with other adolescents in their country/region, has been shown to provide a valid indicator of relative affluence."

Definitions:

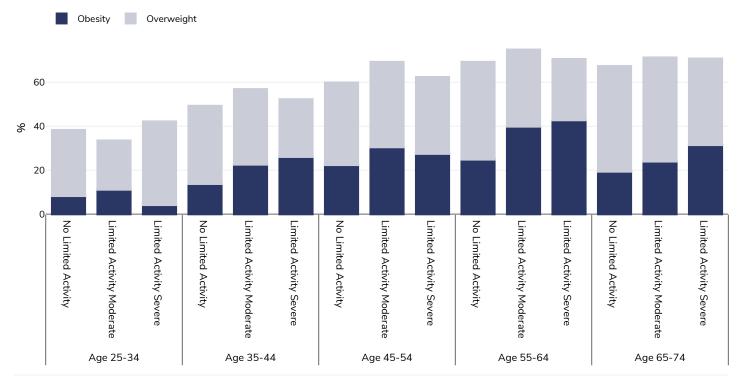
HBSC Family Affluence Scale (FAS)

Cutoffs: WHO



Overweight/obesity by age and limited activity

Adults, 2014



Survey type:

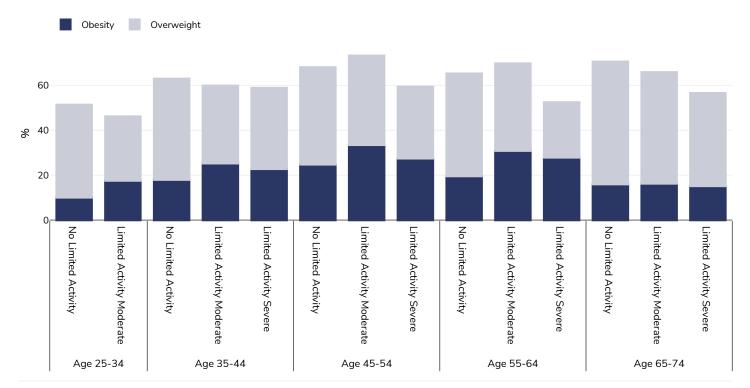
Area covered:

References:

Eurostat 2014 available at https://appsso.eurostat.ec.europa.eu/nui/submitViewTableAction.do (last accessed 06.10.21)



Men, 2014



Survey type: Self-reported

Area covered: National

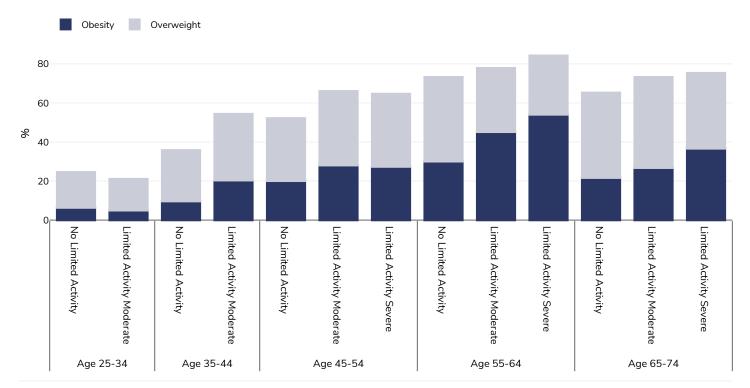
References:

 $Eurostat\ 2014\ available\ at\ {\color{blue} \underline{https://appsso.eurostat.ec.europa.eu/nui/submitViewTableAction.do}}\ (last\ accessed$

06.10.21)



Women, 2014



Survey type: Self-reported

Area covered: National

References:

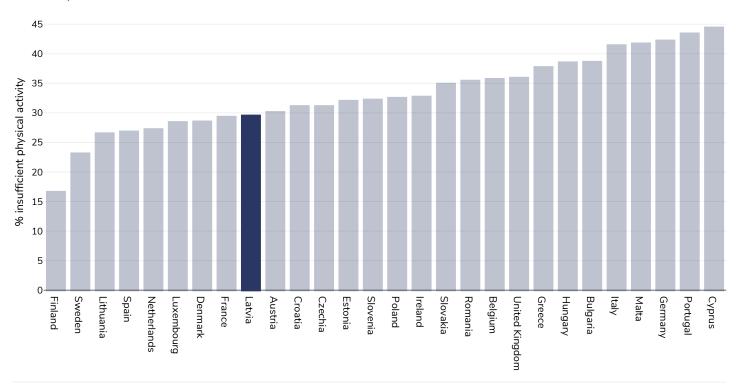
Eurostat 2014 available at https://appsso.eurostat.ec.europa.eu/nui/submitViewTableAction.do (last accessed

06.10.21)



Insufficient physical activity

Adults, 2016



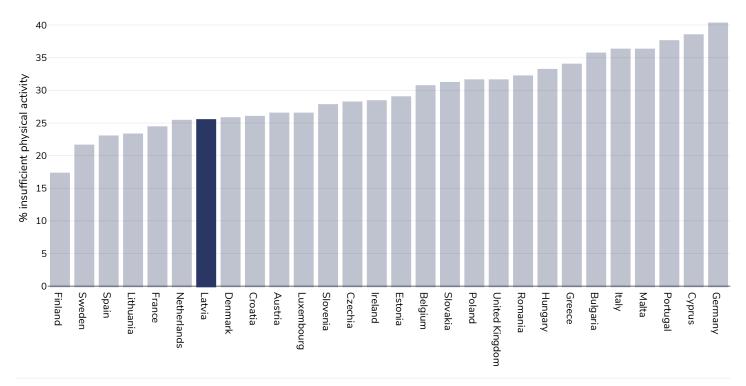
References:

Guthold R, Stevens GA, Riley LM, Bull FC. Worldwide trends in insufficient physical activity from 2001 to 2016: a pooled analysis of 358 population-based surveys with 1.9 million participants. Lancet 2018 http://dx.doi.org/10.1016/S2214-

109X(18)30357-7



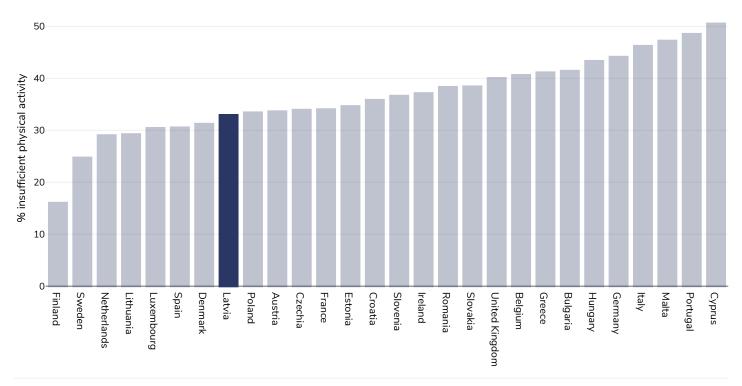
Men, 2016



References: Guthold R, Stevens GA, Riley LM, Bull FC. Worldwide trends in insufficient physical activity from 2001 to 2016: a pooled analysis of 358 population-based surveys with 1.9 million participants. Lancet 2018 http://dx.doi.org/10.1016/S2214-109X(18)30357-7



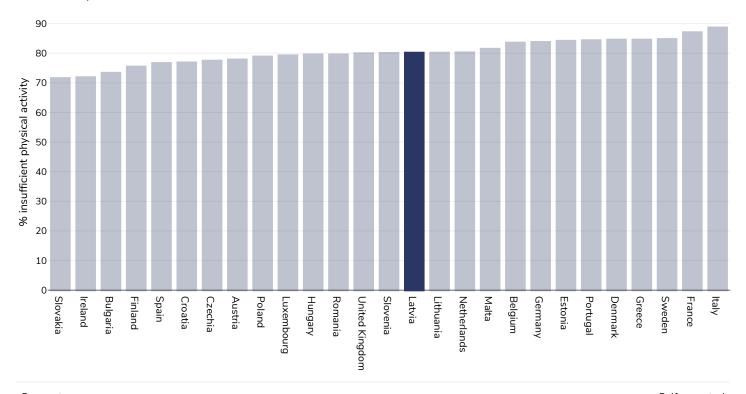
Women, 2016



References: Guthold R, Stevens GA, Riley LM, Bull FC. Worldwide trends in insufficient physical activity from 2001 to 2016: a pooled analysis of 358 population-based surveys with 1.9 million participants. Lancet 2018 http://dx.doi.org/10.1016/S2214-109X(18)30357-7



Children, 2016



Survey type: Self-reported
Age: 11-17

References:

Global Health Observatory data repository, World Health Organisation,

https://apps.who.int/gho/data/node.main.A893ADO?lang=en (last accessed 16.03.21)

Notes:

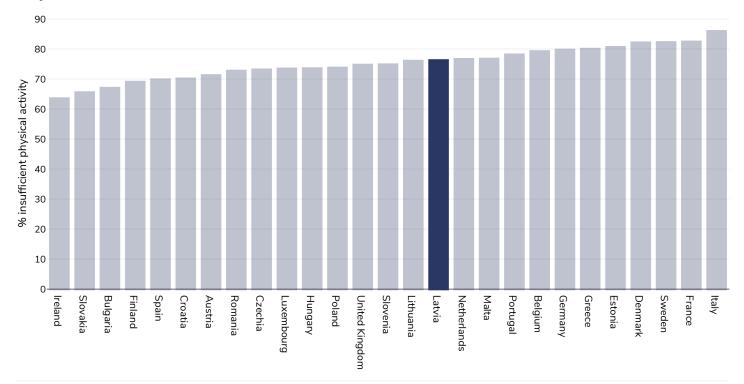
% of school going adolescents not meeting WHO recommendations on Physical Activity for Health, i.e. doing less than 60 minutes of moderate- to vigorous-intensity physical activity daily.

Definitions:

% Adolescents insufficiently active (age standardised estimate)



Boys, 2016



Survey type:	Self-reported
Age:	11-17

References:

Global Health Observatory data repository, World Health Organisation,

https://apps.who.int/gho/data/node.main.A893ADO?lang=en (last accessed 16.03.21)

Notes:

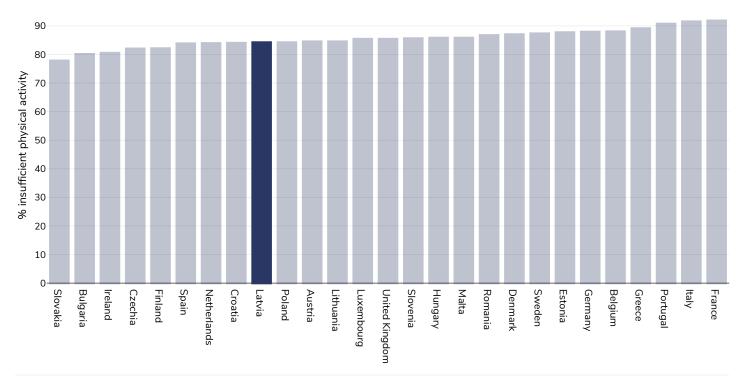
% of school going adolescents not meeting WHO recommendations on Physical Activity for Health, i.e. doing less than 60 minutes of moderate- to vigorous-intensity physical activity daily.

Definitions:

% Adolescents insufficiently active (age standardised estimate)



Girls, 2016



Survey type:	Self-reported
Age:	11-17
References: Global Health Observatory data repository, World Health Organis https://apps.who.int/gho/data/node.main.A893ADO?lang=en (last accessed 16.	
Notes:	% of school going adolescents not meeting WHO recommendations on Physical Activity for Health, i.e. doing less

Definitions:

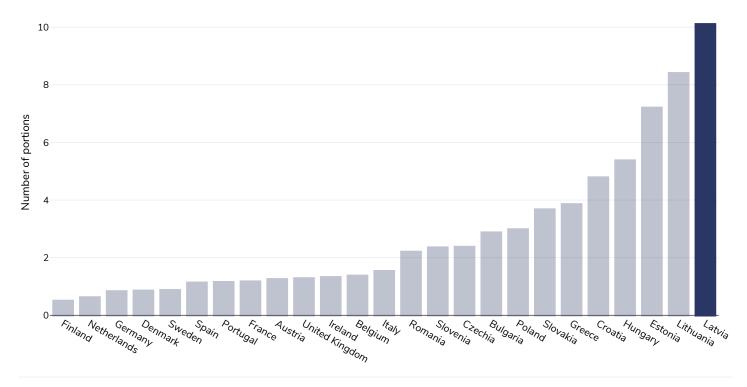
% Adolescents insufficiently active (age standardised estimate)

than 60 minutes of moderate- to vigorous-intensity physical activity daily.



Sugar consumption

Adults, 2016



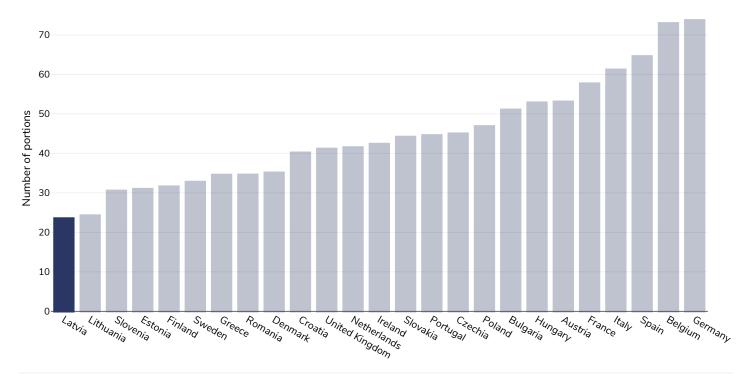
References: Source: Euromonitor International

Definitions: Sugar consumption (Number of 500g sugar portions/person/month)



Estimated per capita sugar sweetened beverages intake

Adults, 2016



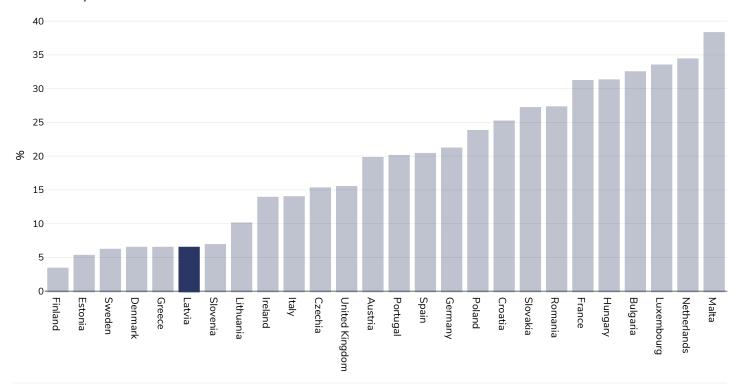
References:

Source: Euromonitor International



Prevalence of at least daily carbonated soft drink consumption

Children, 2014



Survey type: Measured

References:

World Health Organization. (2017). Adolescent obesity and related behaviours: Trends and inequalities in the who european region, 2002-2014: observations from the Health Behavior in School-aged Children (HBSC) WHO collaborative cross-national study (J. Inchley, D. Currie, J. Jewel, J. Breda, & V. Barnekow, Eds.). World Health Organization. Sourced from

 ${\sf Food \ Systems \ Dashboard \ } \underline{\sf http://www.foodsystemsdashboard.org}$

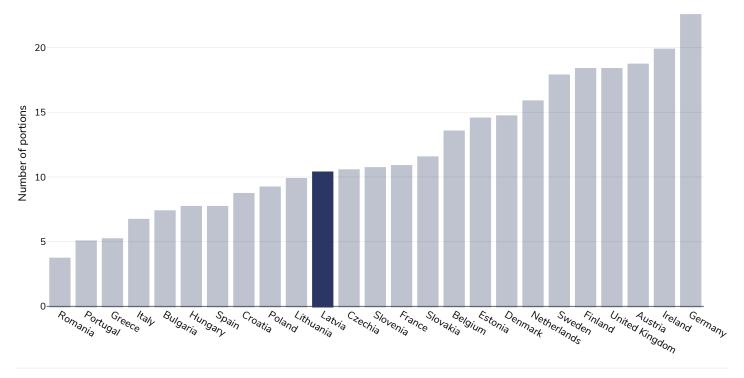
Notes: 15-year-old adolescents

Definitions: Prevalence of at least daily carbonated soft drink consumption (% of at least daily carbonated soft drink consumption)



Prevalence of confectionery consumption

Adults, 2016



References:

Source: Euromonitor International

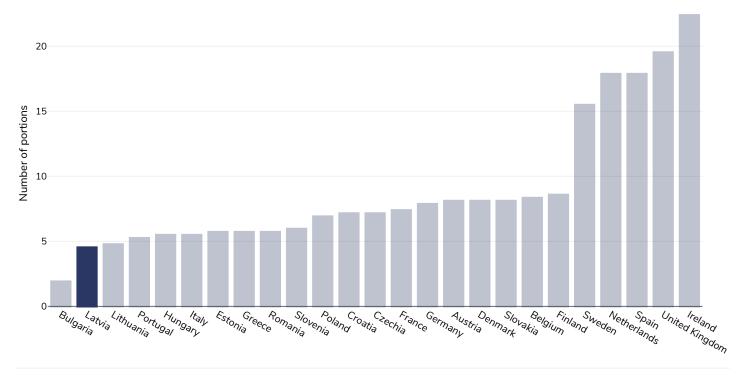
Definitions:

Prevalence of confectionery consumption (Number of 50g confectionery portions/person/month)



Prevalence of sweet/savoury snack consumption

Adults, 2016



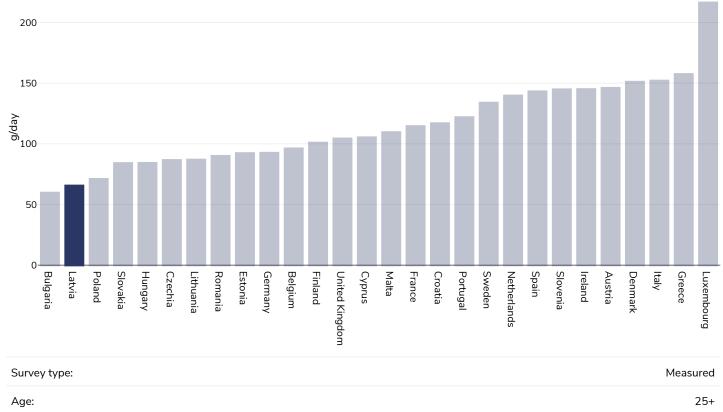
References: Source: Euromonitor International

Definitions: Prevalence of sweet/savoury snack consumption (Number of 35g sweet/savoury snack portions/person/month)



Estimated per capita fruit intake

Adults, 2017



Age:

References: Global Burden of Disease, the Institute for Health Metrics and Evaluation http://ghdx.healthdata.org/

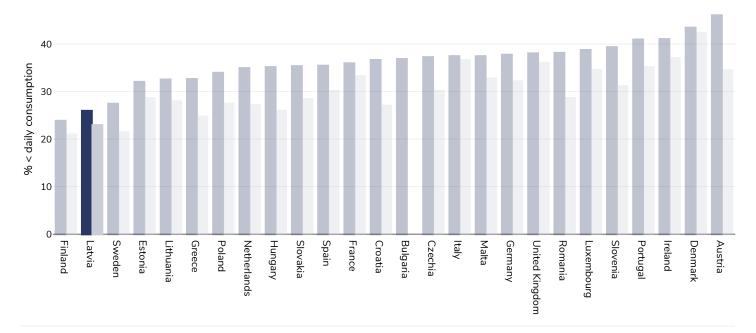
Definitions: Estimated per-capita fruit intake (g/day)



Prevalence of less than daily fruit consumption

Children, 2014





Survey type: Measured

References:

Global School-based Student Health Surveys. Beal et al (2019). Global Patterns of Adolescent Fruit, Vegetable, Carbonated Soft Drink, and Fast-food consumption: A meta-analysis of global school-based student health surveys. Food and Nutrition Bulletin. https://doi.org/10.1177/0379572119848287. Sourced from Food Systems Dashboard

 $\underline{\text{http://www.foodsystemsdashboard.org/food-system}}$

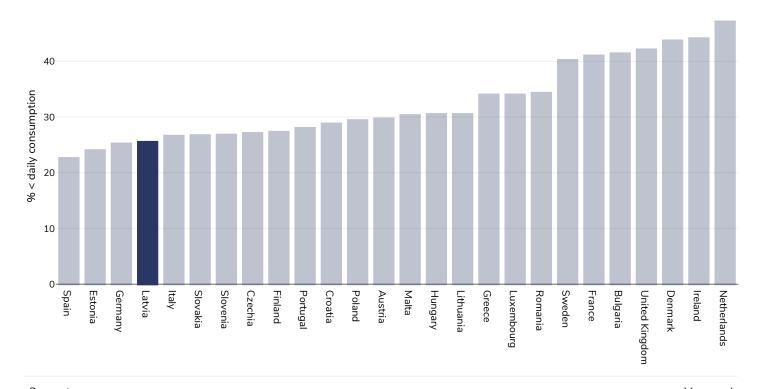
Definitions:

Prevalence of less-than-daily fruit consumption (% less-than-daily fruit consumption)



Prevalence of less than daily vegetable consumption

Children, 2014



Survey type: Measured

Age: 12-17

References:

Beal et al. (2019). Global Patterns of Adolescent Fruit, Vegetable, Carbonated Soft Drink, and Fast-food consumption: A meta-analysis of global school-based student health surveys. Food and Nutrition Bulletin.

https://doi.org/10.1177/0379572119848287 sourced from Food Systems Dashboard http://www.foodsystemsdashboard.org/food-system

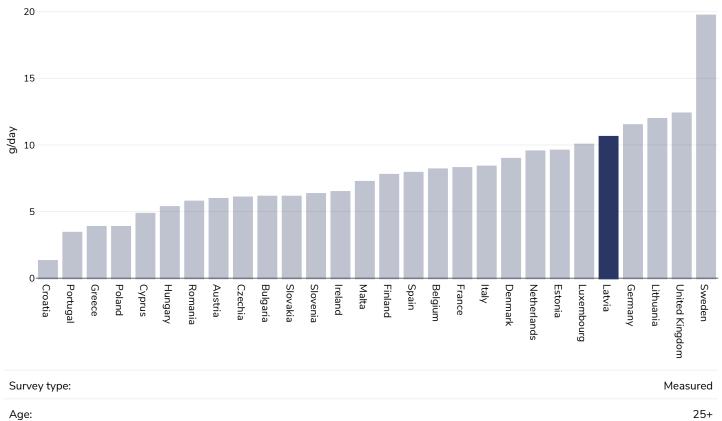
Definitions:

Prevalence of less-than-daily vegetable consumption (% less-than-daily vegetable consumption)



Estimated per-capita processed meat intake

Adults, 2017



Survey type:

Age:

Clobal Burden of Disease, the Institute for Health Metrics and Evaluation http://ghdx.healthdata.org/

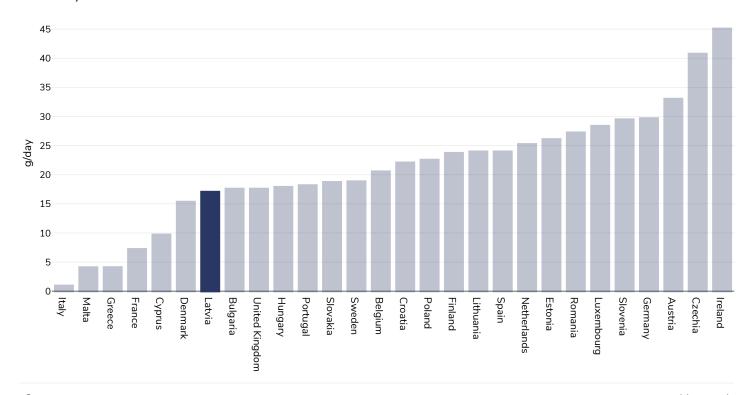
Definitions:

Estimated per-capita processed meat intake (g per day)



Estimated per capita whole grains intake

Adults, 2017

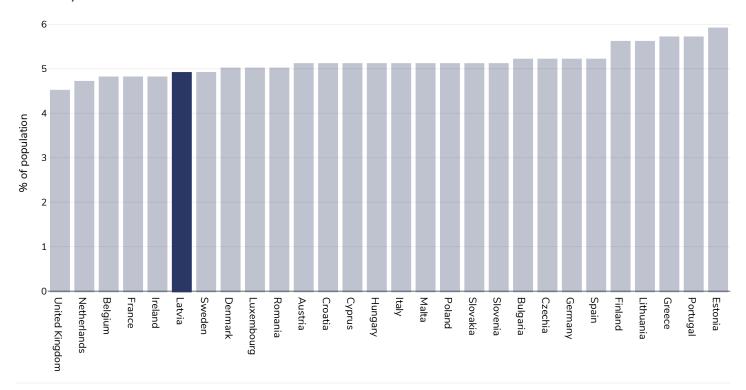


Survey type:	Measured
Age:	25+
References:	Global Burden of Disease, the Institute for Health Metrics and Evaluation http://ghdx.healthdata.org/
Definitions:	Estimated per-capita whole grains intake (g/day)



Mental health - depression disorders

Adults, 2015



References:

Prevalence data from Global Burden of Disease study 2015 (http://ghdx.healthdata.org) published in: Depression and Other Common Mental Disorders: Global Health Estimates. Geneva: World Health Organization; 2017. Licence: CC BY-NC-SA 3.0 IGO.

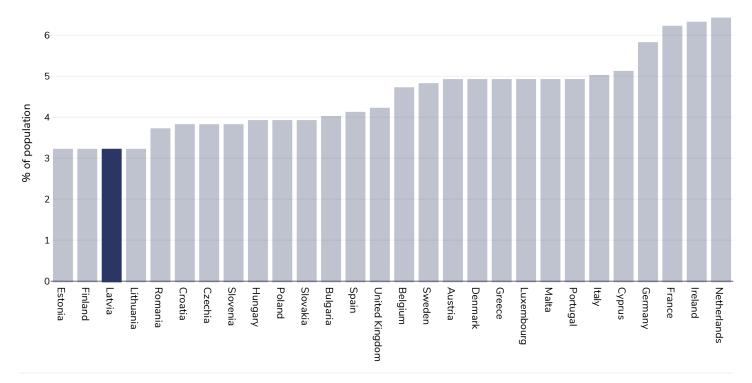
Definitions:

% of population with depression disorders



Mental health - anxiety disorders

Adults, 2015



References:

Prevalence data from Global Burden of Disease study 2015 (http://ghdx.healthdata.org) published in: Depression and Other Common Mental Disorders: Global Health Estimates. Geneva: World Health Organization; 2017. Licence: CC BY-NC-SA 3.0 IGO.

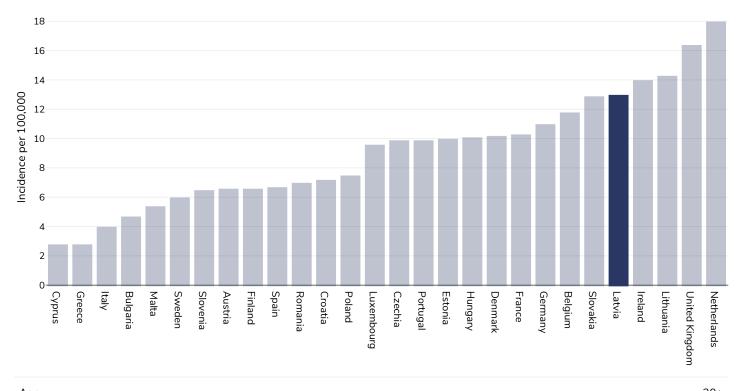
Definitions:

% of population with anxiety disorders



Oesophageal cancer

Men, 2020



Age: 20+

Area covered: National

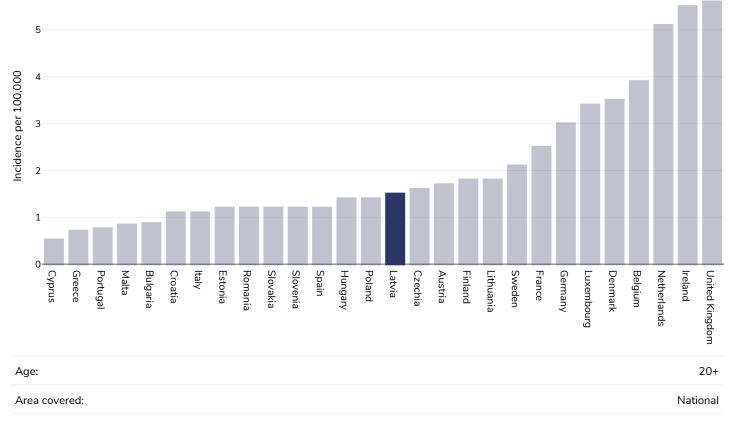
References:

Ferlay J, Ervik M, Lam F, Colombet M, Mery L, Piñeros M, Znaor A, Soerjomataram I, Bray F (2020). Global Cancer Observatory: Cancer Today. Lyon, France: International Agency for Research on Cancer. Available from:

https://gco.iarc.fr/today, accessed 10.01.2213

Definitions:





References:

Ferlay J, Ervik M, Lam F, Colombet M, Mery L, Piñeros M, Znaor A, Soerjomataram I, Bray F (2020). Global Cancer Observatory: Cancer Today. Lyon, France: International Agency for Research on Cancer. Available from:

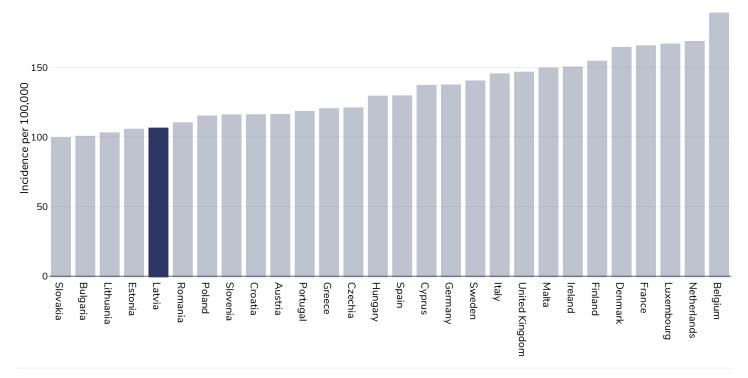
https://gco.iarc.fr/today, accessed 10.01.2213

Definitions:



Breast cancer

Women, 2020



Age: 20+

Area covered: National

References:

Ferlay J, Ervik M, Lam F, Colombet M, Mery L, Piñeros M, Znaor A, Soerjomataram I, Bray F (2020). Global Cancer Observatory: Cancer Today. Lyon, France: International Agency for Research on Cancer. Available from:

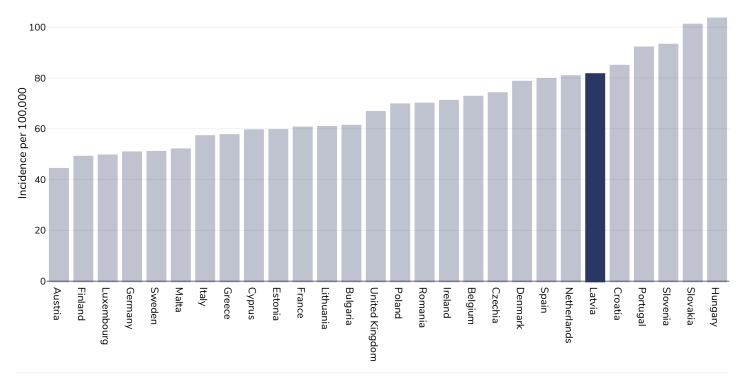
https://gco.iarc.fr/today, accessed 10.01.2213

Definitions:



Colorectal cancer

Men, 2020



Age: 20+

Area covered: National

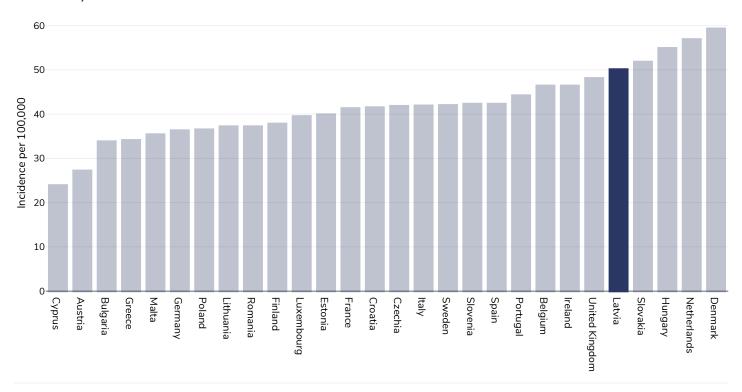
References:

Ferlay J, Ervik M, Lam F, Colombet M, Mery L, Piñeros M, Znaor A, Soerjomataram I, Bray F (2020). Global Cancer Observatory: Cancer Today. Lyon, France: International Agency for Research on Cancer. Available from:

https://gco.iarc.fr/today, accessed 10.01.2213

Definitions:





Age: 20+

Area covered: National

References:

Ferlay J, Ervik M, Lam F, Colombet M, Mery L, Piñeros M, Znaor A, Soerjomataram I, Bray F (2020). Global Cancer Observatory: Cancer Today. Lyon, France: International Agency for Research on Cancer. Available from:

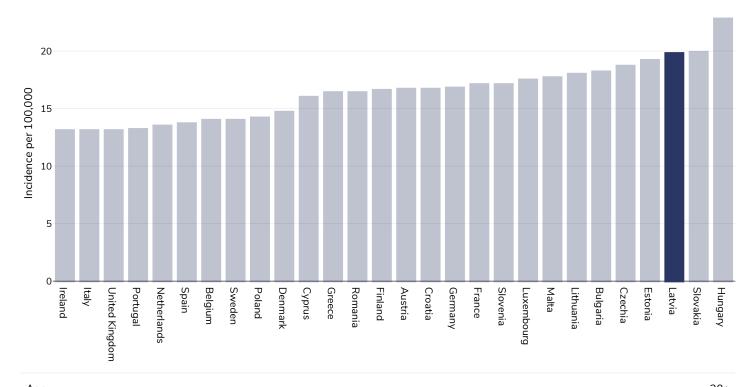
https://gco.iarc.fr/today, accessed 10.01.2213

Definitions:



Pancreatic cancer

Men, 2020



Age: 20+

Area covered: National

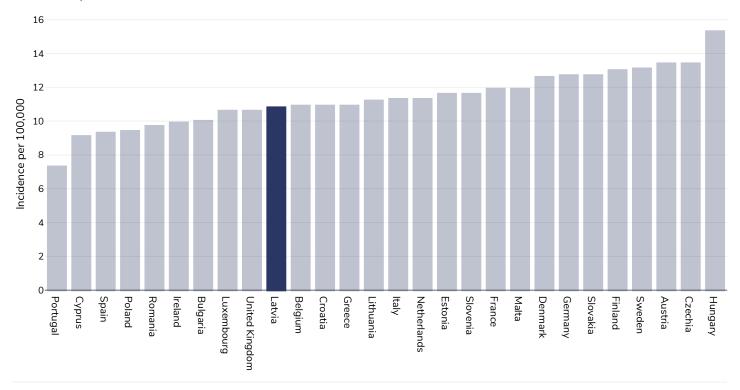
References:

Ferlay J, Ervik M, Lam F, Colombet M, Mery L, Piñeros M, Znaor A, Soerjomataram I, Bray F (2020). Global Cancer Observatory: Cancer Today. Lyon, France: International Agency for Research on Cancer. Available from:

https://gco.iarc.fr/today, accessed 10.01.2213

Definitions:





Age: 20+

Area covered: National

References:

Ferlay J, Ervik M, Lam F, Colombet M, Mery L, Piñeros M, Znaor A, Soerjomataram I, Bray F (2020). Global Cancer Observatory: Cancer Today. Lyon, France: International Agency for Research on Cancer. Available from:

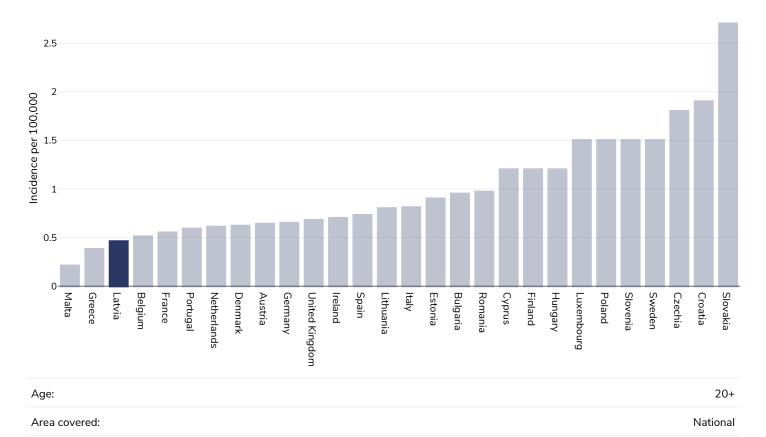
https://gco.iarc.fr/today, accessed 10.01.2213

Definitions:



Gallbladder cancer

Men, 2020



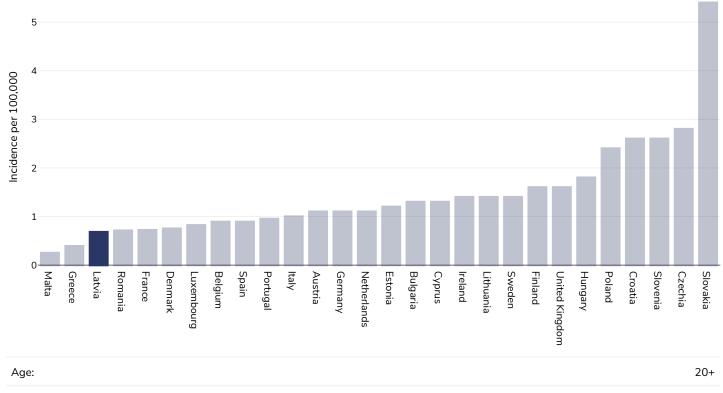
References:

Ferlay J, Ervik M, Lam F, Colombet M, Mery L, Piñeros M, Znaor A, Soerjomataram I, Bray F (2020). Global Cancer Observatory: Cancer Today. Lyon, France: International Agency for Research on Cancer. Available from:

https://gco.iarc.fr/today, accessed 10.01.2213

Definitions:





Area covered: National

References:

Ferlay J, Ervik M, Lam F, Colombet M, Mery L, Piñeros M, Znaor A, Soerjomataram I, Bray F (2020). Global Cancer Observatory: Cancer Today. Lyon, France: International Agency for Research on Cancer. Available from:

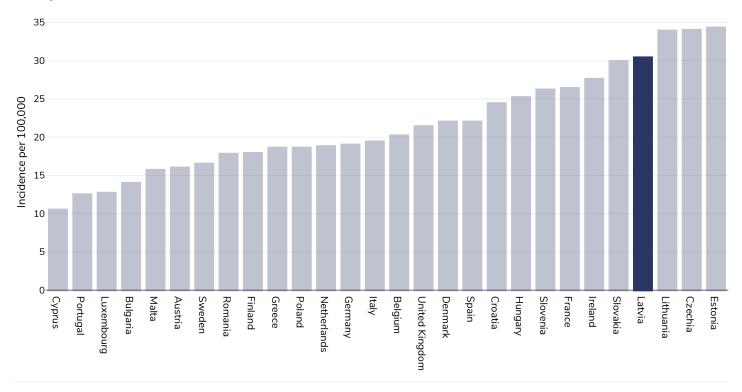
https://gco.iarc.fr/today, accessed 10.01.2213

Definitions:



Kidney cancer

Men, 2020



Age: 20+

Area covered: National

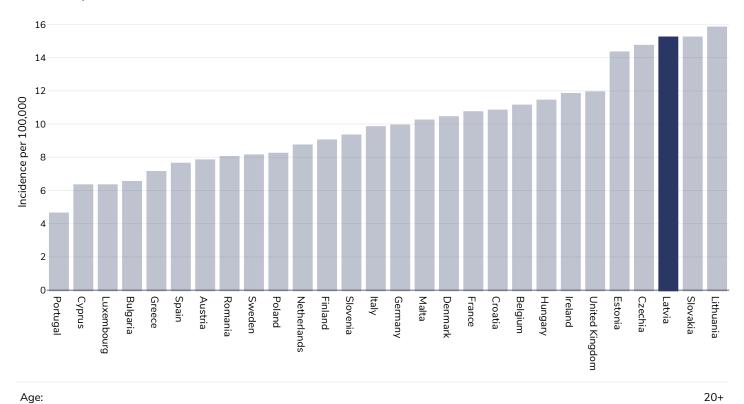
References:

Ferlay J, Ervik M, Lam F, Colombet M, Mery L, Piñeros M, Znaor A, Soerjomataram I, Bray F (2020). Global Cancer Observatory: Cancer Today. Lyon, France: International Agency for Research on Cancer. Available from:

https://gco.iarc.fr/today, accessed 10.01.2213

Definitions:





7.gc.

Area covered: National

References:

Ferlay J, Ervik M, Lam F, Colombet M, Mery L, Piñeros M, Znaor A, Soerjomataram I, Bray F (2020). Global Cancer Observatory: Cancer Today. Lyon, France: International Agency for Research on Cancer. Available from:

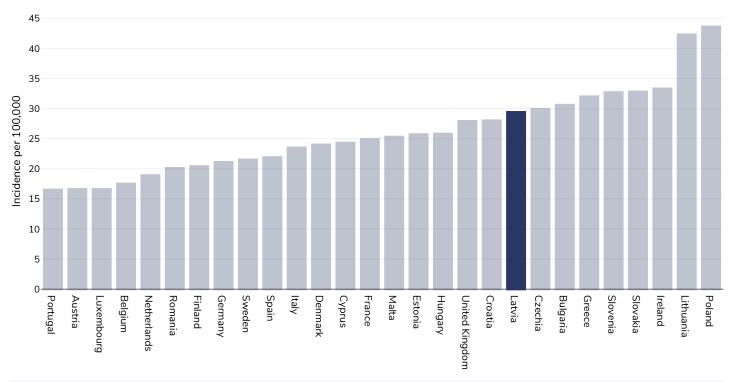
https://gco.iarc.fr/today, accessed 10.01.2213

Definitions:



Cancer of the uterus

Women, 2020



Age: 20+

Area covered: National

References: Ferlay J, Ervik N

Ferlay J, Ervik M, Lam F, Colombet M, Mery L, Piñeros M, Znaor A, Soerjomataram I, Bray F (2020). Global Cancer Observatory: Cancer Today. Lyon, France: International Agency for Research on Cancer. Available from:

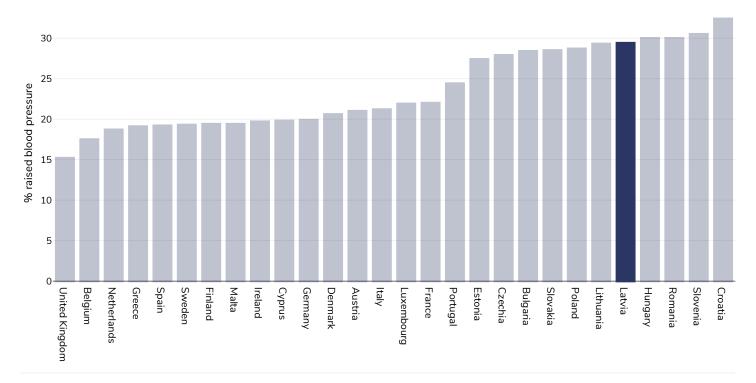
https://gco.iarc.fr/today, accessed 10.01.2213

Definitions:



Raised blood pressure

Adults, 2015



References:

Global Health Observatory data repository, World Health Organisation,

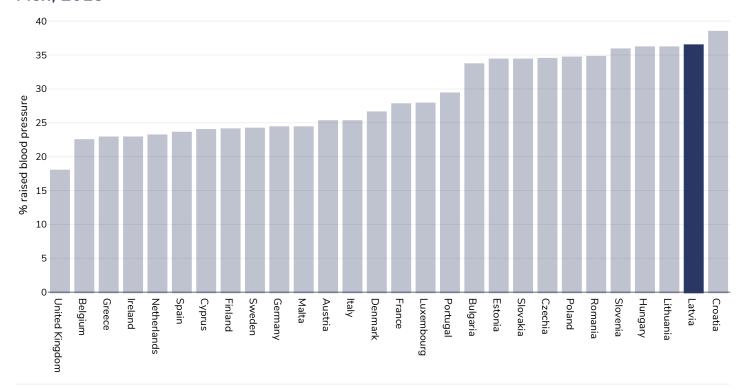
http://apps.who.int/gho/data/node.main.A875?lang=en

Definitions:

Age Standardised estimated % Raised blood pressure 2015 (SBP>=140 OR DBP>=90).



Men, 2015



References:

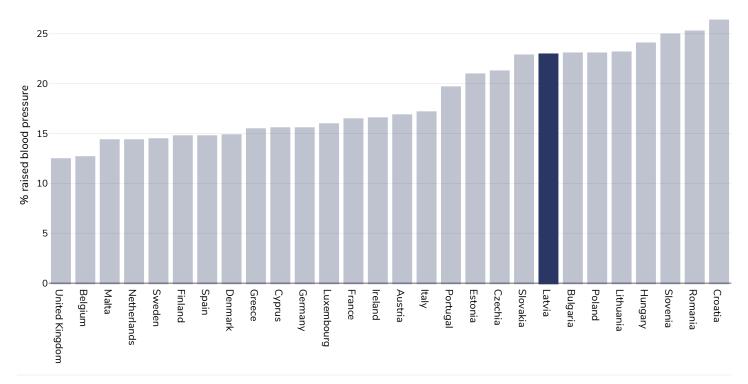
Global Health Observatory data repository, World Health Organisation,

http://apps.who.int/gho/data/node.main.A875?lang=en

Definitions:

Age Standardised estimated % Raised blood pressure 2015 (SBP>=140 OR DBP>=90).





References:

Global Health Observatory data repository, World Health Organisation,

http://apps.who.int/gho/data/node.main.A875?lang=en

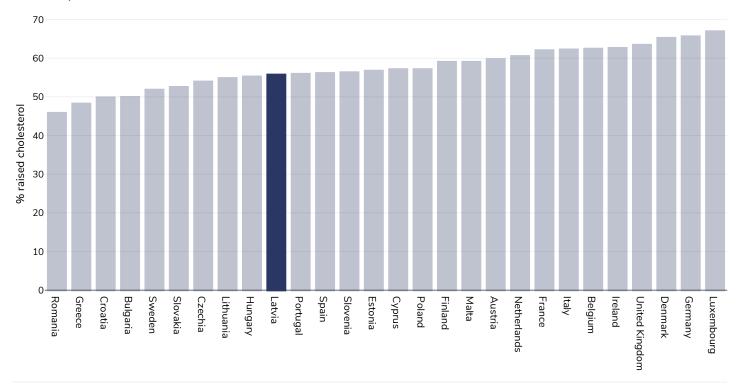
Definitions:

Age Standardised estimated % Raised blood pressure 2015 (SBP>=140 OR DBP>=90).



Raised cholesterol

Adults, 2008



References:

Global Health Observatory data repository, World Health Organisation,

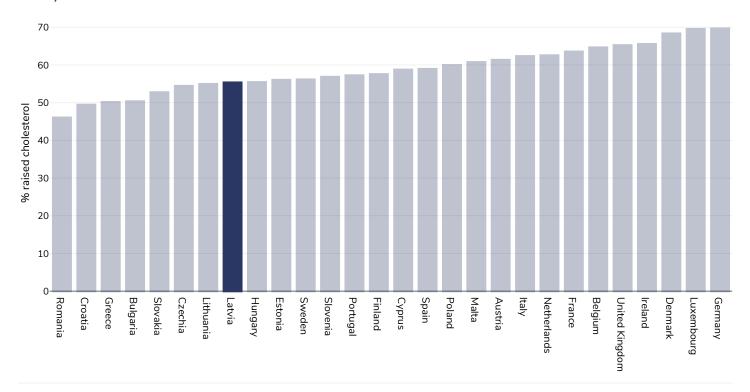
http://apps.who.int/gho/data/node.main.A885

Definitions:

% Raised total cholesterol (>= 5.0 mmol/L) (age-standardized estimate).



Men, 2008



References:

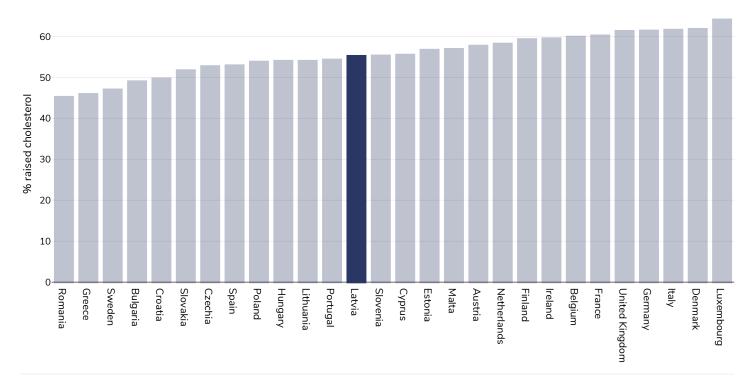
Global Health Observatory data repository, World Health Organisation,

http://apps.who.int/gho/data/node.main.A885

Definitions:

% Raised total cholesterol (>= 5.0 mmol/L) (age-standardized estimate).





References:

Global Health Observatory data repository, World Health Organisation,

http://apps.who.int/gho/data/node.main.A885

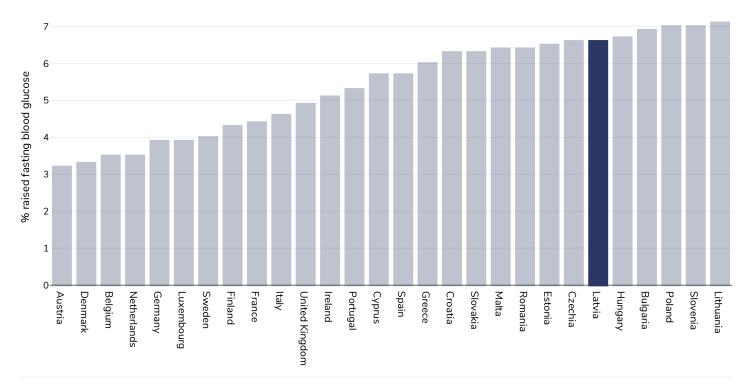
Definitions:

% Raised total cholesterol (>= 5.0 mmol/L) (age-standardized estimate).



Raised fasting blood glucose

Men, 2014



References:

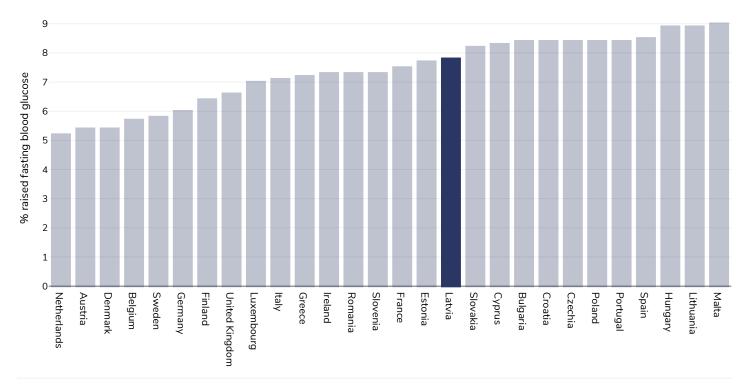
Global Health Observatory data repository, World Health Organisation,

http://apps.who.int/gho/data/node.main.A869?lang=en

Definitions:

Age Standardised % raised fasting blood glucose (>= 7.0 mmol/L or on medication).





References:

Global Health Observatory data repository, World Health Organisation,

http://apps.who.int/gho/data/node.main.A869?lang=en

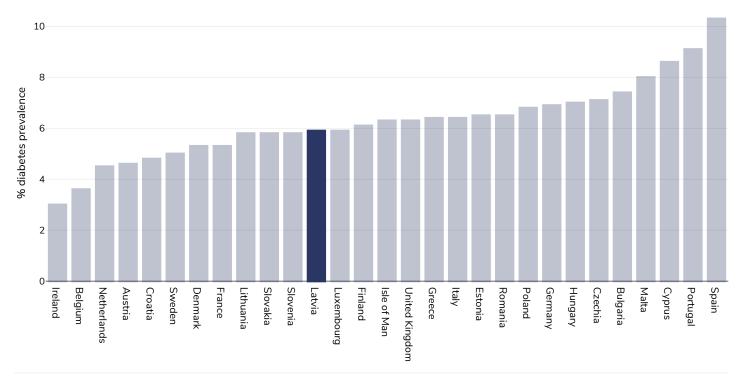
Definitions:

Age Standardised % raised fasting blood glucose (>= 7.0 mmol/L or on medication).



Diabetes prevalence

Adults, 2021



Age: 20-79

Area covered: National

References:

Reproduced with kind permission International Diabetes Federation. IDF Diabetes Atlas, 10th edn. Brussels,

Belgium:International Diabetes Federation, 2021. http://www.diabetesatlas.org

Definitions:

Age-adjusted comparative prevalence of diabetes, %



Contextual factors

Disclaimer: These contextual factors should be interpreted with care. Results are updated as regularly as possible and use very specific criteria. The criteria used and full definitions are available for download at the bottom of this page.



Labelling

Is there mandatory nutrition labelling?	~
Front-of-package labelling?	×
Back-of-pack nutrition declaration?	✓
Color coding?	×
Warning label?	×





Regulation and marketing

Are there fiscal policies on unhealthy products?	~
Tax on unhealthy foods?	×
Tax on unhealthy drinks?	~
Are there fiscal policies on healthy products?	X
Subsidy on fruits?	×
Subsidy on vegetables?	×
Subsidy on other healthy products?	X
Mandatory limit or ban of trans fat (all settings)?	~
Mandatory limit of trans fats in place (all settings)?	~
Ban on trans-fats or phos in place (all settings)?	×
Are there any mandatory policies/marketing restrictions on the promotion of unhealthy food/drinks to children?	~
Mandatory restriction on broadcast media?	~
Mandatory restriction on non-broadcast media?	
Voluntary policies/marketing restrictions on the promotion of unhealthy food/drinks to children?	
Are there mandatory standards for food in schools?	V
Are there any mandatory nutrient limits in any manufactured food products?	
Nutrition standards for public sector procurement?	~





Political will and support

National obesity strategy or nutrition and physical activity national strategy?	/
National obesity strategy?	~
National childhood obesity strategy?	X
Comprehensive nutrition strategy?	~
Comprehensive physical activity strategy?	~
Evidence-based dietary guidelines and/or RDAs?	~
National target(s) on reducing obesity?	×
Guidelines/policy on obesity treatment?	X
Promotion of breastfeeding?	V
Monitoring and surveillance	
Monitoring of the prevalence and incidence for the main obesity-related NCDs and risk factors?	~
Within 5 years?	~
Governance and resource	
Multi-sectoral national co-ordination mechanism for obesity or nutrition (including obesity)?	~
Key	
Present Present (voluntary) Incoming X Absent 2 Unknown	า

Last updated September 13, 2022

PDF created on April 16, 2024