

Laos



Country report card - under-5s

This report card contains the latest data available on the Global Obesity Observatory on overweight and obesity for children under 5. Where available, data on common and relevant obesity drivers and comorbidities are also presented.

View the latest version of this report on the Global Obesity Observatory at https://data.worldobesity.org/country/laos-117/.



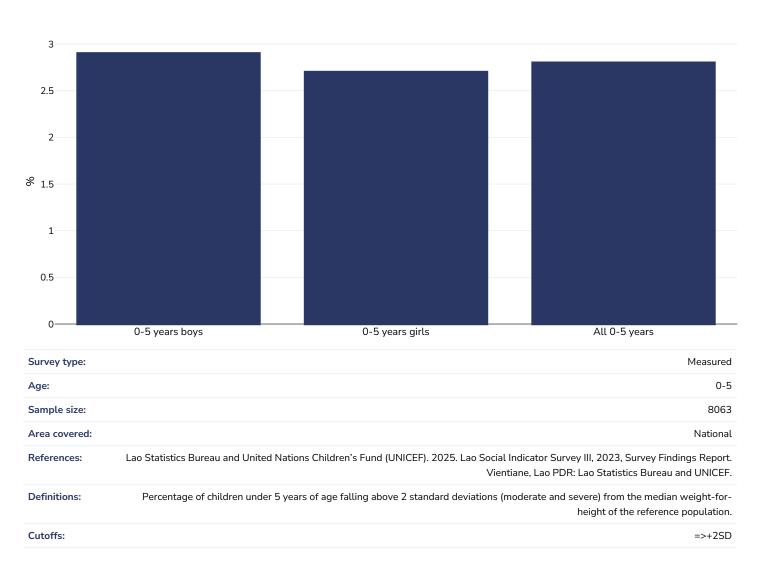
Contents	Page
Obesity prevalence	3
Trend: % of 0-5 year olds living with overweight or obesity	4
Trend: % of 0-5 year olds living with overweight or obesity by region, 2000-2023	5
Overweight/obesity by education	6
Overweight/obesity by region	7
Overweight/obesity by socio-economic group	8
Double burden of underweight & overweight	
% Infants exclusively breastfed 0-5 months	10



Obesity prevalence

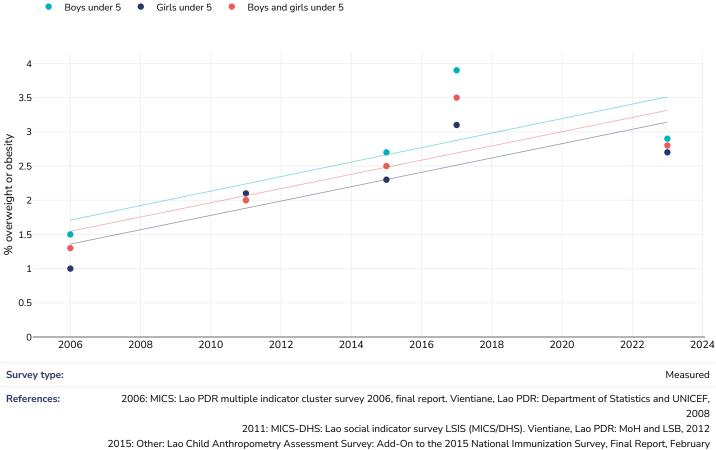
0-5 years, 2023







% of 0-5 year olds living with overweight or obesity



2016

2017: MICS-DHS: Lao Social Indicator Survey II 2017, Survey Findings Report. Vientiane, Lao PDR: Lao Statistics Bureau and UNICEF 2023: Lao Statistics Bureau and United Nations Children's Fund (UNICEF). 2025. Lao Social Indicator Survey III, 2023, Survey Findings Report. Vientiane, Lao PDR: Lao Statistics Bureau and UNICEF.

Unless otherwise noted, overweight refers to a BMI between 25kg and 29.9kg/m², obesity refers to a BMI greater than 30kg/m².

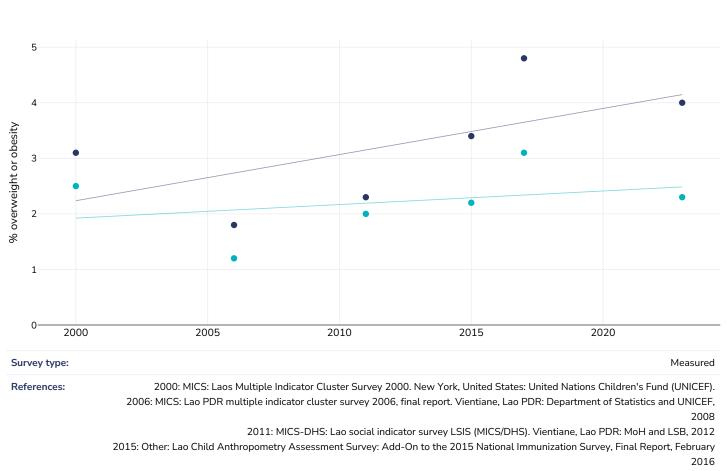
Different methodologies may have been used to collect this data and so data from different surveys may not be strictly comparable. Please check with original data sources for methodologies used.



•

Rural

Urban



% of 0-5 year olds living with overweight or obesity by region, 2000-2023

2017: MICS-DHS: Lao Social Indicator Survey II 2017, Survey Findings Report. Vientiane, Lao PDR: Lao Statistics Bureau and UNICEF 2023: Lao Statistics Bureau and United Nations Children's Fund (UNICEF). 2025. Lao Social Indicator Survey III, 2023, Survey Findings Report. Vientiane, Lao PDR: Lao Statistics Bureau and UNICEF.

Different methodologies may have been used to collect this data and so data from different surveys may not be strictly comparable. Please check with original data sources for methodologies used.

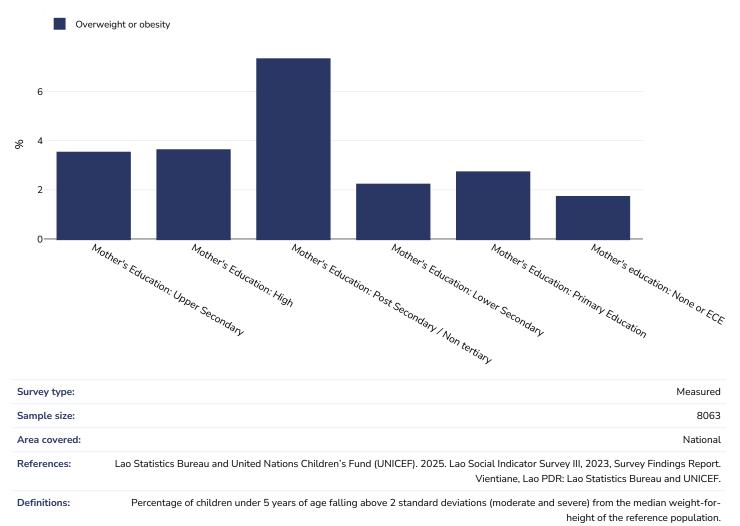


=>+2SD

Overweight/obesity by education

0-5 years, 2023

Cutoffs:



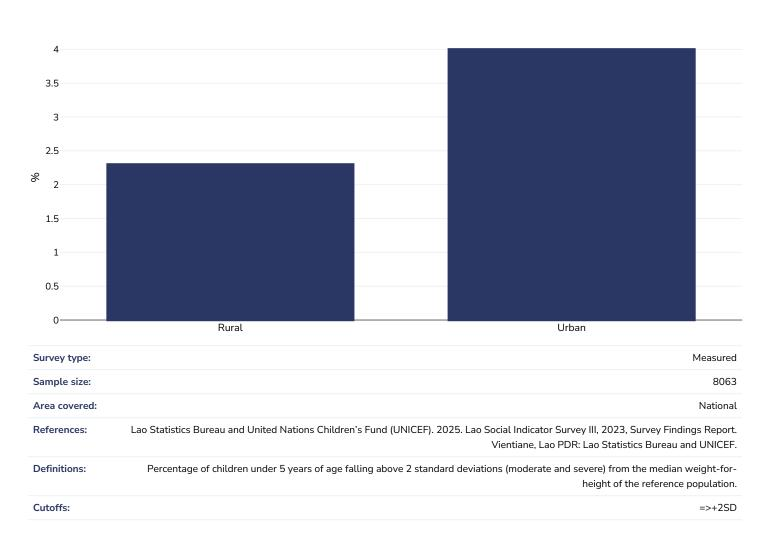
6



Overweight/obesity by region

0-5 years, 2023

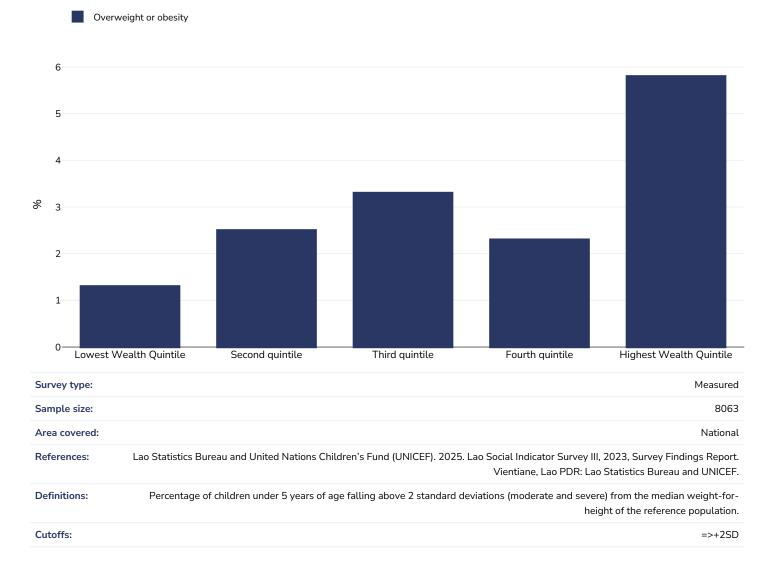
Overweight or obesity





Overweight/obesity by socio-economic group

0-5 years, 2023

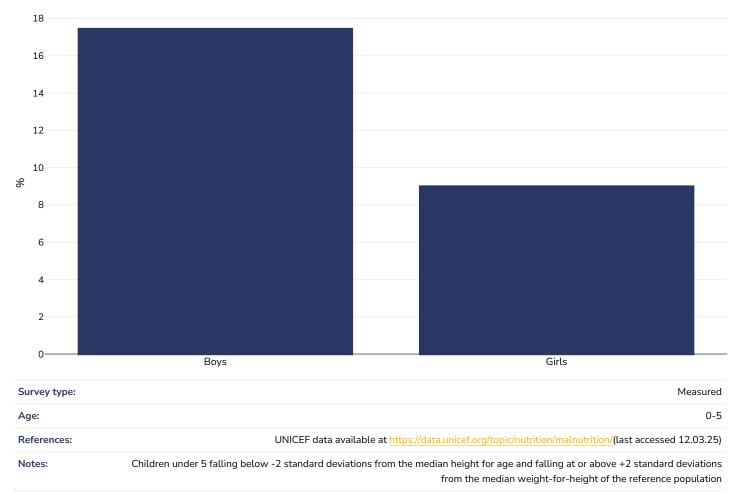






Double burden of underweight & overweight


0-5 years, 2017-2017





% Infants exclusively breastfed 0-5 months

0-5 years, 2007-2023



PDF created on June 17, 2025