

# Report card Gibraltar (UK)



Contents	Page
Obesity prevalence	2
Overweight/obesity by age	4
Overweight/obesity by socio-economic group	5

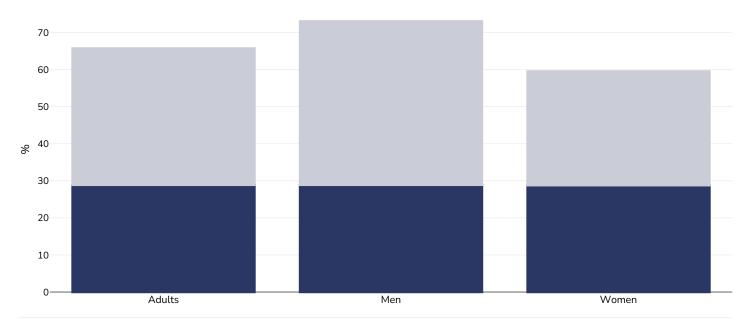


# **Obesity prevalence**

#### Adults, 2021

Notes:





Survey type:	Self-reported
Age:	16+
Sample size:	606
Area covered:	National
References:	Health & Lifestyle Survey 2021. <a href="https://healthygibraltar.org/wp-content/uploads/2021/02/Health-and-Lifestyle-Report-2021-2.pdf">https://healthygibraltar.org/wp-content/uploads/2021/02/Health-and-Lifestyle-Report-2021-2.pdf</a> (Accessed 03.08.21)

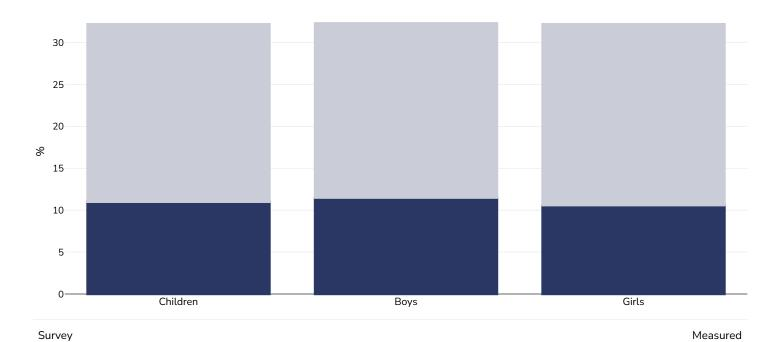
Small, representative sample size

Unless otherwise noted, overweight refers to a BMI between 25kg and 29.9kg/m<sup>2</sup>, obesity refers to a BMI greater than 30kg/m<sup>2</sup>.



## Children, 1998





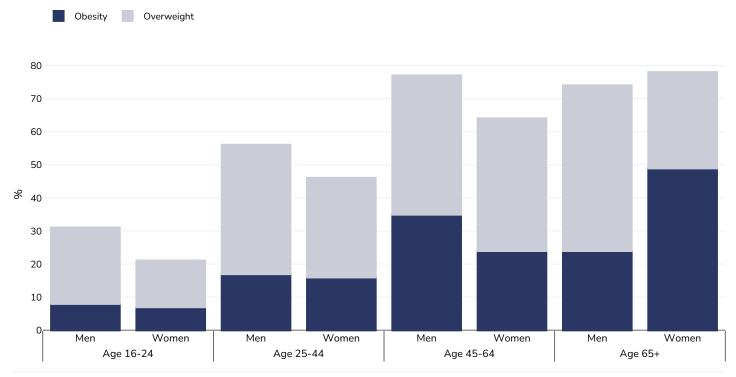
type:	
Age:	5-12
Sample size:	2994
References:	Kirk S FL, McLeod M. The prevalences of overweight and obesity in children aged 4 to 12 years in Gibraltar. Public Health Nutrition 2003;6:329-331
Notes:	Boys = 1540, Girls = 1454 NB. Combined child data estimated. These estimates were calculated by weighting male and female survey results. Weighting based on World Bank Population % total female 2019 for the UK ( <a href="https://data.worldbank.org/indicator/SP.POP.TOTL.FE.ZS">https://data.worldbank.org/indicator/SP.POP.TOTL.FE.ZS</a> - accessed 21.10.20)'
Cutoffs:	IOTF

Measured



# Overweight/obesity by age

#### Adults, 2013



Survey type:	Self-reported
Sample size:	406
Area covered:	National
References:	Gibraltar Health Authority. Health & Lifestyle Survey report of the adult population in Gibraltar 2015.
Notes:	Small sample but considered representative

Unless otherwise noted, overweight refers to a BMI between 25kg and 29.9kg/m², obesity refers to a BMI greater than 30kg/m².

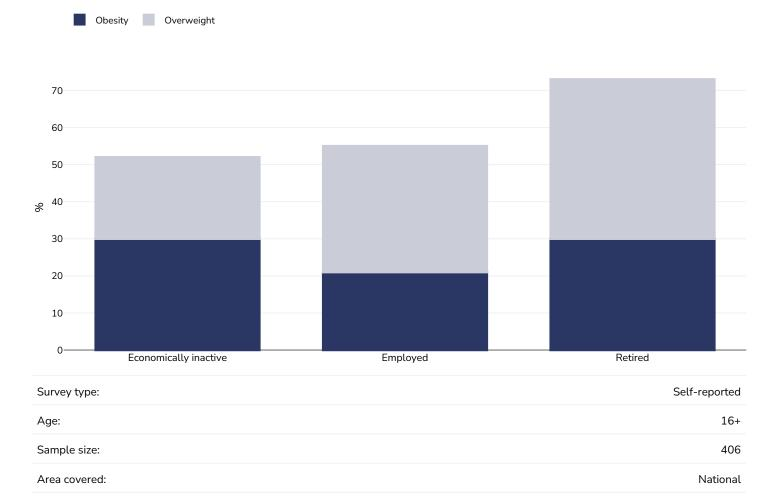


## Overweight/obesity by socio-economic group

## Adults, 2013

References:

Notes:



 $Unless \ otherwise \ noted, \ overweight \ refers \ to \ a \ BMI \ between \ 25kg \ and \ 29.9kg/m^2, \ obesity \ refers \ to \ a \ BMI \ greater \ than \ 30kg/m^2.$ 

Gibraltar Health Authority. Health & Lifestyle Survey report of the adult population in Gibraltar 2015.

PDF created on May 25, 2024

Small sample but considered representative