

# Report card France



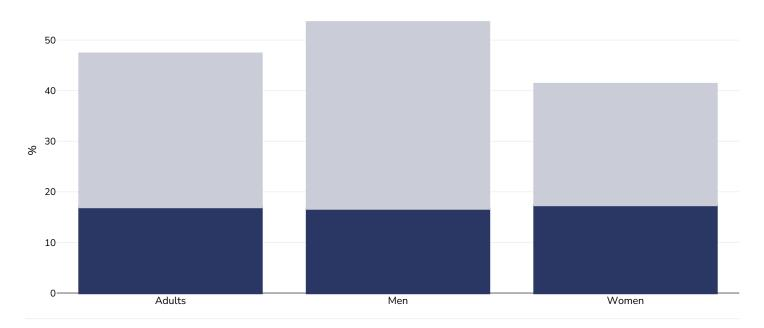
Contents	Page
Obesity prevalence	2
Trend: % Adults living with obesity, 1994-2015	4
Trend: % Adults living with overweight or obesity, 2000-2019	6
Trend: % Adults living with obesity, 2000-2019	8
Overweight/obesity by age and education	10
Overweight/obesity by education	13
Overweight/obesity by age	17
Overweight/obesity by region	19
Overweight/obesity by age and region	21
Overweight/obesity by age and socio-economic group	23
Overweight/obesity by socio-economic group	26
Overweight/obesity by age and limited activity	28
Insufficient physical activity	31
Sugar consumption	37
Estimated per capita sugar sweetened beverages intake	38
Prevalence of at least daily carbonated soft drink consumption	39
Prevalence of confectionery consumption	40
Prevalence of sweet/savoury snack consumption	41
Estimated per capita fruit intake	42
Prevalence of less than daily fruit consumption	43
Prevalence of less than daily vegetable consumption	44
Estimated per-capita processed meat intake	45
Estimated per capita whole grains intake	46
Mental health - depression disorders	47
Mental health - anxiety disorders	48
Oesophageal cancer	49
Breast cancer	51
Colorectal cancer	52
Pancreatic cancer	54
Gallbladder cancer	56
Kidney cancer	58
Cancer of the uterus	60
Raised blood pressure	61
Raised cholesterol	64
Raised fasting blood glucose	67
Diabetes prevalence	69
Contextual factors	70



## **Obesity prevalence**

#### Adults, 2020





Survey type:	Self-reported
Age:	18+
Sample size:	9598
Area covered:	National

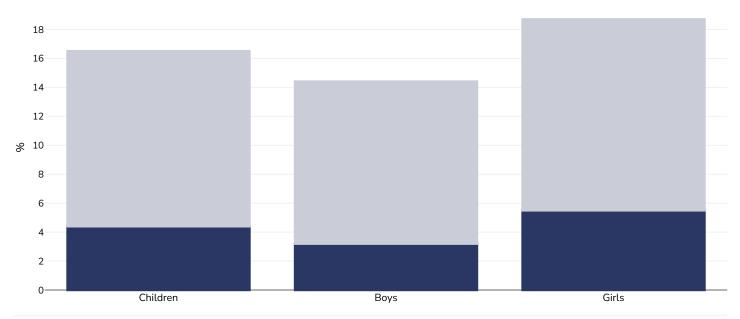
References:

Fontbonne A, Currie A, Tounian P, Picot MC, Foulatier O, Nedelcu M, Nocca D. Prevalence of Overweight and Obesity in France: The 2020 Obepi-Roche Study by the "Ligue Contre l'Obésité". J Clin Med. 2023 Jan 25;12(3):925. doi: 10.3390/jcm12030925. PMID: 36769573; PMCID: PMC9918095.



#### Children, 2016





Survey	Measured
type:	
Age:	7-9
Sample size:	5,071
size:	
Area	National
covered:	

References:

Santepublique France., (2016). CORPULENCE DES ENFANTS DE 7 À 9 ANS SCOLARISÉS EN CE1-CE2 EN FRANCE EN 2016. Available: <a href="http://invs.santepubliquefrance.fr/fr/Publications-et-outils/Rapports-et-syntheses/Maladies-chroniques-et-traumatismes/2018/Corpulence-des-enfants-de-7-a-9-ans-scolarises-en-CE1-CE2-en-France-en-2016.">http://invs.santepubliquefrance.fr/fr/Publications-et-outils/Rapports-et-syntheses/Maladies-chroniques-et-traumatismes/2018/Corpulence-des-enfants-de-7-a-9-ans-scolarises-en-CE1-CE2-en-France-en-2016.</a> [Last accessed 13th September 2018].

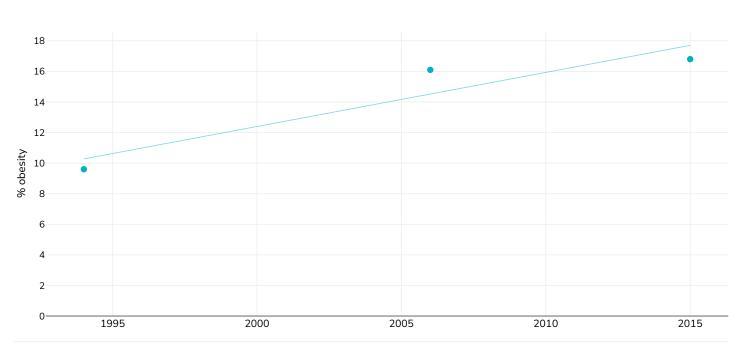
Cutoffs: IOTF



## % Adults living with obesity, 1994-2015

#### Men

Obesity



Survey Measured type:

References: 1994: AFERO, ALFEDIAM, SNDLF. Recommandations pour le diagnostic, la prevention et le traitement de l'obesite. Societe de Nutrition et de Dietetique de Langue Française 1008;33:S1-48

2006: National Study Nutrition Health, ENNS, 2006.

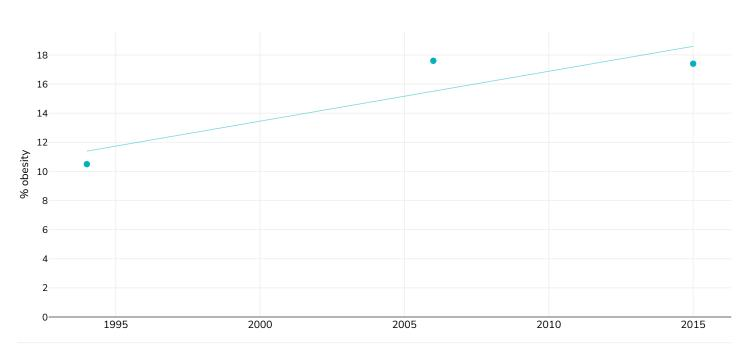
2015: http://invs.santepubliquefrance.fr/beh/2017/13/pdf/2017\_13\_1.pdf

Unless otherwise noted, overweight refers to a BMI between 25kg and 29.9kg/m², obesity refers to a BMI greater than 30kg/m².



#### Women





Survey Measured type:

References: 1994: AFERO, ALFEDIAM, SNDLF. Recommandations pour le diagnostic, la prevention et le traitement de l'obesite. Societe de Nutrition et de Dietetique de Langue Francaise 1008;33:S1-48 2006: National Study Nutrition Health, ENNS, 2006.

2015: http://invs.santepubliquefrance.fr/beh/2017/13/pdf/2017\_13\_1.pdf

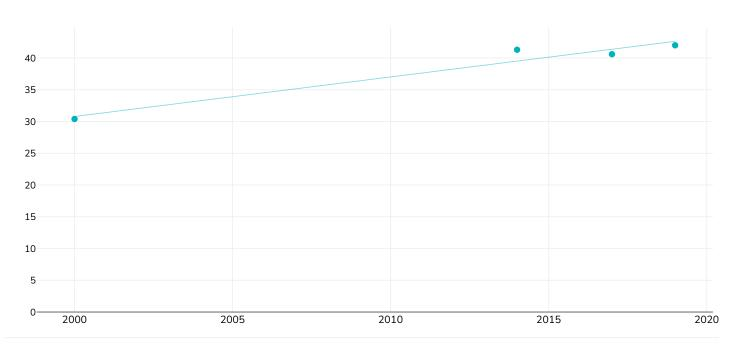
Unless otherwise noted, overweight refers to a BMI between 25kg and 29.9kg/m², obesity refers to a BMI greater than 30kg/m².



## % Adults living with overweight or obesity, 2000-2019

#### Women

Overweight or obesity



Survey type: Self-reported

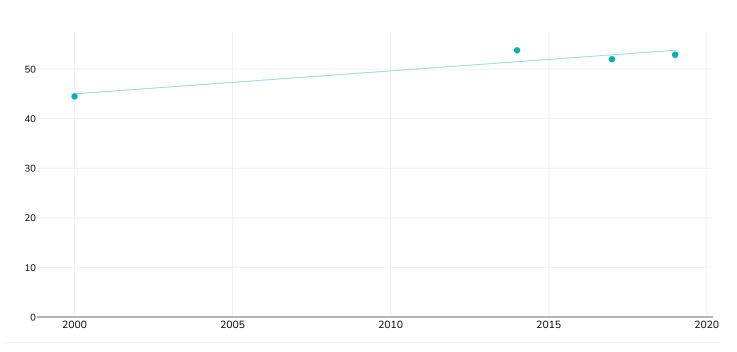
References:

For full details of references visit https://data.worldobesity.org/



#### Men

Overweight or obesity



Survey type: Self-reported

References:

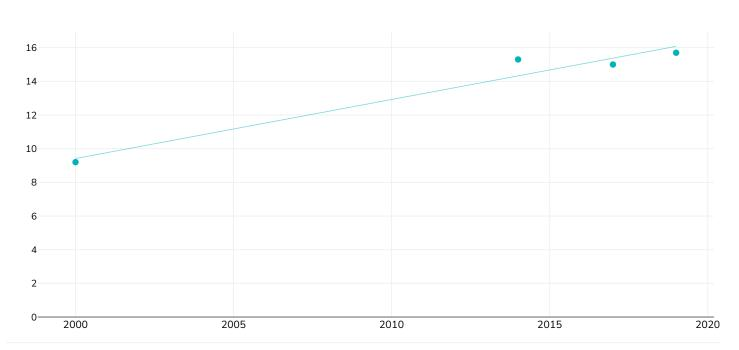
For full details of references visit https://data.worldobesity.org/



# % Adults living with obesity, 2000-2019

#### Women

Obesity



Survey type: Self-reported

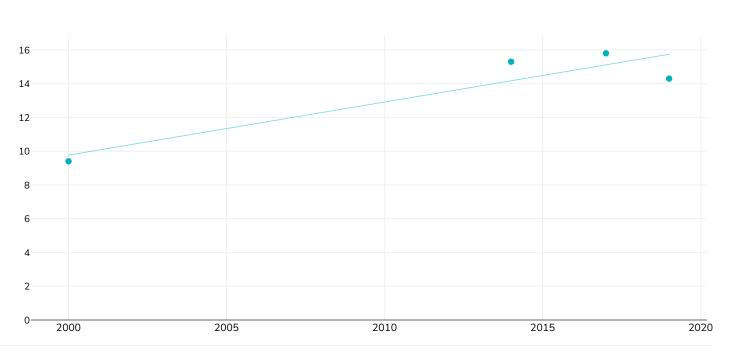
References:

For full details of references visit https://data.worldobesity.org/



#### Men

Obesity



Survey type: Self-reported

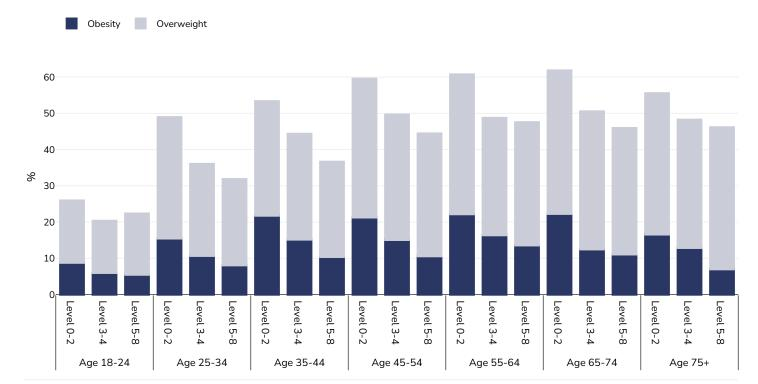
References:

For full details of references visit https://data.worldobesity.org/



## Overweight/obesity by age and education

#### Adults, 2019



Survey type: Self-reported

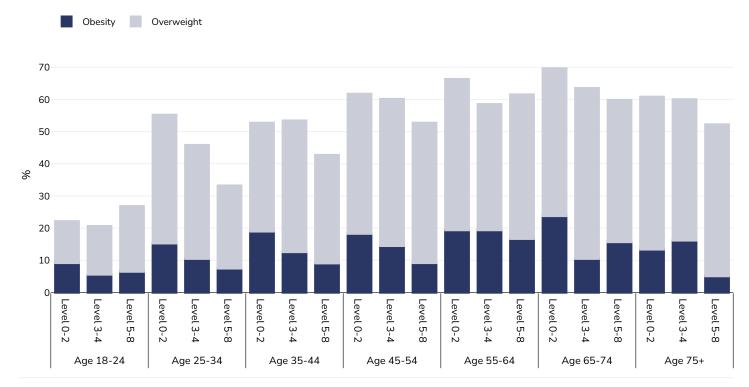
Area National covered:

References: Eurostat 2019. Available at <a href="https://appsso.eurostat.ec.europa.eu/nui/show.do?dataset=hlth\_ehis\_bm1e&lang=en">https://appsso.eurostat.ec.europa.eu/nui/show.do?dataset=hlth\_ehis\_bm1e&lang=en</a> (last

accessed 09.08.21).



## Men, 2019



Survey type: Self-reported

Area National

covered:

References: Eurostat 2019. Available at <a href="https://appsso.eurostat.ec.europa.eu/nui/show.do?dataset=hlth\_ehis\_bm1e&lang=en">https://appsso.eurostat.ec.europa.eu/nui/show.do?dataset=hlth\_ehis\_bm1e&lang=en</a> (last

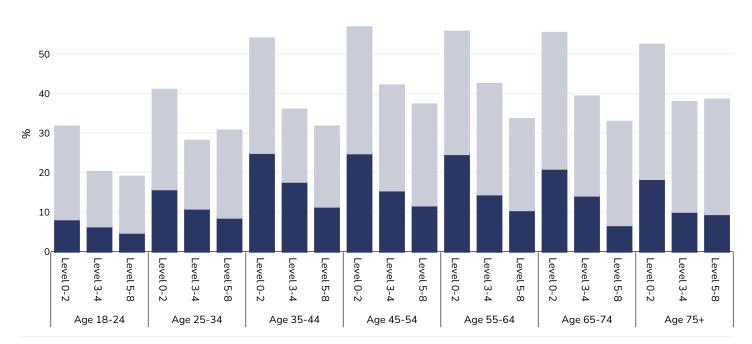
accessed 09.08.21).

 $Unless \ otherwise \ noted, overweight \ refers \ to \ a \ BMI \ between \ 25kg \ and \ 29.9kg/m^2, obesity \ refers \ to \ a \ BMI \ greater \ than \ 30kg/m^2.$ 



#### Women, 2019





Survey type: Self-reported

Area National

covered:

 $References: Eurostat\ 2019.\ Available\ at\ \underline{https://appsso.eurostat.ec.europa.eu/nui/show.do?dataset=hlth\_ehis\_bm1e\&lang=en}\ (last below at all the proposed for the propos$ 

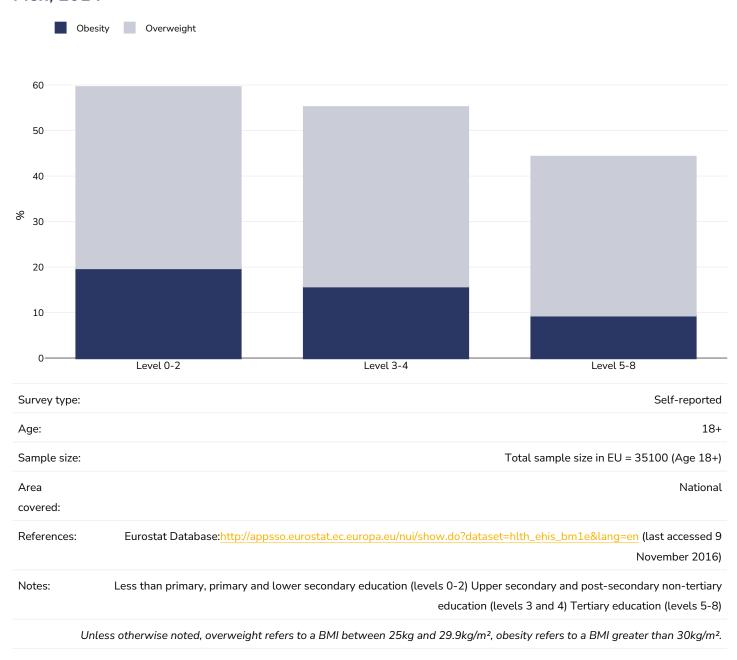
accessed 09.08.21).

 $Unless \ otherwise \ noted, overweight \ refers \ to \ a \ BMI \ between \ 25kg \ and \ 29.9kg/m^2, obesity \ refers \ to \ a \ BMI \ greater \ than \ 30kg/m^2.$ 



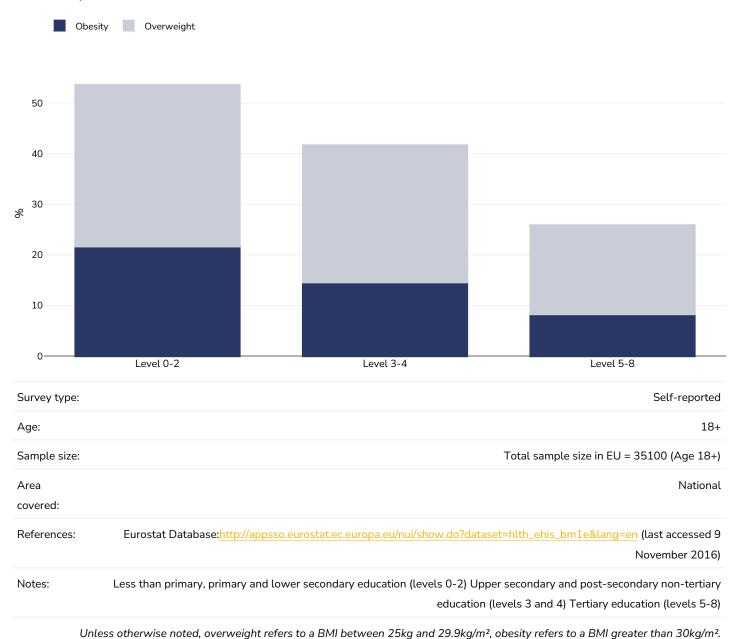
## Overweight/obesity by education

#### Men, 2014



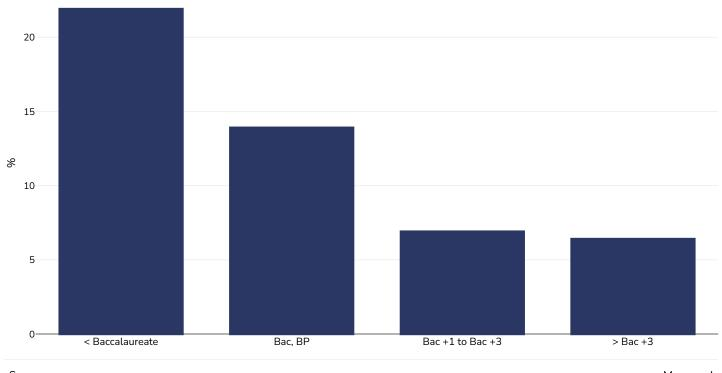


#### Women, 2014





#### Boys, 2015



Survey	Measured
type:	
Age:	6-17
Sample size:	1,104
Area covered:	National

Notes:

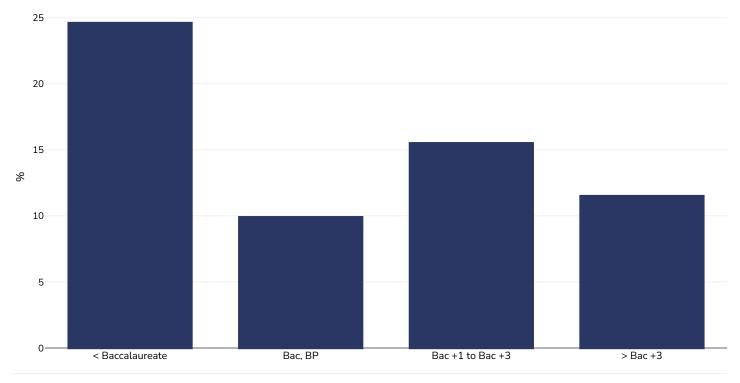
< Baccalaureate = no diploma or certificate of primary studies, Bac, BP = general, technological or vocational baccalaureate, professional or technician, BEA, BEC, EIB, BEH, legal capacity, Bac +1 to Bac +3 = 1st cycle university diploma, bac +3, bachelor's degree, BTS, DUT, DEUG, diploma in social or health professions, diploma in nursing, > Bac +3 = 2nd or 3rd cycle diploma university [including medicine, pharmacy, dental], master,doctorate, engineering degree, diploma of a large school.

Definitions: Parental education.

Cutoffs: IOTF



#### Girls, 2015



Survey	Measured
type:	
Age:	6-17
Sample	1,104
size:	
Area	National
covered:	

Notes:

< Baccalaureate = no diploma or certificate of primary studies, Bac, BP = general, technological or vocational baccalaureate, professional or technician, BEA, BEC, EIB, BEH, legal capacity, Bac +1 to Bac +3 = 1st cycle university diploma, bac +3, bachelor's degree, BTS, DUT, DEUG, diploma in social or health professions, diploma in nursing, > Bac +3 = 2nd or 3rd cycle diploma university [including medicine, pharmacy, dental], master,doctorate, engineering degree, diploma of a large school.

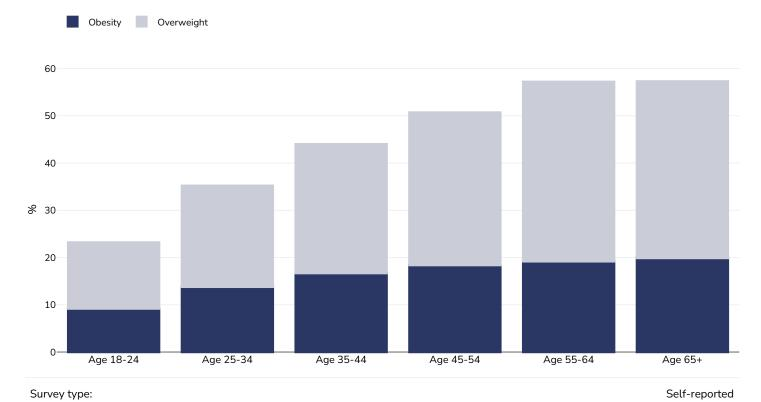
Definitions: Parental education.

Cutoffs: IOTF



## Overweight/obesity by age

#### Adults, 2020



Sample 9598 size:

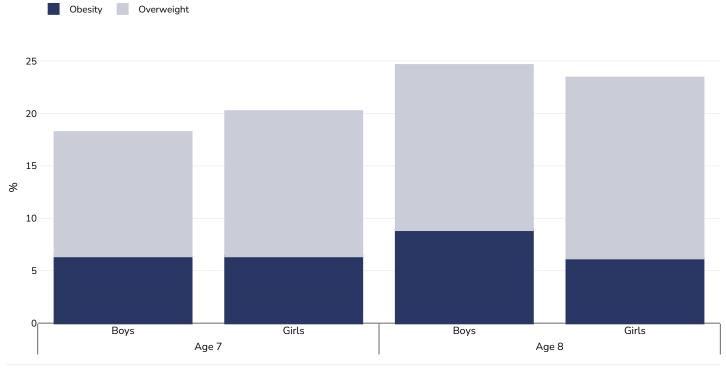
Area National covered:

References:

Fontbonne A, Currie A, Tounian P, Picot MC, Foulatier O, Nedelcu M, Nocca D. Prevalence of Overweight and Obesity in France: The 2020 Obepi-Roche Study by the "Ligue Contre l'Obésité". J Clin Med. 2023 Jan 25;12(3):925. doi: 10.3390/jcm12030925. PMID: 36769573; PMCID: PMC9918095.



#### Children, 2015-2017



Survey	Measured
type:	
Sample size:	4299
Area covered:	National
covered.	

References:

WHO European Childhood Obesity Surveillance Initiative (COSI) Report on the fourth round of data collection, 2015–2017 (2021). Available at: <a href="https://www.euro.who.int/en/health-topics/disease-prevention/nutrition/activities/who-european-childhood-obesity-surveillance-initiative-cosi-publications/who-european-childhood-obesity-surveillance-initiative-cosi-publications/who-european-childhood-obesity-surveillance-initiative-cosi-publications/who-european-childhood-obesity-surveillance-initiative-cosi-publications/who-european-childhood-obesity-surveillance-initiative-cosi-publications/who-european-childhood-obesity-surveillance-initiative-cosi-publications/who-european-childhood-obesity-surveillance-initiative-cosi-publications/who-european-childhood-obesity-surveillance-initiative-cosi-publications/who-european-childhood-obesity-surveillance-initiative-cosi-publications/who-european-childhood-obesity-surveillance-initiative-cosi-publications/who-european-childhood-obesity-surveillance-initiative-cosi-publications/who-european-childhood-obesity-surveillance-initiative-cosi-publications/who-european-childhood-obesity-surveillance-initiative-cosi-publications/who-european-childhood-obesity-surveillance-initiative-cosi-publications/who-european-childhood-obesity-surveillance-initiative-cosi-publications/who-european-childhood-obesity-surveillance-initiative-cosi-publications/who-european-childhood-obesity-surveillance-initiative-cosi-publications/who-european-childhood-obesity-surveillance-initiative-cosi-publications/who-european-childhood-obesity-surveillance-initiative-cosi-publications/who-european-childhood-obesity-surveillance-initiative-cosi-publications/who-european-childhood-obesity-surveillance-initiative-cosi-publications/who-european-childhood-obesity-surveillance-initiative-cosi-publications/who-european-childhood-obesity-surveillance-initiative-cosi-publications/who-european-childhood-obesity-surveillance-initiative-cosi-publications/who-european-childhood-obesity-surveillance-initiative-cosi-pu

report-on-the-fourth-round-of-data-collection, -20152017-2021. Accessed 19.05.21.

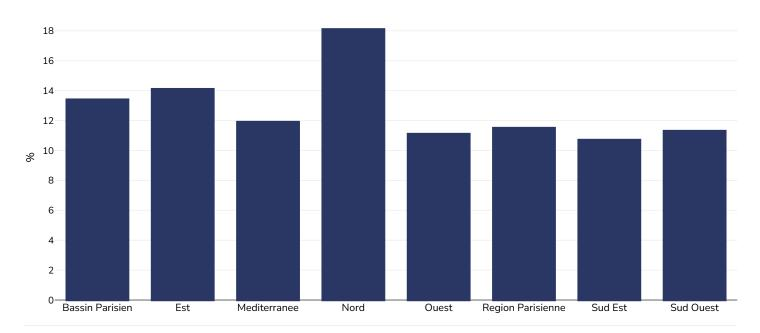
Cutoffs: WHO



# Overweight/obesity by region

#### Adults, 2006

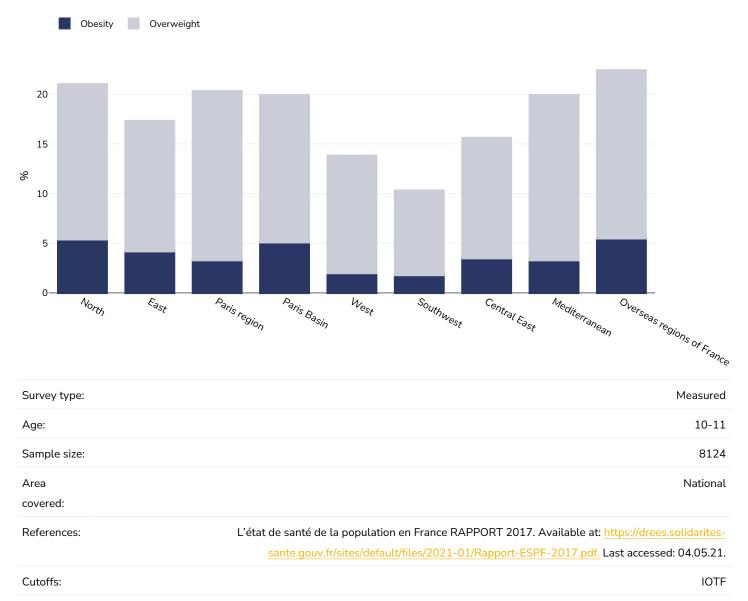




Survey type:	Self-reported
Age:	15+
Sample size:	22374
Area covered:	National
References:	ObÉpi-Roche 2006. 4ème enquête épidémiologique nationalesurl'obésité et le surpoids en France



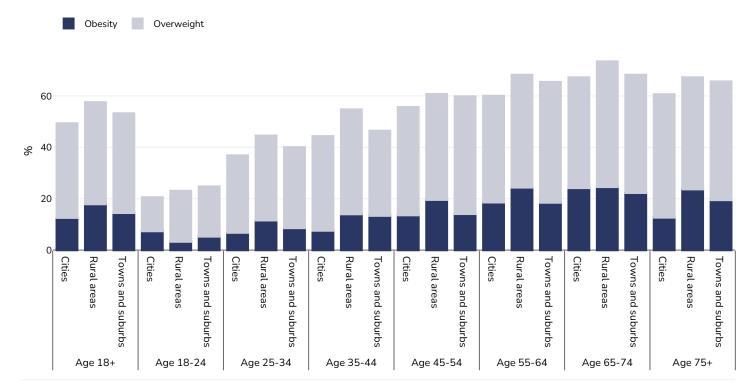
## Boys, 2014-2015





## Overweight/obesity by age and region

#### Men, 2014



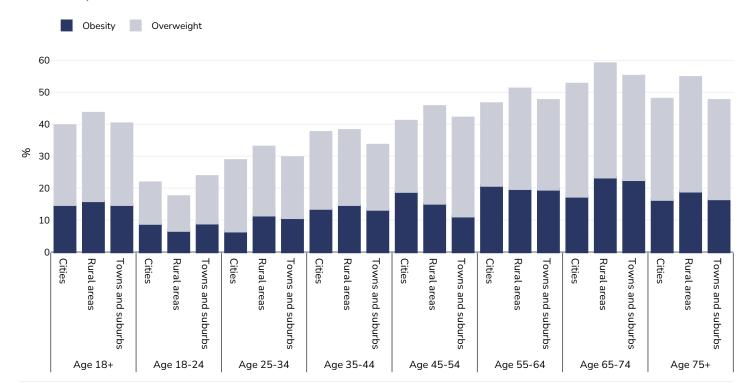
Survey type: Self-reported

Area covered: National

References: Eurostat http://appsso.eurostat.ec.europa.eu/nui/show.do?dataset=hlth\_ehis\_bm1u&lang=en (last accessed 25.08.20)



#### Women, 2014



Survey type: Self-reported

Area covered: National

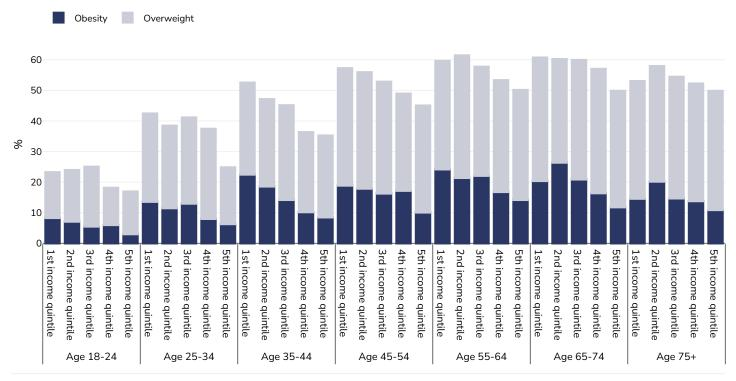
References:

Eurostat <a href="http://appsso.eurostat.ec.europa.eu/nui/show.do?dataset=hlth\_ehis\_bm1u&lang=en">http://appsso.eurostat.ec.europa.eu/nui/show.do?dataset=hlth\_ehis\_bm1u&lang=en</a> (last accessed 25.08.20)



## Overweight/obesity by age and socio-economic group

#### Adults, 2019



Survey type: Self-reported

Area National

covered:

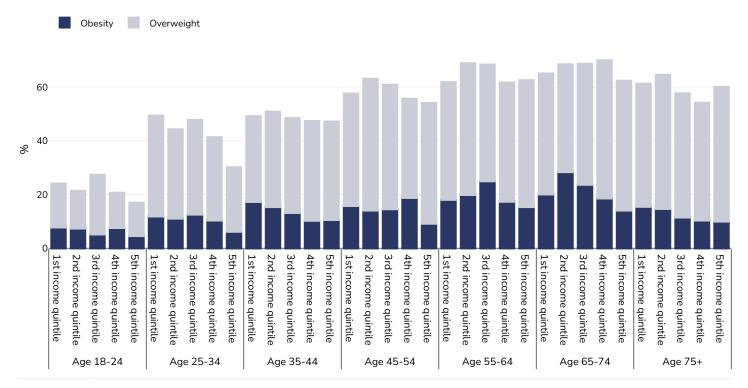
References:

Eurostat 2019. Available at <a href="https://appsso.eurostat.ec.europa.eu/nui/show.do?dataset=hlth\_ehis\_bm1i&lang=en">https://appsso.eurostat.ec.europa.eu/nui/show.do?dataset=hlth\_ehis\_bm1i&lang=en</a> (last

accessed 09.08.21).



#### Men, 2019



Survey type: Self-reported

Area National

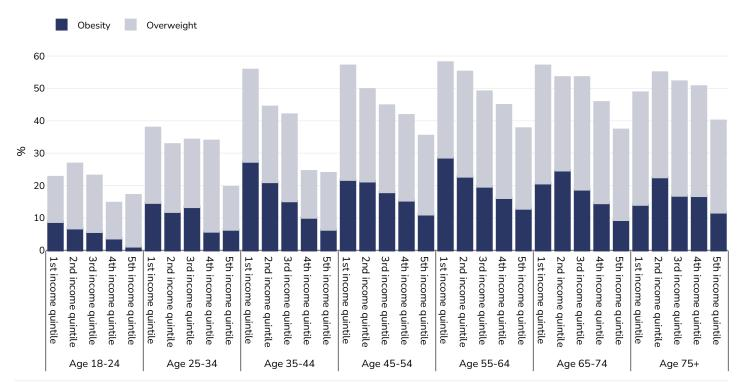
covered:

References: Eurostat 2019. Available at <a href="https://appsso.eurostat.ec.europa.eu/nui/show.do?dataset=hlth\_ehis\_bm1i&lang=en">https://appsso.eurostat.ec.europa.eu/nui/show.do?dataset=hlth\_ehis\_bm1i&lang=en</a> (last

accessed 09.08.21).



#### Women, 2019



Survey type:

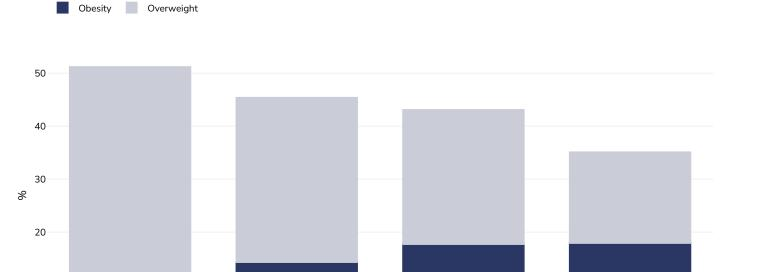
Area
Covered:

References: Eurostat 2019. Available at <a href="https://appsso.eurostat.ec.europa.eu/nui/show.do?dataset=hlth\_ehis\_bm1i&lang=en">https://appsso.eurostat.ec.europa.eu/nui/show.do?dataset=hlth\_ehis\_bm1i&lang=en</a> (last accessed 09.08.21).



## Overweight/obesity by socio-economic group

#### Adults, 2020



Survey type:	Self-reported
Age:	18+
Sample size:	9598
Area covered:	National

Clerks

References:

10

Factory workers or equivalent

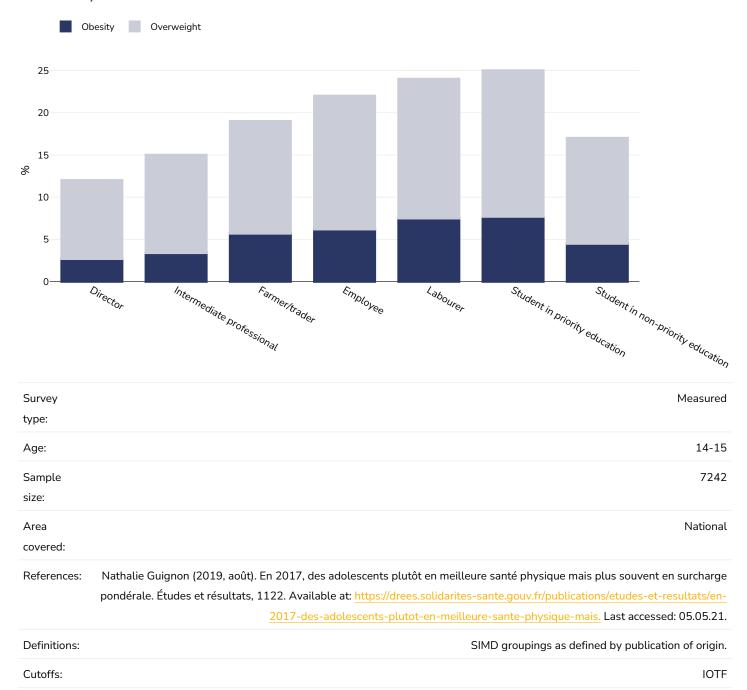
Fontbonne A, Currie A, Tounian P, Picot MC, Foulatier O, Nedelcu M, Nocca D. Prevalence of Overweight and Obesity in France: The 2020 Obepi-Roche Study by the "Ligue Contre l'Obésité". J Clin Med. 2023 Jan 25;12(3):925. doi: 10.3390/jcm12030925. PMID: 36769573; PMCID: PMC9918095.

Intermediate jobs

Managers or people in equivalent positions



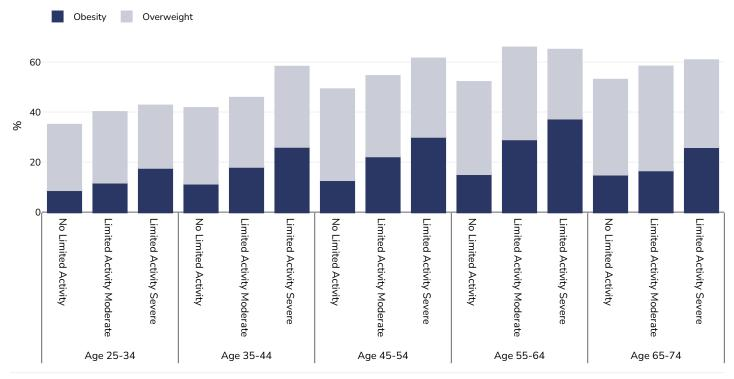
#### Children, 2016-2017





## Overweight/obesity by age and limited activity

#### Adults, 2014



Survey type: Self-reported

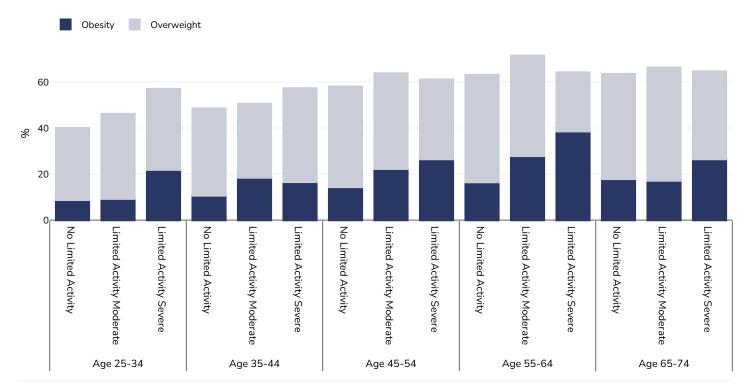
Area covered: National

References:

Eurostat 2014 available at https://appsso.eurostat.ec.europa.eu/nui/submitViewTableAction.do (last accessed 06.10.21)



#### Men, 2014



Survey type: Self-reported

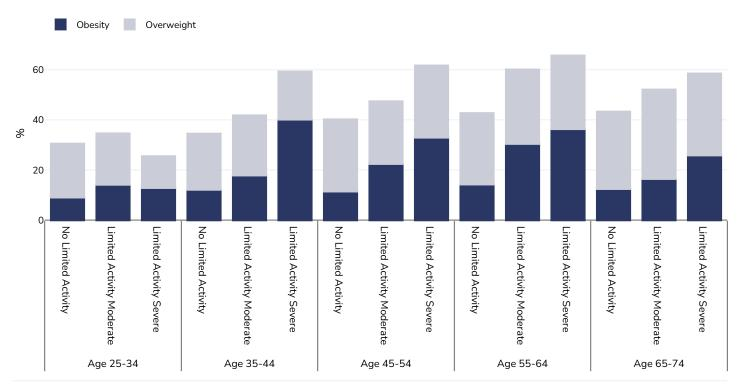
Area covered: National

References:

Eurostat 2014 available at <a href="https://appsso.eurostat.ec.europa.eu/nui/submitViewTableAction.do">https://appsso.eurostat.ec.europa.eu/nui/submitViewTableAction.do</a> (last accessed 06.10.21)



#### Women, 2014



Survey type: Self-reported

Area covered: National

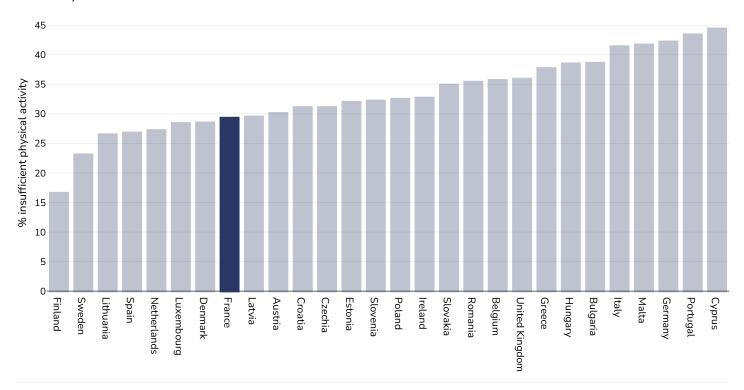
References:

 $Eurostat\ 2014\ available\ at\ \underline{https://appsso.eurostat.ec.europa.eu/nui/submitViewTableAction.do}\ (last\ accessed\ 06.10.21)$ 



## Insufficient physical activity

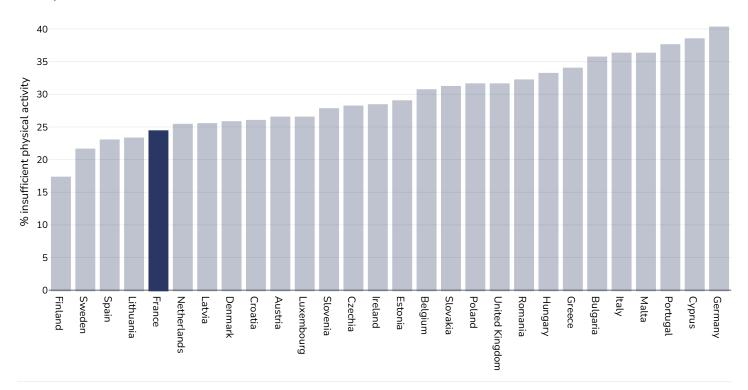
#### Adults, 2016



References: Guthold R, Stevens GA, Riley LM, Bull FC. Worldwide trends in insufficient physical activity from 2001 to 2016: a pooled analysis of 358 population-based surveys with 1.9 million participants. Lancet 2018 <a href="http://dx.doi.org/10.1016/S2214-109X">http://dx.doi.org/10.1016/S2214-109X</a>
(18)30357-7



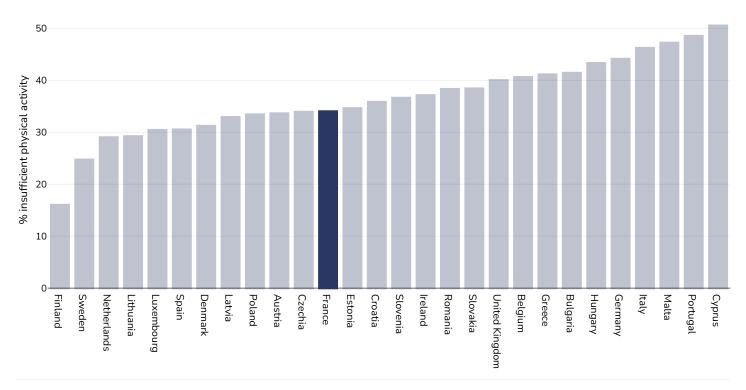
#### Men, 2016



References: Guthold R, Stevens GA, Riley LM, Bull FC. Worldwide trends in insufficient physical activity from 2001 to 2016: a pooled analysis of 358 population-based surveys with 1.9 million participants. Lancet 2018 <a href="http://dx.doi.org/10.1016/S2214-109X">http://dx.doi.org/10.1016/S2214-109X</a>
(18)30357-7



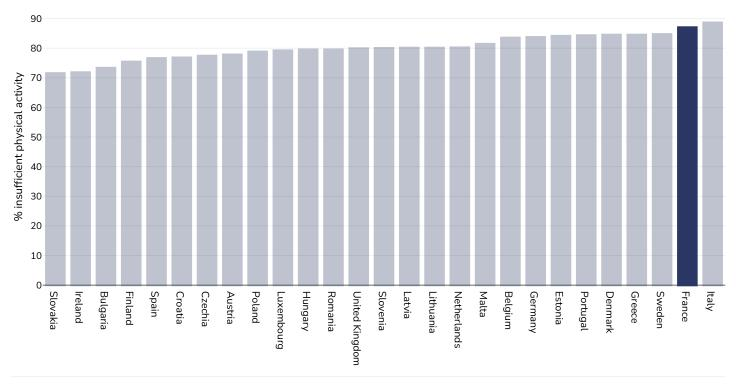
## Women, 2016



References: Guthold R, Stevens GA, Riley LM, Bull FC. Worldwide trends in insufficient physical activity from 2001 to 2016: a pooled analysis of 358 population-based surveys with 1.9 million participants. Lancet 2018 <a href="http://dx.doi.org/10.1016/S2214-109X">http://dx.doi.org/10.1016/S2214-109X</a>
(18)30357-7



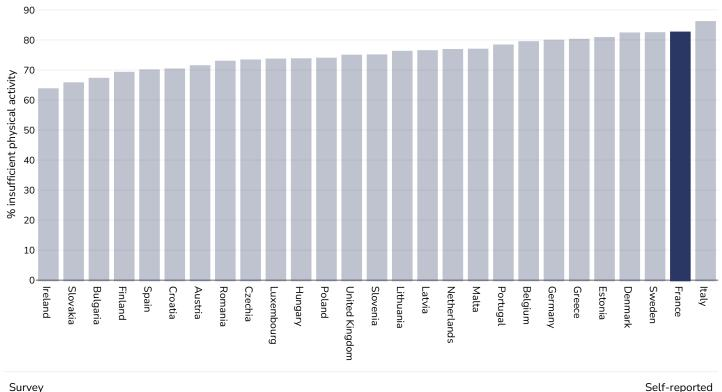
## Children, 2016



Survey	Self-reported
type:	
Age:	11-17
References:	Global Health Observatory data repository, World Health Organisation, <a href="https://apps.who.int/gho/data/node.main.A893ADO?lang=en">https://apps.who.int/gho/data/node.main.A893ADO?lang=en</a> (last accessed 16.03.21)
Notes:	% of school going adolescents not meeting WHO recommendations on Physical Activity for Health, i.e. doing less than 60 minutes of moderate- to vigorous-intensity physical activity daily.
Definitions:	% Adolescents insufficiently active (age standardised estimate)



## Boys, 2016



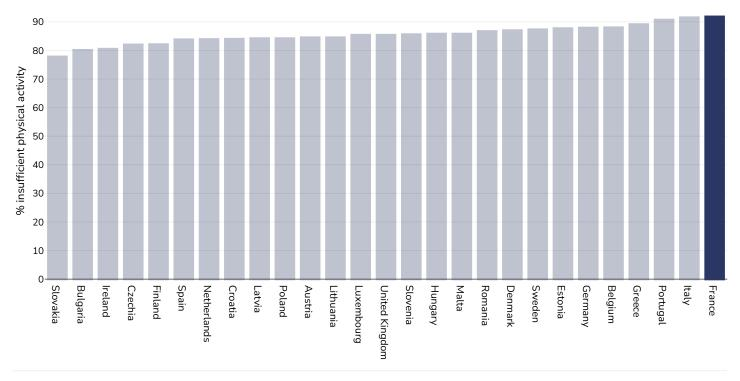
Survey	Self-reported
type:	
Age:	11-17
References:	Global Health Observatory data repository, World Health Organisation, <a href="https://apps.who.int/gho/data/node.main.A893ADO?lang=en">https://apps.who.int/gho/data/node.main.A893ADO?lang=en</a> (last accessed 16.03.21)
Notes:	% of school going adolescents not meeting WHO recommendations on Physical Activity for Health, i.e. doing less than 60

minutes of moderate- to vigorous-intensity physical activity daily.

Definitions: % Adolescents insufficiently active (age standardised estimate)



## Girls, 2016

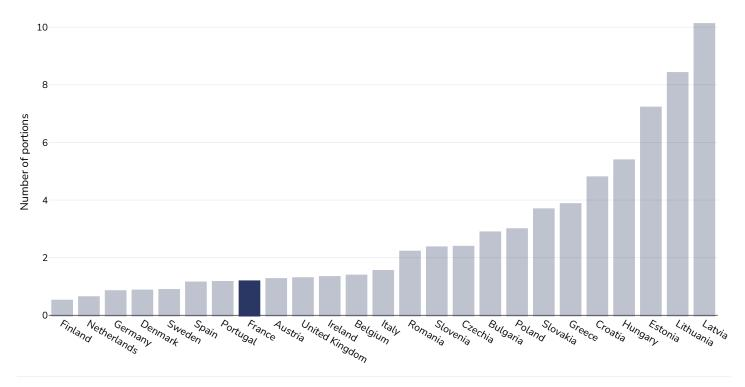


Survey	Self-reported
type:	
Age:	11-17
References:	Global Health Observatory data repository, World Health Organisation, <a href="https://apps.who.int/gho/data/node.main.A893ADO?lang=en">https://apps.who.int/gho/data/node.main.A893ADO?lang=en</a> (last accessed 16.03.21)
Notes:	% of school going adolescents not meeting WHO recommendations on Physical Activity for Health, i.e. doing less than 60 minutes of moderate- to vigorous-intensity physical activity daily.
Definitions:	% Adolescents insufficiently active (age standardised estimate)



### Sugar consumption

#### Adults, 2016



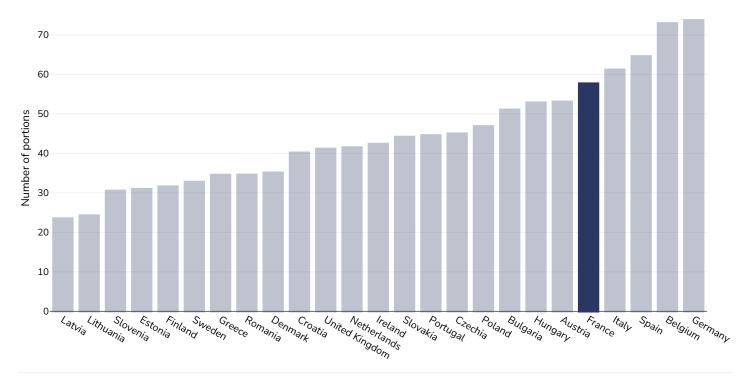
References: Source: Euromonitor International

Definitions: Sugar consumption (Number of 500g sugar portions/person/month)



### Estimated per capita sugar sweetened beverages intake

### Adults, 2016



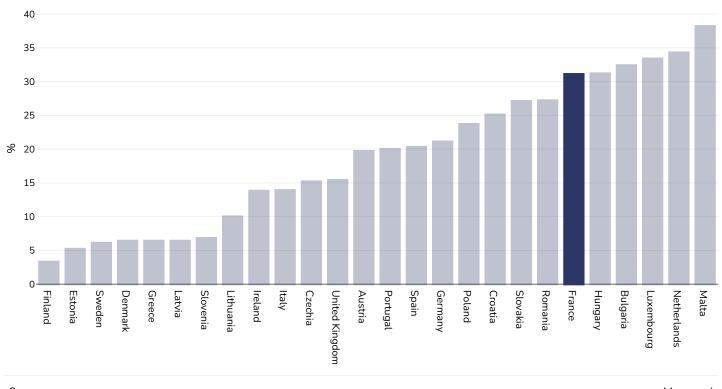
References:

Source: Euromonitor International



### Prevalence of at least daily carbonated soft drink consumption

#### Children, 2014



Survey Measured type:

References:

World Health Organization. (2017). Adolescent obesity and related behaviours: Trends and inequalities in the who european region, 2002-2014: observations from the Health Behavior in School-aged Children (HBSC) WHO collaborative crossnational study (J. Inchley, D. Currie, J. Jewel, J. Breda, & V. Barnekow, Eds.). World Health Organization. Sourced from Food Systems Dashboard <a href="http://www.foodsystemsdashboard.org">http://www.foodsystemsdashboard.org</a>

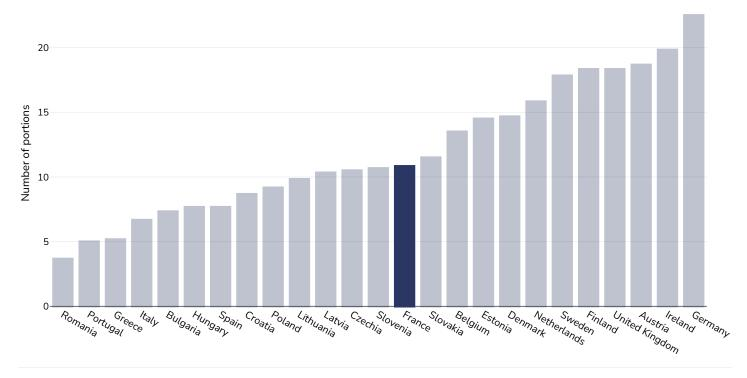
Notes: 15-year-old adolescents

Definitions: Prevalence of at least daily carbonated soft drink consumption (% of at least daily carbonated soft drink consumption)



## Prevalence of confectionery consumption

#### Adults, 2016



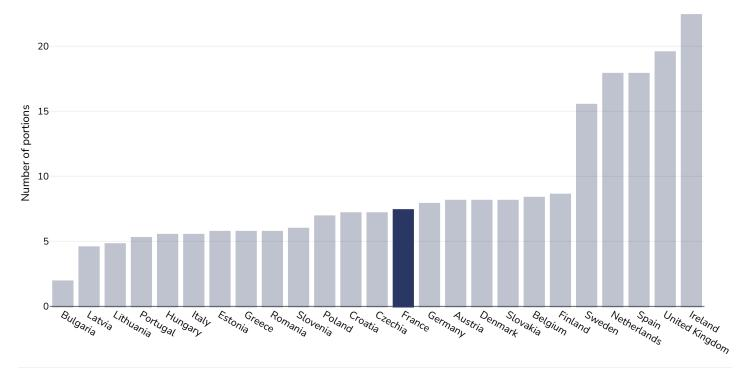
References: Source: Euromonitor International

Definitions: Prevalence of confectionery consumption (Number of 50g confectionery portions/person/month)



### Prevalence of sweet/savoury snack consumption

#### Adults, 2016



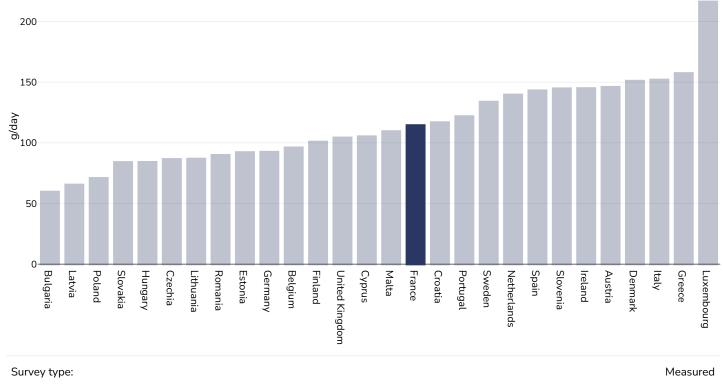
References: Source: Euromonitor International

Definitions: Prevalence of sweet/savoury snack consumption (Number of 35g sweet/savoury snack portions/person/month)



## Estimated per capita fruit intake

#### Adults, 2017



Survey type: Measured

Age: 25+

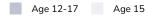
References: Global Burden of Disease, the Institute for Health Metrics and Evaluation <a href="http://ghdx.healthdata.org/">http://ghdx.healthdata.org/</a>

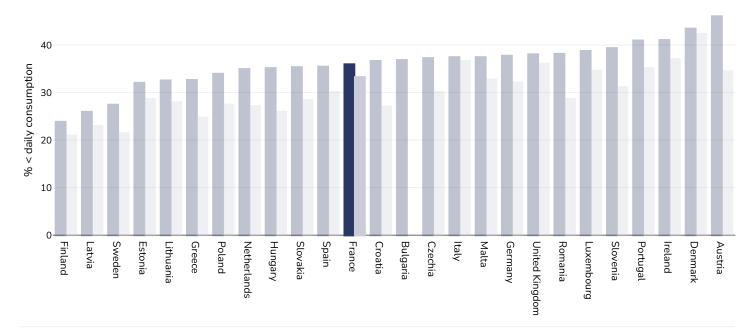
Definitions: Estimated per-capita fruit intake (g/day)



### Prevalence of less than daily fruit consumption

#### Children, 2014





Survey Measured type:

References:

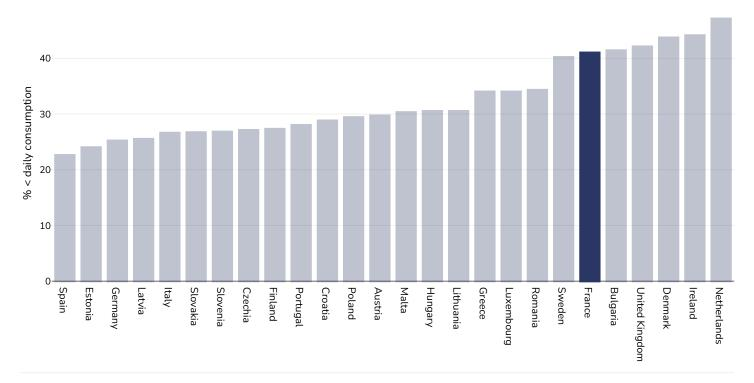
Global School-based Student Health Surveys. Beal et al (2019). Global Patterns of Adolescent Fruit, Vegetable, Carbonated Soft Drink, and Fast-food consumption: A meta-analysis of global school-based student health surveys. Food and Nutrition Bulletin. <a href="https://doi.org/10.1177/0379572119848287">https://doi.org/10.1177/0379572119848287</a>. Sourced from Food Systems Dashboard <a href="https://www.foodsystemsdashboard.org/food-systemsdashboard.org/fo

Definitions: Prevalence of less-than-daily fruit consumption (% less-than-daily fruit consumption)



### Prevalence of less than daily vegetable consumption

#### Children, 2014



Survey Measured

type:

Age: 12-17

References:

Beal et al. (2019). Global Patterns of Adolescent Fruit, Vegetable, Carbonated Soft Drink, and Fast-food consumption: A meta-analysis of global school-based student health surveys. Food and Nutrition Bulletin.

https://doi.org/10.1177/0379572119848287 sourced from Food Systems Dashboard

http://www.foodsystemsdashboard.org/food-system

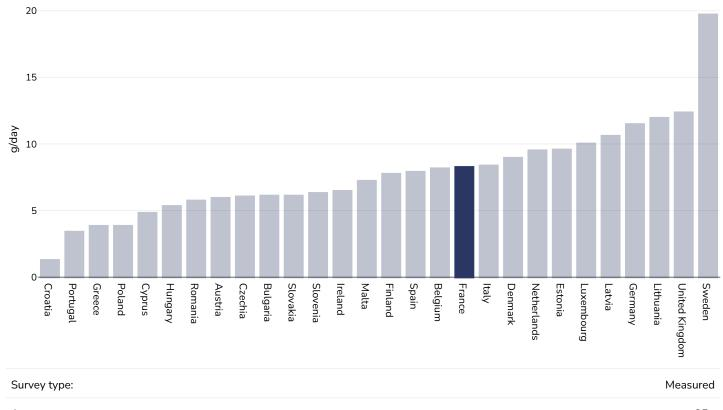
Definitions:

Prevalence of less-than-daily vegetable consumption (% less-than-daily vegetable consumption)



# Estimated per-capita processed meat intake

### Adults, 2017

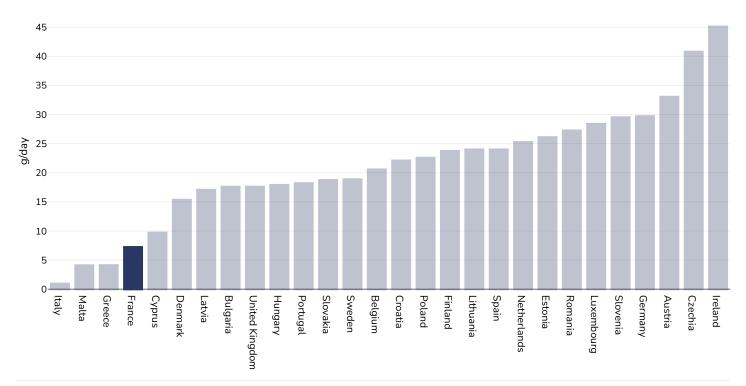


Survey type:	Measured
Age:	25+
References:	Global Burden of Disease, the Institute for Health Metrics and Evaluation <a href="http://ghdx.healthdata.org/">http://ghdx.healthdata.org/</a>
Definitions:	Estimated per-capita processed meat intake (g per day)



# Estimated per capita whole grains intake

# Adults, 2017

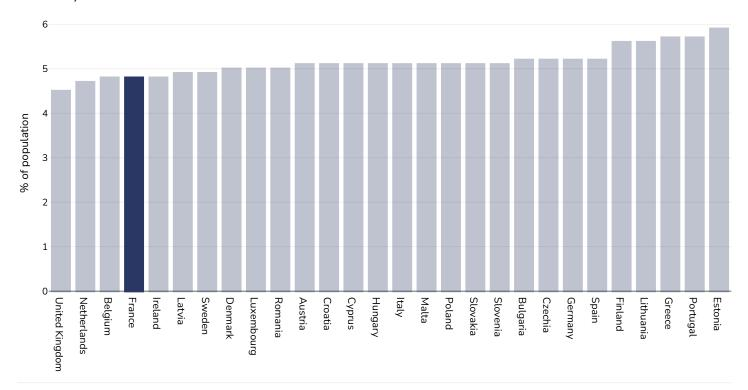


Survey type:	Measured
Age:	25+
References:	Global Burden of Disease, the Institute for Health Metrics and Evaluation <a href="http://ghdx.healthdata.org/">http://ghdx.healthdata.org/</a>
Definitions:	Estimated per-capita whole grains intake (g/day)



### Mental health - depression disorders

#### Adults, 2015



References:

Prevalence data from Global Burden of Disease study 2015 (<a href="http://ghdx.healthdata.org">http://ghdx.healthdata.org</a>) published in: Depression and Other Common Mental Disorders: Global Health Estimates. Geneva: World Health Organization; 2017. Licence: CC BY-NC-SA 3.0 IGO.

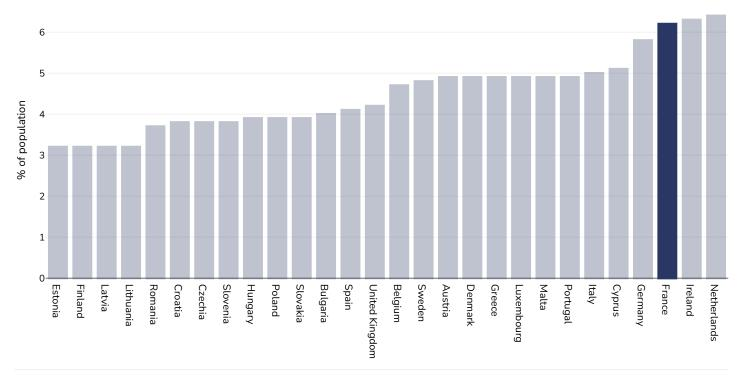
Definitions:

% of population with depression disorders



### Mental health - anxiety disorders

### Adults, 2015



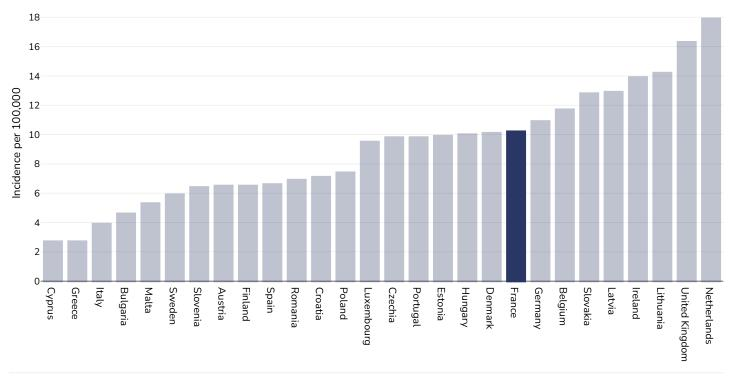
References: Prevalence data from Global Burden of Disease study 2015 (<a href="http://ghdx.healthdata.org">http://ghdx.healthdata.org</a>) published in: Depression and Other Common Mental Disorders: Global Health Estimates. Geneva: World Health Organization; 2017. Licence: CC BY-NC-SA 3.0 IGO.

Definitions: % of population with anxiety disorders



### Oesophageal cancer

#### Men, 2020



Age: 20+

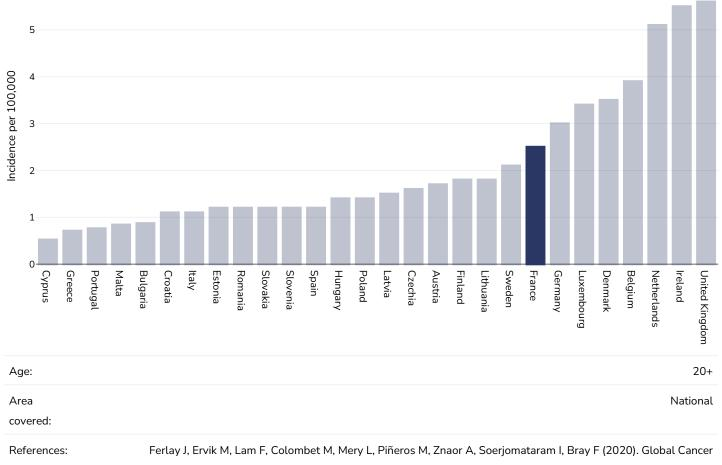
Area National covered:

References:

Ferlay J, Ervik M, Lam F, Colombet M, Mery L, Piñeros M, Znaor A, Soerjomataram I, Bray F (2020). Global Cancer Observatory: Cancer Today. Lyon, France: International Agency for Research on Cancer. Available from:

https://gco.iarc.fr/today, accessed 10.01.2137





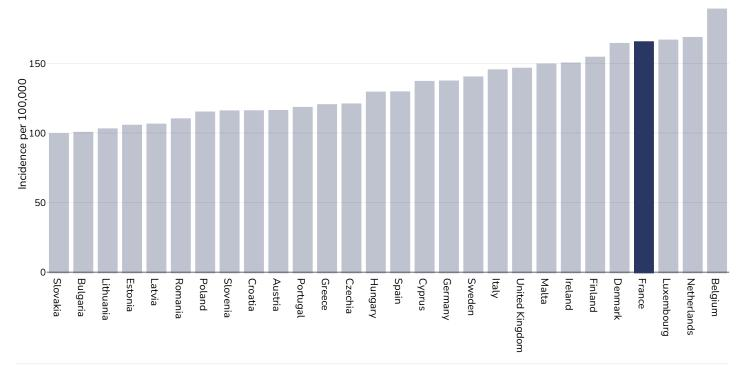
Observatory: Cancer Today. Lyon, France: International Agency for Research on Cancer. Available from:

https://gco.iarc.fr/today, accessed 10.01.2137



#### **Breast cancer**

#### Women, 2020



Age: 20+

Area National covered:

References:

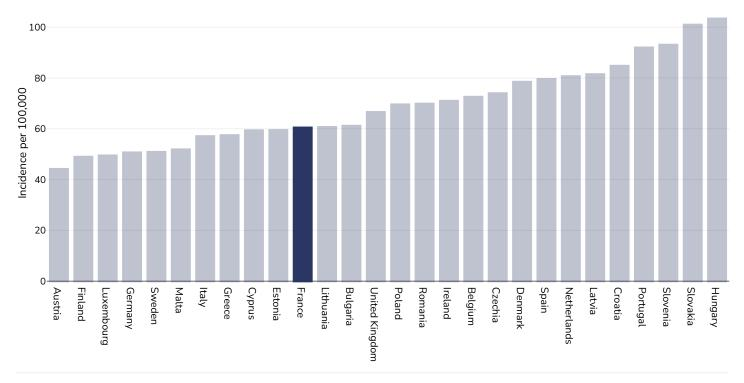
Ferlay J, Ervik M, Lam F, Colombet M, Mery L, Piñeros M, Znaor A, Soerjomataram I, Bray F (2020). Global Cancer Observatory: Cancer Today. Lyon, France: International Agency for Research on Cancer. Available from:

https://gco.iarc.fr/today, accessed 10.01.2137



#### Colorectal cancer

#### Men, 2020



Age: 20+

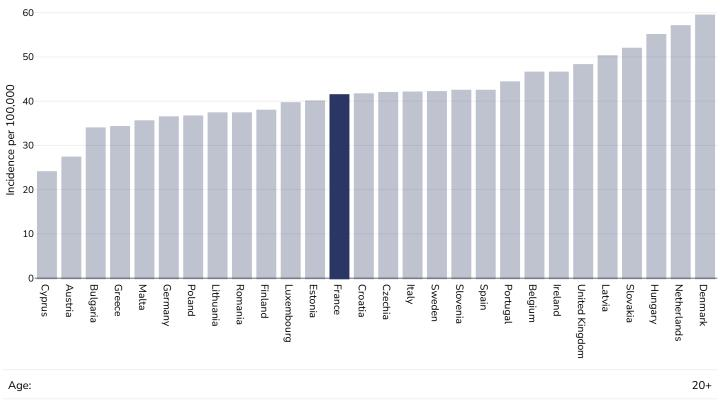
Area National covered:

References:

Ferlay J, Ervik M, Lam F, Colombet M, Mery L, Piñeros M, Znaor A, Soerjomataram I, Bray F (2020). Global Cancer Observatory: Cancer Today. Lyon, France: International Agency for Research on Cancer. Available from:

https://gco.iarc.fr/today, accessed 10.01.2137





National Area

covered:

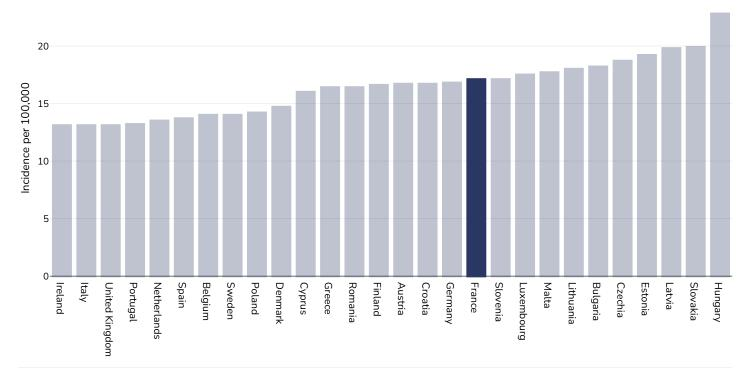
Ferlay J, Ervik M, Lam F, Colombet M, Mery L, Piñeros M, Znaor A, Soerjomataram I, Bray F (2020). Global Cancer References: Observatory: Cancer Today. Lyon, France: International Agency for Research on Cancer. Available from:

https://gco.iarc.fr/today, accessed 10.01.2137



#### Pancreatic cancer

#### Men, 2020



Age: 20+

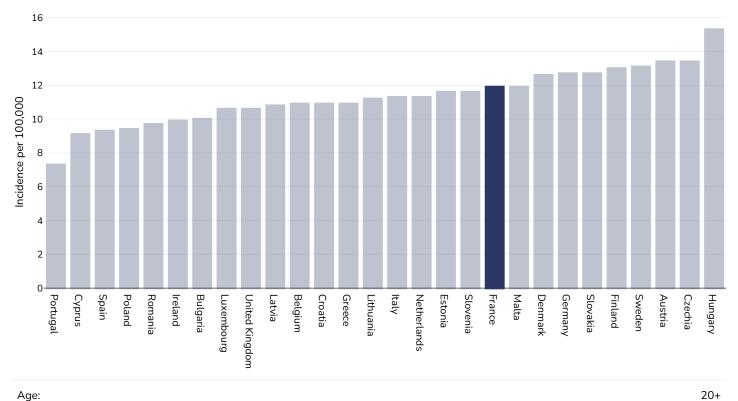
Area National covered:

References:

Ferlay J, Ervik M, Lam F, Colombet M, Mery L, Piñeros M, Znaor A, Soerjomataram I, Bray F (2020). Global Cancer Observatory: Cancer Today. Lyon, France: International Agency for Research on Cancer. Available from:

https://gco.iarc.fr/today, accessed 10.01.2137





Age:

National Area

covered:

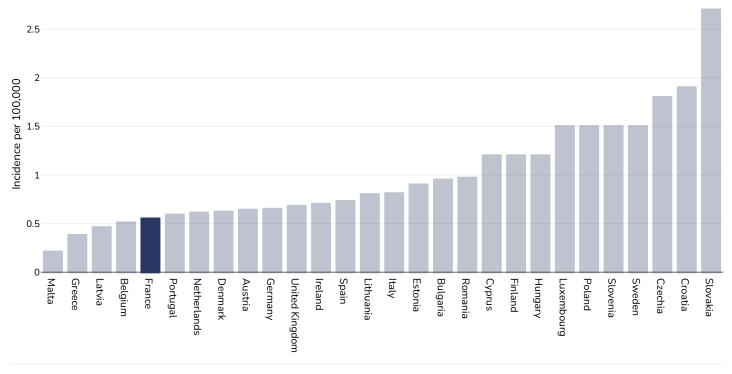
Ferlay J, Ervik M, Lam F, Colombet M, Mery L, Piñeros M, Znaor A, Soerjomataram I, Bray F (2020). Global Cancer References: Observatory: Cancer Today. Lyon, France: International Agency for Research on Cancer. Available from:

https://gco.iarc.fr/today, accessed 10.01.2137



### Gallbladder cancer

#### Men, 2020



Age: 20+

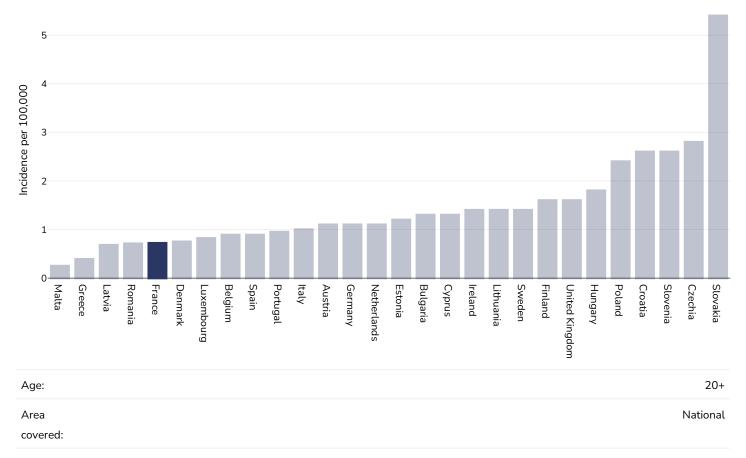
Area National covered:

References:

Ferlay J, Ervik M, Lam F, Colombet M, Mery L, Piñeros M, Znaor A, Soerjomataram I, Bray F (2020). Global Cancer Observatory: Cancer Today. Lyon, France: International Agency for Research on Cancer. Available from:

https://gco.iarc.fr/today, accessed 10.01.2137





References:

Ferlay J, Ervik M, Lam F, Colombet M, Mery L, Piñeros M, Znaor A, Soerjomataram I, Bray F (2020). Global Cancer Observatory: Cancer Today. Lyon, France: International Agency for Research on Cancer. Available from:

https://gco.iarc.fr/today, accessed 10.01.2137

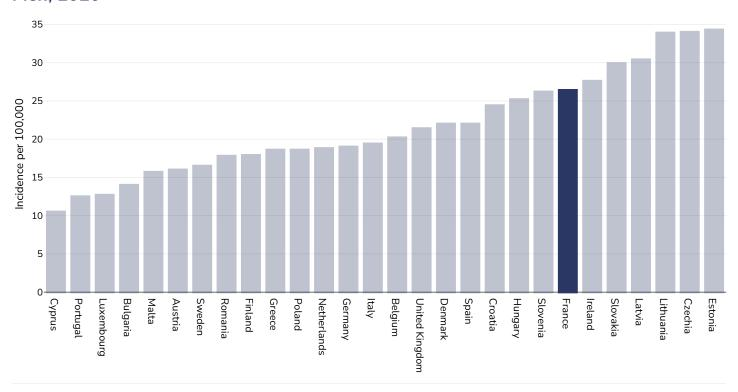
Definitions:

Age-standardized indicence rates per 100 000



### Kidney cancer

#### Men, 2020



Age: 20+

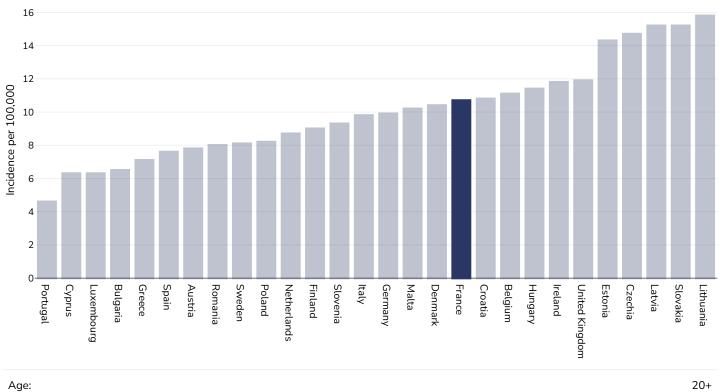
Area National covered:

References:

Ferlay J, Ervik M, Lam F, Colombet M, Mery L, Piñeros M, Znaor A, Soerjomataram I, Bray F (2020). Global Cancer Observatory: Cancer Today. Lyon, France: International Agency for Research on Cancer. Available from:

https://gco.iarc.fr/today, accessed 10.01.2137





Area National

covered:

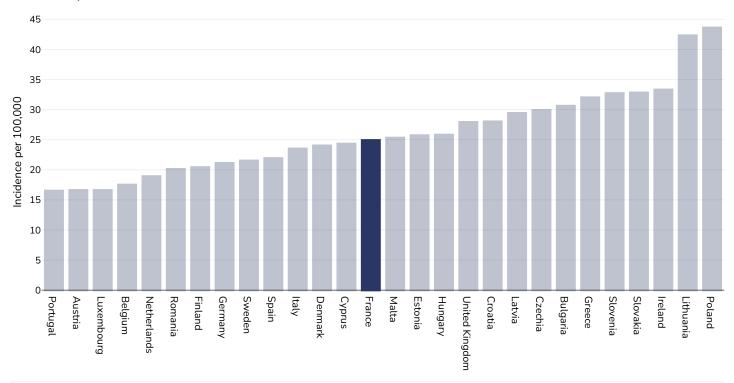
References: Ferlay J, Ervik M, Lam F, Colombet M, Mery L, Piñeros M, Znaor A, Soerjomataram I, Bray F (2020). Global Cancer Observatory: Cancer Today. Lyon, France: International Agency for Research on Cancer. Available from:

https://gco.iarc.fr/today, accessed 10.01.2137



#### Cancer of the uterus

#### Women, 2020



Age: 20+

Area National covered:

References:

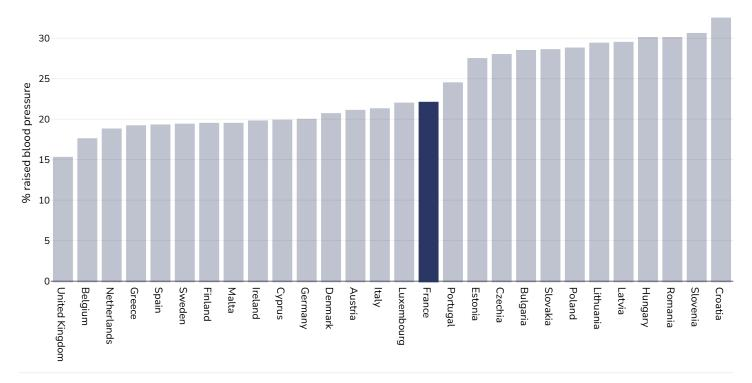
Ferlay J, Ervik M, Lam F, Colombet M, Mery L, Piñeros M, Znaor A, Soerjomataram I, Bray F (2020). Global Cancer Observatory: Cancer Today. Lyon, France: International Agency for Research on Cancer. Available from:

https://gco.iarc.fr/today, accessed 10.01.2137



### Raised blood pressure

#### Adults, 2015



References:

Global Health Observatory data repository, World Health Organisation,

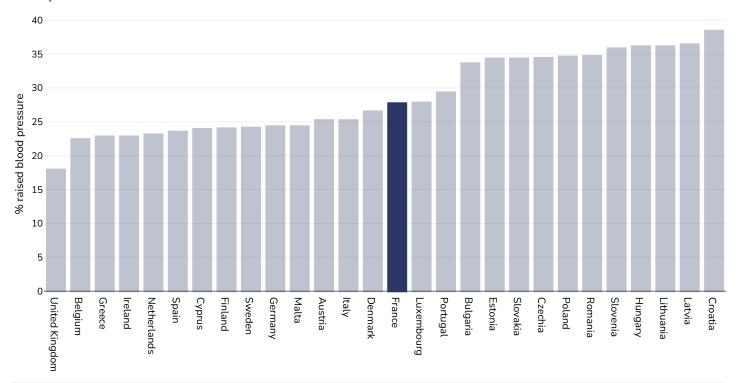
http://apps.who.int/gho/data/node.main.A875?lang=en

Definitions:

Age Standardised estimated % Raised blood pressure 2015 (SBP>=140 OR DBP>=90).



#### Men, 2015



References:

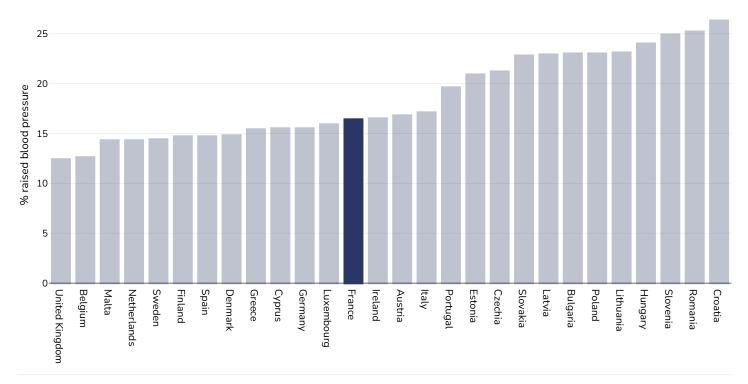
Global Health Observatory data repository, World Health Organisation,

http://apps.who.int/gho/data/node.main.A875?lang=en

Definitions:

Age Standardised estimated % Raised blood pressure 2015 (SBP>=140 OR DBP>=90).





References:

Global Health Observatory data repository, World Health Organisation,

http://apps.who.int/gho/data/node.main.A875?lang=en

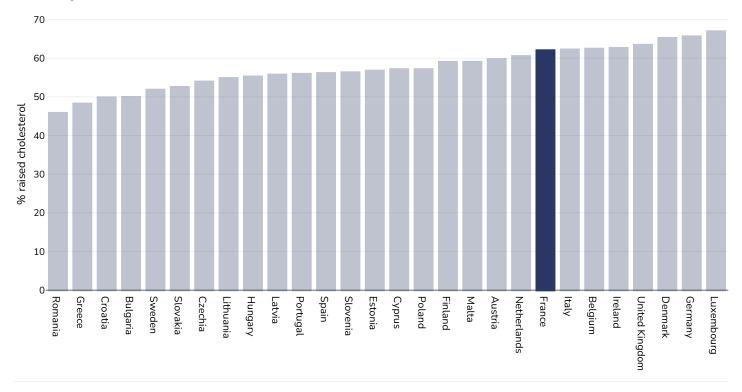
Definitions:

Age Standardised estimated % Raised blood pressure 2015 (SBP>=140 OR DBP>=90).



#### Raised cholesterol

#### Adults, 2008



References:

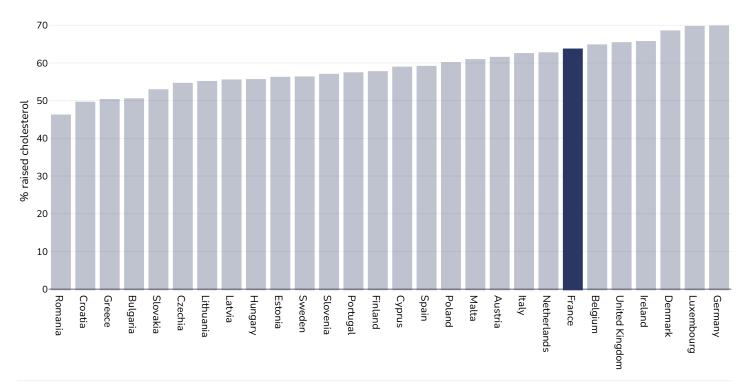
Global Health Observatory data repository, World Health Organisation, <a href="http://apps.who.int/gho/data/node.main.A885">http://apps.who.int/gho/data/node.main.A885</a>

Definitions:

% Raised total cholesterol (>= 5.0 mmol/L) (age-standardized estimate).



#### Men, 2008

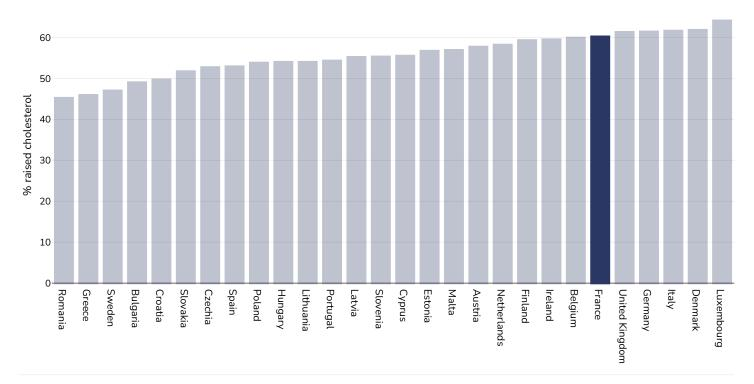


References: Global Health Observatory data repository, World Health Organisation, <a href="http://apps.who.int/gho/data/node.main.A885">http://apps.who.int/gho/data/node.main.A885</a>

Definitions:

% Raised total cholesterol (>= 5.0 mmol/L) (age-standardized estimate).





References:

Global Health Observatory data repository, World Health Organisation, <a href="http://apps.who.int/gho/data/node.main.A885">http://apps.who.int/gho/data/node.main.A885</a>

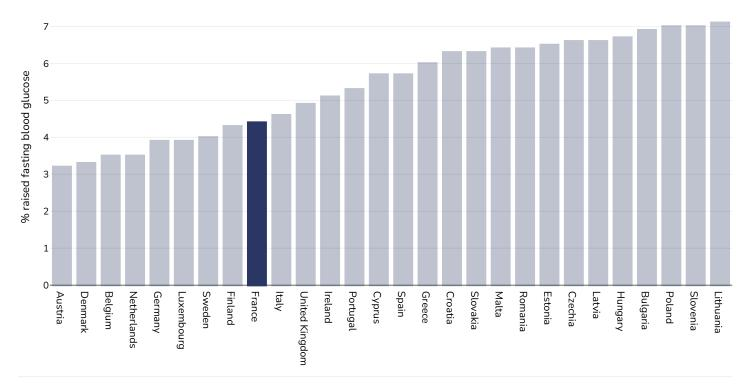
Definitions:

% Raised total cholesterol (>= 5.0 mmol/L) (age-standardized estimate).



### Raised fasting blood glucose

#### Men, 2014



References:

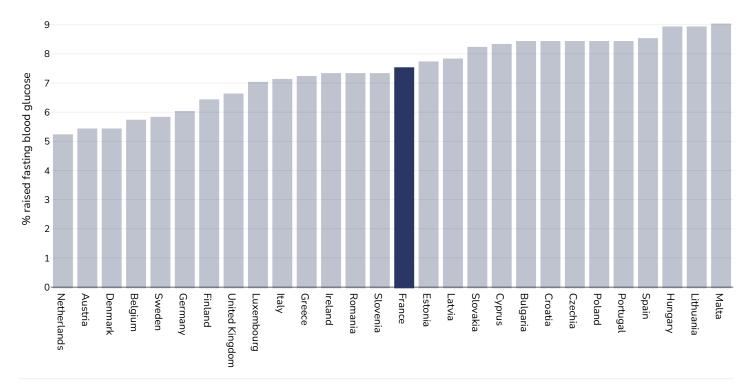
Global Health Observatory data repository, World Health Organisation,

http://apps.who.int/gho/data/node.main.A869?lang=en

Definitions:

Age Standardised % raised fasting blood glucose (>= 7.0 mmol/L or on medication).





References:

Global Health Observatory data repository, World Health Organisation,

http://apps.who.int/gho/data/node.main.A869?lang=en

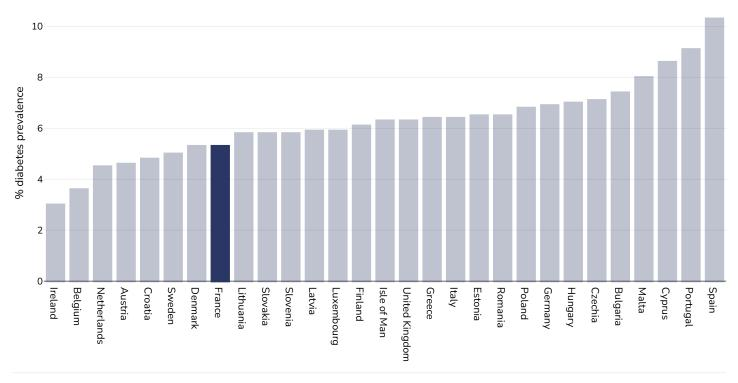
Definitions:

Age Standardised % raised fasting blood glucose (>= 7.0 mmol/L or on medication).



### Diabetes prevalence

#### Adults, 2021



Age: 20-79

Area National covered:

References: Reproduced with kind permission International Diabetes Federation. IDF Diabetes Atlas, 10th edn. Brussels,

Belgium:International Diabetes Federation, 2021. http://www.diabetesatlas.org

Definitions: Age-adjusted comparative prevalence of diabetes, %




#### **Contextual factors**

**Disclaimer:** These contextual factors should be interpreted with care. Results are updated as regularly as possible and use very specific criteria. The criteria used and full definitions are available for download at the bottom of this page.



#### Labelling







# Regulation and marketing

Are there fiscal policies on unhealthy products?	<b>~</b>
Tax on unhealthy foods?	×
Tax on unhealthy drinks?	<b>~</b>
Are there fiscal policies on healthy products?	X
Subsidy on fruits?	×
Subsidy on vegetables?	×
Subsidy on other healthy products?	×
Mandatory limit or ban of trans fat (all settings)?	<b>~</b>
Mandatory limit of trans fats in place (all settings)?	<b>~</b>
Ban on trans-fats or phos in place (all settings)?	×
Are there any mandatory policies/marketing restrictions on the promotion of unhealthy food/drinks to children?	<b>~</b>
Mandatory restriction on broadcast media?	<b>~</b>
Mandatory restriction on non-broadcast media?	×
Voluntary policies/marketing restrictions on the promotion of unhealthy food/drinks to children?	×
Are there mandatory standards for food in schools?	<b>~</b>
Are there any mandatory nutrient limits in any manufactured food products?	X
Nutrition standards for public sector procurement?	X





# Political will and support

National obesity strategy or nutrition and physical activity national strategy?	<b>~</b>	
National obesity strategy?	<b>~</b>	
National childhood obesity strategy?	<b>~</b>	
Comprehensive nutrition strategy?	~	
Comprehensive physical activity strategy?	<b>~</b>	
Evidence-based dietary guidelines and/or RDAs?	<b>~</b>	
National target(s) on reducing obesity?		
Guidelines/policy on obesity treatment?		
Promotion of breastfeeding?	<b>~</b>	
Monitoring and surveillance		
Monitoring of the prevalence and incidence for the main obesity-related NCDs and risk factors?	<b>~</b>	
Within 5 years?	<b>~</b>	
Governance and resource		
Multi-sectoral national co-ordination mechanism for obesity or nutrition (including obesity)?	<b>~</b>	
Key		
Present Present Incoming Absent Unknown		
(voluntary)		

Last updated June 26, 2023

PDF created on May 24, 2024