

Ecuador



Country report card - under-5s

This report card contains the latest data available on the Global Obesity Observatory on overweight and obesity for children under 5. Where available, data on common and relevant obesity drivers and comorbidities are also presented.

View the latest version of this report on the Global Obesity Observatory at https://data.worldobesity.org/country/ecuador-59/.



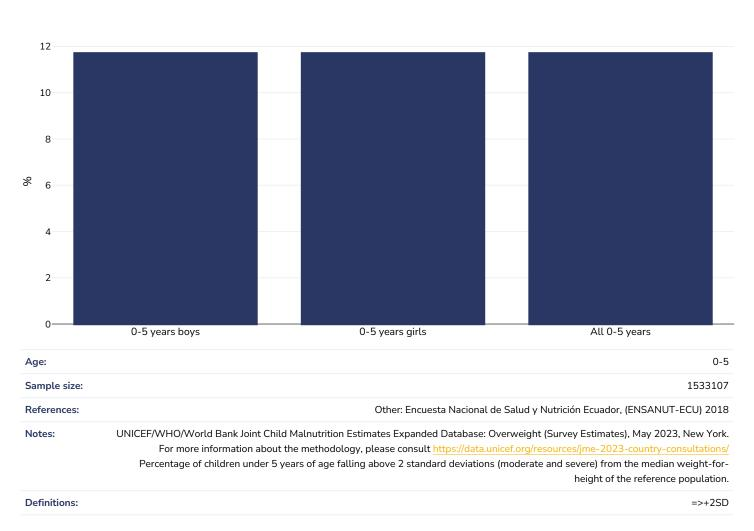
Contents	Page
Obesity prevalence	3
Overweight/obesity by education	4
Overweight/obesity by region	5
Overweight/obesity by socio-economic group	6
Overweight/obesity by ethnicity	7
Double burden of underweight & overweight	8
% Infants exclusively breastfed 0-5 months	



Obesity prevalence

0-5 years, 2018-2019

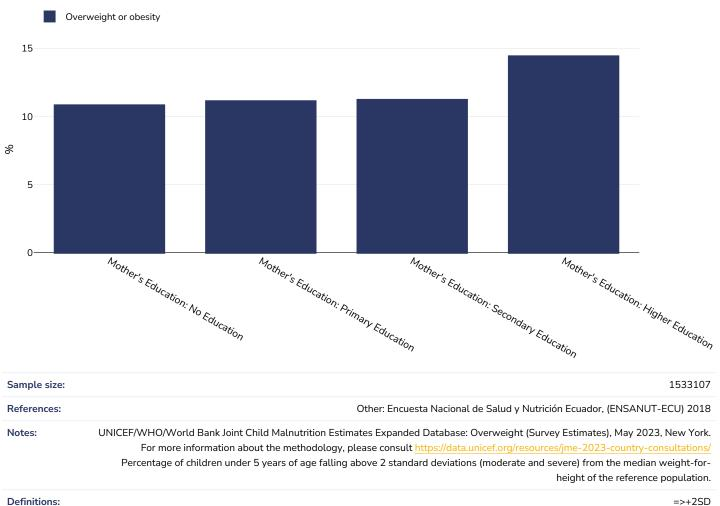
Overweight or obesity





Overweight/obesity by education

0-5 years, 2018-2019



=>+2SD

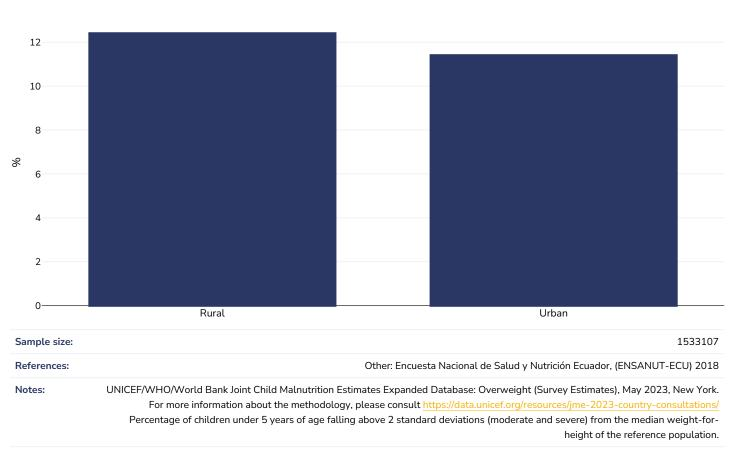
4



Overweight/obesity by region

0-5 years, 2018-2019

Overweight or obesity



=>+2SD

Definitions:

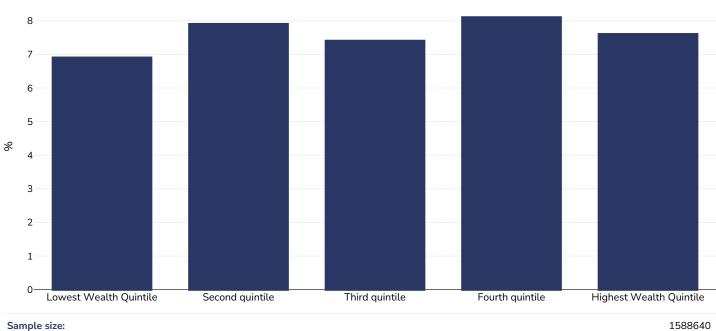




Overweight/obesity by socio-economic group

0-5 years, 2012

Overweight or obesity



1588640

Other: Encuesta Nacional de Salud y Nutrición (ENSANUT-ECU) 2011-2013

Notes: UNICEF/WHO/World Bank Joint Child Malnutrition Estimates Expanded Database: Overweight (Survey Estimates), May 2023, New York. For more information about the methodology, please consult https://data.unicef.org/resources/jme-2023-country-consultations/ Percentage of children under 5 years of age falling above 2 standard deviations (moderate and severe) from the median weight-forheight of the reference population.

=>+2SD

Definitions:

References:



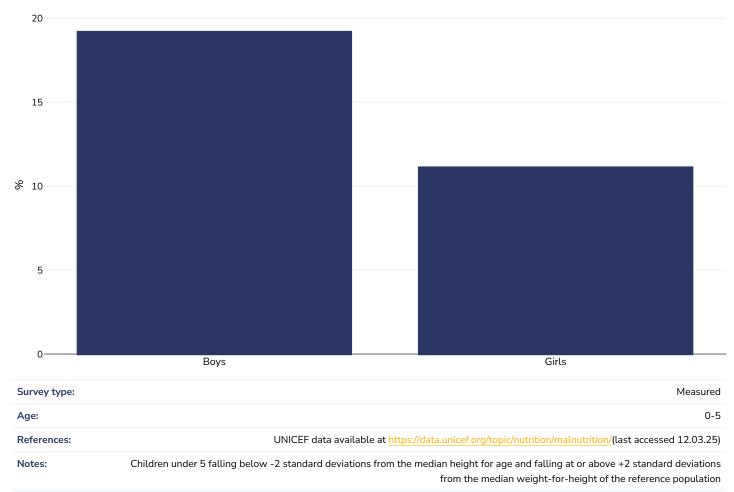
Overweight/obesity by ethnicity

Ethnic groups are as defined by publication of origin and are not as defined by WOF. In some instances ethnicity is conflated with nationality and/or race.



Double burden of underweight & overweight

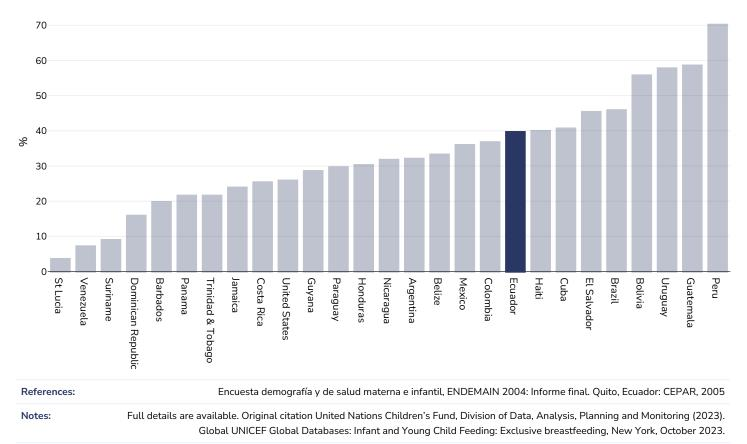
0-5 years, 2018-2019





% Infants exclusively breastfed 0-5 months

0-5 years, 1998-2023



PDF created on June 17, 2025