






**Country report card - under-5s** 



 $\frac{* \ \hat{\Pi} \ \hat{\Pi} - \hat{\Pi} \ \hat{\Pi} \ \hat{\Pi}^1 \ \hat{\Pi}^1 \ \hat{\Pi}^2 \ \hat{\Pi} \ \hat{\Pi}^2 \ \hat{$ 



# Î□ Ï□ ιÏ□ ολαÏ□ μÏ□ Ï□ Ï□ ηÏ□ Ï□ αÏ□ Ï Ï□ αÏ□ κÎ⁻αÏ□ 0-5 years, 2016-2017



î¤ï□ ï□ î¿ï□ îï □ îµï î½î±ï□ :	îo ïo ïo î:¼îïo ïo î:ïo î:
î <sub>□</sub> î»î¹îºî⁻î±:	0-5
î□ îμἴ□ î³ἴ□ î±ἴ □ î∗îºî⊛ îºî→î»ï ἴ□ î·:	Εθνικἷ®



î î±ï□ î±ï□ î¿î¼ï□ îï□ :

Other: China Nutrition and Health Surveillance of Children and Lactating Women 2016-2017

ΣημειΪ∏ σεις:


UNICEF/WHO/World Bank Joint Child Malnutrition Estimates Expanded Database: Overweight (Survey Estimates), May 2023, New York. For more information about the methodology, please consult <a href="https://data.unicef.org/resources/jme-2023-country-consultations/">https://data.unicef.org/resources/jme-2023-country-consultations/</a> Percentage of children under 5 years of age falling above 2 standard deviations (moderate and severe) from the median weight-for-height of the reference population.

**ΟρισμοÎ**: =>+2SD



### Î¥Ï□ ÎμÏ□ βολικÏ□ βάÏ□ οÏ□ /Ï□ αÏ□ Ï Ï□ αÏ□ κία ανά Ï □ ÎμÏ□ ιÏ□ ÎÏ□ Îμια

0-5 years, 2010



î | îî³îµî¸î¿ï| î′îµî⁻î³î¼î±ï| î¿ï| :

15399



î î±ï□ î±ï□ î¿î¼ï□ îï□ :

Surveillance: Nutritional status of children aged 0-5 years old in China (2010) - National (38 nutrition surveillance sites from 25 provinces). Beijing, China: Chinese Center for Disease Control and Prevention, 2012

ΣημειΪ∏ σεις:

UNICEF/WHO/World Bank Joint Child Malnutrition Estimates Expanded Database: Overweight (Survey Estimates), May 2023, New York. For more information about the methodology, please consult <a href="https://data.unicef.org/resources/jme-2023-country-consultations/">https://data.unicef.org/resources/jme-2023-country-consultations/</a> Percentage of children under 5 years of age falling above 2 standard deviations (moderate and severe) from the median weight-for-height of the reference population.

**ΟρισμοÎ**: =>+2SD




## Î¥Ϊ□ ÎμΪ□ βολικÏ□ βάÏ□ οÏ□ /Ï□ αÏ□ Ï Ï□ αÏ□ κÎ⁻α ανά ÎμθνÏ□ Ï□ ηÏ□ α

Ethnic groups are as defined by publication of origin and are not as defined by WOF. In some instances ethnicity is conflated with nationality and/or race.



#### Double burden of underweight & overweight

0-5 years, 2013-2013



ΤÏ□ Ï□ οÏ□ ÎΪ □ ÎμÏ Î½Î±Ï□ :	וֹם זֹם וֹץ₄וֹזֹם זֹם וּים וֹני בּוֹנים וֹנים ו
Î∏ λικÎ⁻α:	0-5
î î±ï□ î±ï□ î¿î¾ï□ îï□ :	UNICEF data available at <a href="https://data.unicef.org/topic/nutrition/malnutrition/">https://data.unicef.org/topic/nutrition/malnutrition/</a> (last accessed 12.03.25)



ΣημειΪ∏ σεις:

Children under 5 falling below -2 standard deviations from the median height for age and falling at or above +2 standard deviations from the median weight-for-height of the reference population




% Î□ Ï□ ÎμÏ□ Ï□ ν ηλικÎ⁻αÏ□ 0-5 μηνÏ□ ν Ï□ οÏ Ï□ Ï□ ÎÏ□ ονÏ□ αι αÏ□ οκλÎμιÏ□ Ï□ ικά Î¾ÎÏ□ Ï□ Ï□ οÏ Î¾Î·Ï□ Ï□ ικÎ;Ï□ θηλαÏ□ ξοÏ



Г

#### 0-5 years, 2007-2023



î î±ï□ î±ï□ î¿î¼ï□ îï□ :

China Nutrition and Health Surveillance of Children and Lactating Women 2016-2017

ΣημειΪ∏ σεις:

Full details are available. Original citation United Nations Children's Fund, Division of Data, Analysis, Planning and Monitoring (2023). Global UNICEF Global Databases: Infant and Young Child Feeding: Exclusive breastfeeding, New York, October 2023.

PDF created on June 25, 2025