

Brazil



Country report card - under-5s

This report card contains the latest data available on the Global Obesity Observatory on overweight and obesity for children under 5. Where available, data on common and relevant obesity drivers and comorbidities are also presented.



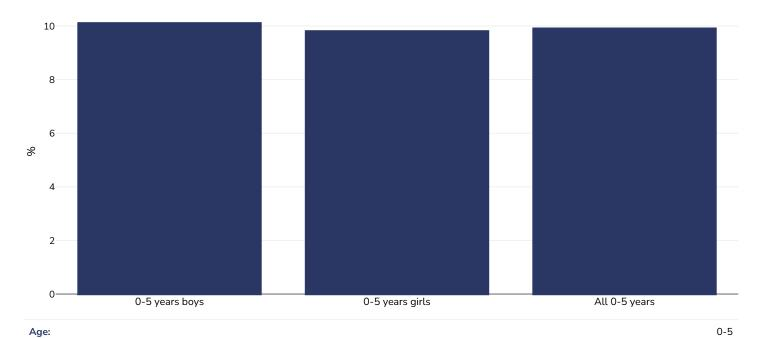
Contents	Page
Obesity prevalence	3
Overweight/obesity by education	4
Overweight/obesity by region	5
Overweight/obesity by socio-economic group	6
Overweight/obesity by ethnicity	7
Double burden of underweight & overweight	8
% Infants exclusively breastfed 0-5 months	9



Obesity prevalence

0-5 years, 2019

Overweight or obesity



Sample size: 10780287

References:

NNS: Estudo Nacional de Alimentação e Nutrição Infantil (ENANI), Brasil 2019

Notes:

UNICEF/WHO/World Bank Joint Child Malnutrition Estimates Expanded Database: Overweight (Survey Estimates), May 2023, New York.

For more information about the methodology, please consult https://data.unicef.org/resources/jme-2023-country-consultations/
Percentage of children under 5 years of age falling above 2 standard deviations (moderate and severe) from the median weight-forheight of the reference population.

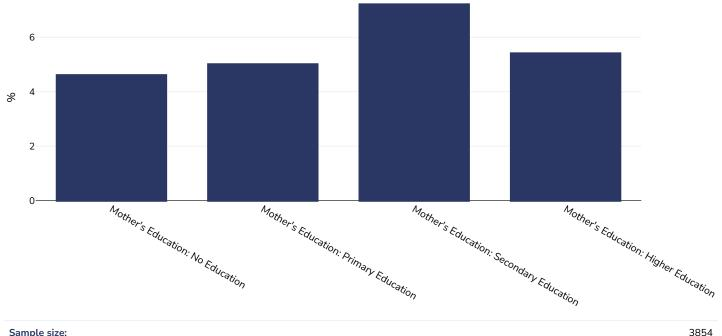
Definitions: =>+2SD



Overweight/obesity by education

0-5 years, 1996





Sample size:

References:

DHS: Pesquisa nacional sobre demografia e saude 1996. Demographic and Health Surveys. Rio de Janeiro, Brasil: Litografia Tucano Ltda., 1997

Notes:

UNICEF/WHO/World Bank Joint Child Malnutrition Estimates Expanded Database: Overweight (Survey Estimates), May 2023, New York. For more information about the methodology, please consult https://data.unicef.org/resources/jme-2023-country-consultations/ Percentage of children under 5 years of age falling above 2 standard deviations (moderate and severe) from the median weight-forheight of the reference population.

Definitions: =>+2SD

=>+2SD

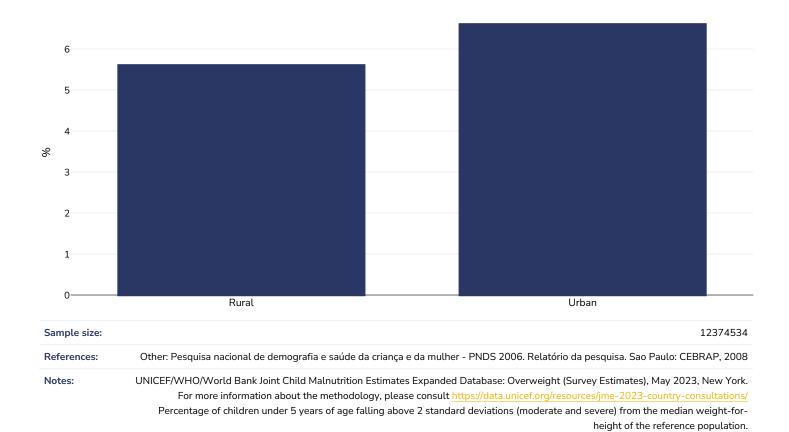


Definitions:

Overweight/obesity by region

0-5 years, 2006-2007

Overweight or obesity

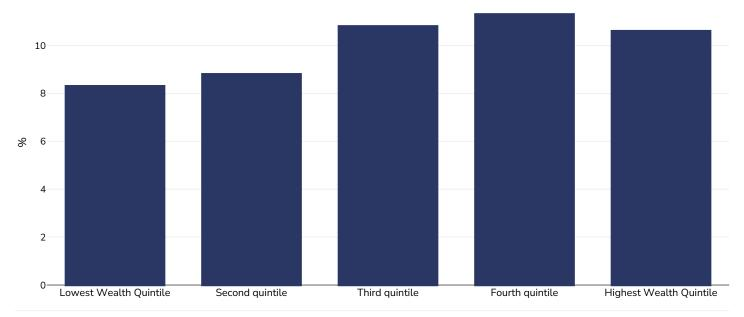




Overweight/obesity by socio-economic group

0-5 years, 2019

Overweight or obesity



Sample size: 10780287

References:

NNS: Estudo Nacional de Alimentação e Nutrição Infantil (ENANI), Brasil 2019

Notes:

UNICEF/WHO/World Bank Joint Child Malnutrition Estimates Expanded Database: Overweight (Survey Estimates), May 2023, New York.

For more information about the methodology, please consult https://data.unicef.org/resources/jme-2023-country-consultations/
Percentage of children under 5 years of age falling above 2 standard deviations (moderate and severe) from the median weight-forheight of the reference population.

Definitions: =>+2SD



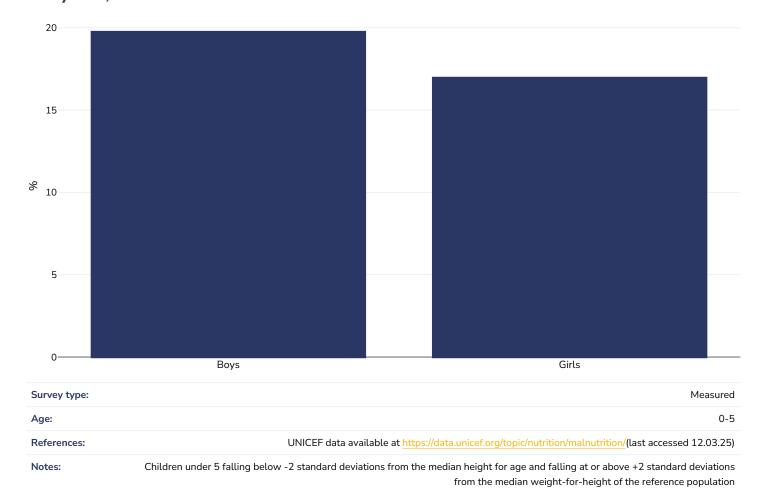
Overweight/obesity by ethnicity

Ethnic groups are as defined by publication of origin and are not as defined by WOF. In some instances ethnicity is conflated with nationality and/or race.



Double burden of underweight & overweight

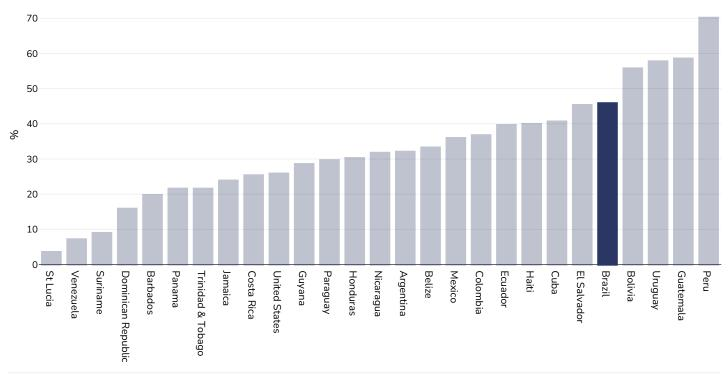
0-5 years, 2019-2019





% Infants exclusively breastfed 0-5 months

0-5 years, 1998-2023



References:

Estudo Nacional de Alimentação e Nutrição Infantil (ENANI), Brasil 2019

Notes:

Full details are available. Original citation United Nations Children's Fund, Division of Data, Analysis, Planning and Monitoring (2023).

Global UNICEF Global Databases: Infant and Young Child Feeding: Exclusive breastfeeding, New York, October 2023.

PDF created on July 18, 2025