

Report card Bermuda



Contents	Page
Obesity prevalence	2
Insufficient physical activity	3
Estimated per capita fruit intake	6
Estimated per-capita processed meat intake	7
Estimated per capita whole grains intake	8
Diabetes prevalence	9
Contextual factors	10

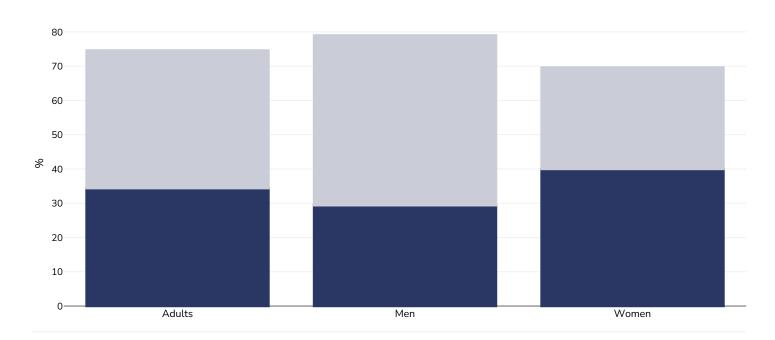


Obesity prevalence

Adults, 2013-2014

Notes:





Survey type:	Measured
Age:	18+
Sample size:	1147
Area covered:	National
References:	Ministry of Health, Seniors and Environment (2016) Steps to a Well Bermuda: Health Survey of Adults in Bermuda 2014. Government of Bermuda


Unless otherwise noted, overweight refers to a BMI between 25kg and 29.9kg/m², obesity refers to a BMI greater than 30kg/m².

STEPS Survey



Insufficient physical activity


Adults, 2016



References: Guthold R, Stevens GA, Riley LM, Bull FC. Worldwide trends in insufficient physical activity from 2001 to 2016: a pooled analysis of 358 population-based surveys with 1.9 million participants. Lancet 2018 http://dx.doi.org/10.1016/S2214-109X (18)30357-7




Men, 2016



References: Guthold R, Stevens GA, Riley LM, Bull FC. Worldwide trends in insufficient physical activity from 2001 to 2016: a pooled analysis of 358 population-based surveys with 1.9 million participants. Lancet 2018 http://dx.doi.org/10.1016/S2214-109X
(18)30357-7



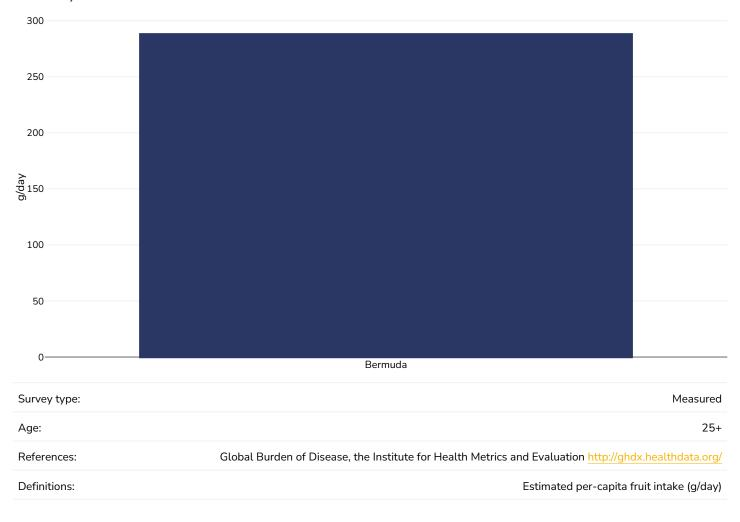
Women, 2016



References: Guthold R, Stevens GA, Riley LM, Bull FC. Worldwide trends in insufficient physical activity from 2001 to 2016: a pooled analysis of 358 population-based surveys with 1.9 million participants. Lancet 2018 http://dx.doi.org/10.1016/S2214-109X
(18)30357-7

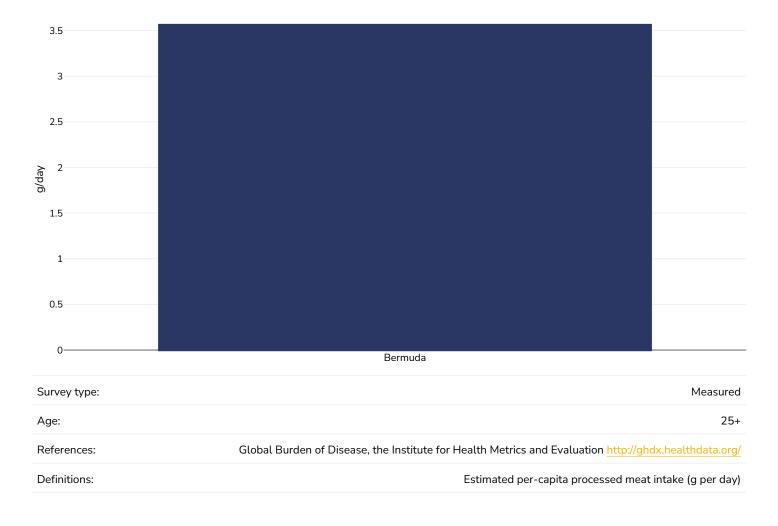


Estimated per capita fruit intake





Estimated per-capita processed meat intake





Estimated per capita whole grains intake





Diabetes prevalence





Contextual factors

Disclaimer: These contextual factors should be interpreted with care. Results are updated as regularly as possible and use very specific criteria. The criteria used and full definitions are available for download at the bottom of this page.



Labelling

Is there mandatory nutrition labelling?	×
Front-of-package labelling?	×
Back-of-pack nutrition declaration?	×
Color coding?	×
Warning label?	×





Regulation and marketing

Are there fiscal policies on unhealthy products?	~
Tax on unhealthy foods?	~
Tax on unhealthy drinks?	~
Are there fiscal policies on healthy products?	X
Subsidy on fruits?	×
Subsidy on vegetables?	X
Subsidy on other healthy products?	×
Mandatory limit or ban of trans fat (all settings)?	X
Mandatory limit of trans fats in place (all settings)?	×
Ban on trans-fats or phos in place (all settings)?	×
Are there any mandatory policies/marketing restrictions on the promotion of unhealthy food/drinks to	×
children?	
Mandatory restriction on broadcast media?	×
Mandatory restriction on non-broadcast media?	X
Voluntary policies/marketing restrictions on the promotion of unhealthy food/drinks to children?	×
Are there mandatory standards for food in schools?	~
Are there any mandatory nutrient limits in any manufactured food products?	X
Nutrition standards for public sector procurement?	X





Political will and support

National obesity strategy or nutrition and physical activity national strategy?	X
National obesity strategy?	×
National childhood obesity strategy?	×
Comprehensive nutrition strategy?	×
Comprehensive physical activity strategy?	~
Evidence-based dietary guidelines and/or RDAs?	~
National target(s) on reducing obesity?	×
Guidelines/policy on obesity treatment?	X
Promotion of breastfeeding?	X
Monitoring and surveillance	
Monitoring of the prevalence and incidence for the main obesity-related NCDs and risk factors?	~
Within 5 years?	X
Governance and resource	
Multi-sectoral national co-ordination mechanism for obesity or nutrition (including obesity)?	×
Key	
Present V Present V Incoming X Absent ? Unknown	l
(voluntary)	

Last updated November 27, 2022