

# Aruba



Country report card - adults

This report card contains the latest data available on the Global Obesity Observatory on overweight and obesity for adults. Where available, data on common and relevant obesity drivers and comorbidities are also presented.



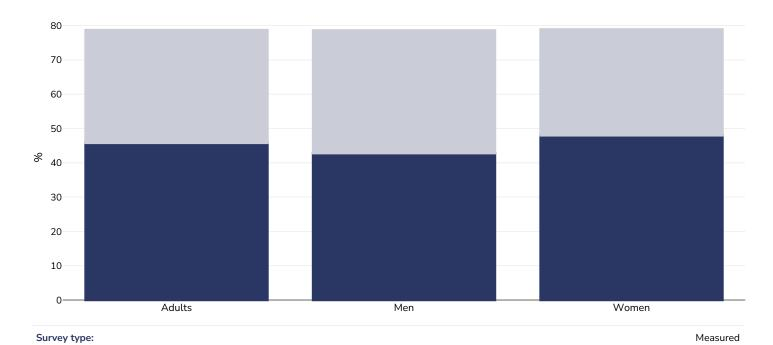
Contents	Page
Obesity prevalence	3
Overweight/obesity by age	4
Diabetes prevalence	5



## **Obesity prevalence**

#### Adults, 2023





Age:	18-69
Sample size:	2736
Area covered:	National
References:	Pan American STEPS Risk Factor Surveillance Survey Aruba 2024 Report. Available at <a href="https://cdn.who.int/media/docs/default-source/ncds/ncd-surveillance/data-reporting/aruba/steps/2023-steps-aruba-country-report.pdf?sfvrsn=28655eee_3&amp;download=true">https://cdn.who.int/media/docs/default-source/ncds/ncd-surveillance/data-reporting/aruba/steps/2023-steps-aruba-country-report.pdf?sfvrsn=28655eee_3&amp;download=true</a> (last accessed 05.09.24)

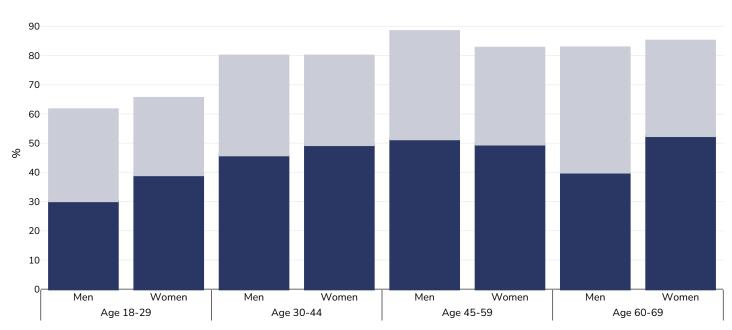
 $Unless \ otherwise \ noted, overweight \ refers \ to \ a \ BMI \ between \ 25kg \ and \ 29.9kg/m^2, obesity \ refers \ to \ a \ BMI \ greater \ than \ 30kg/m^2.$ 



## Overweight/obesity by age

#### Adults, 2023





Survey type: Measured

Sample size: 2736

Area covered: National

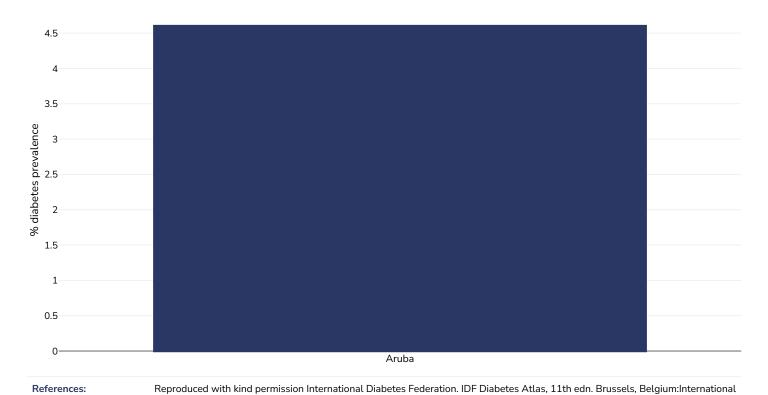
References: Pann American STEPS Risk Factor Surveillance Survey Aruba 2024 Report. Available at <a href="https://cdn.who.int/media/docs/default-source/ncds/ncd-surveillance/data-reporting/aruba/steps/2023-steps-aruba-country-report.pdf?sfvrsn=28655eee\_3&download=true (last accessed 05.09.24)</a>

 $Unless \ otherwise \ noted, overweight \ refers \ to \ a \ BMI \ between \ 25kg \ and \ 29.9kg/m^2, obesity \ refers \ to \ a \ BMI \ greater \ than \ 30kg/m^2.$ 



## Diabetes prevalence

#### Adults, 2024



PDF created on June 17, 2025

Diabetes Federation, 2025. http://www.diabetesatlas.org