

Report card Aruba



High income

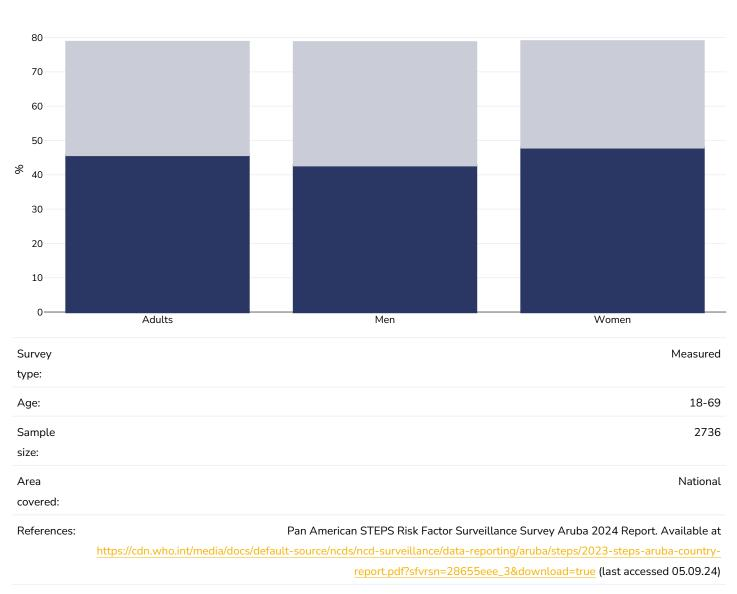
Contents	Page
Obesity prevalence	2
Overweight/obesity by age	4
Diabetes prevalence	6



Obesity prevalence

Adults, 2023

Obesity Overweight

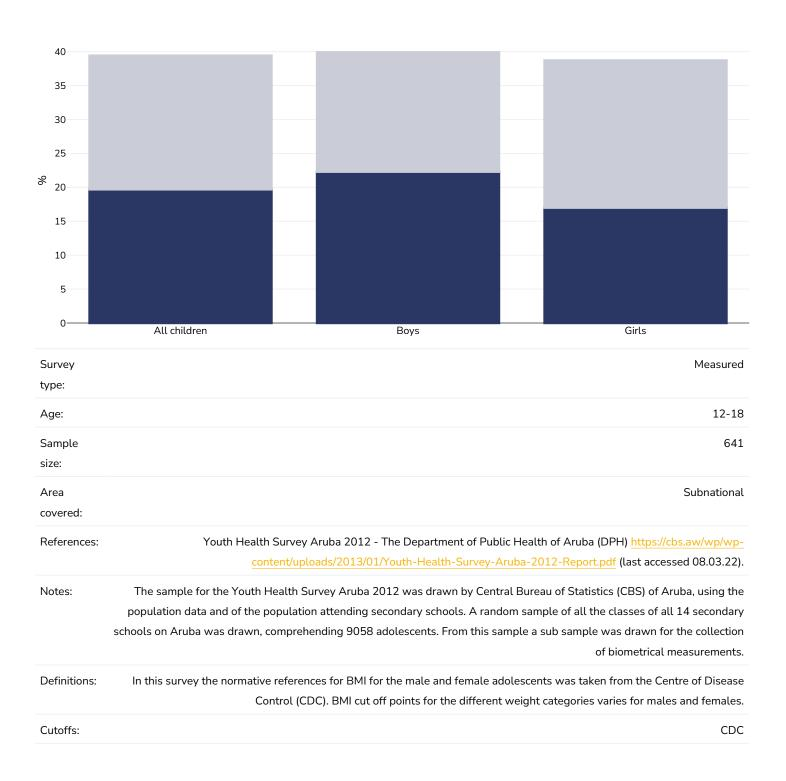


Unless otherwise noted, overweight refers to a BMI between 25kg and 29.9kg/m², obesity refers to a BMI greater than 30kg/m².



Children, 2012

Obesity Overweight

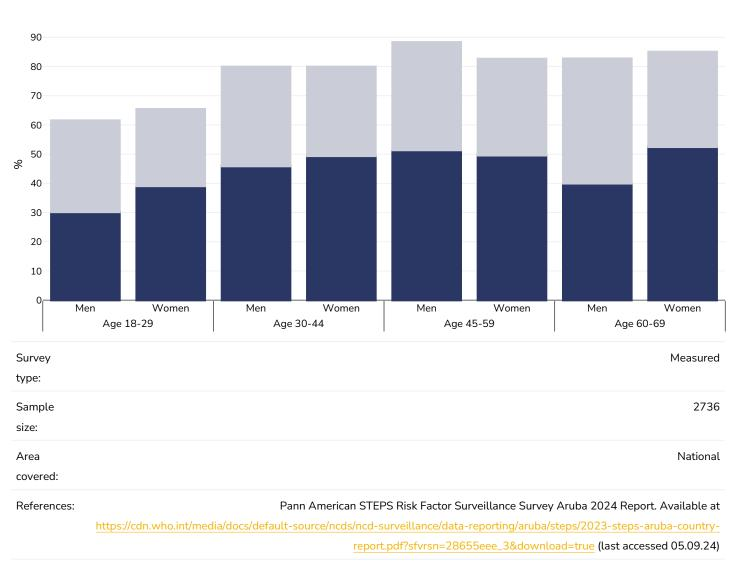




Overweight/obesity by age

Adults, 2023

Obesity Overweight

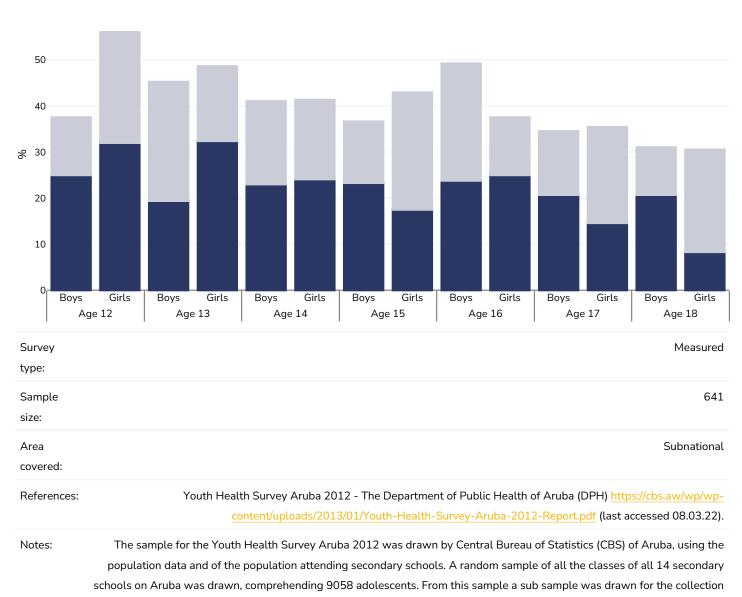


Unless otherwise noted, overweight refers to a BMI between 25kg and 29.9kg/m², obesity refers to a BMI greater than 30kg/m².



Children, 2012





of biometrical measurements.

Definitions:	In this survey the normative references for BMI for the male and female adolescents was taken from the Centre of Dise	
	Control (CDC). BMI cut off points for the different weight categories varies for males and females.	

Cutoffs:	CDC



Diabetes prevalence

Adults, 2021



PDF created on September 6, 2024