

Armenia



Country report card - under-5s

This report card contains the latest data available on the Global Obesity Observatory on overweight and obesity for children under 5. Where available, data on common and relevant obesity drivers and comorbidities are also presented.



Contents	Page
Obesity prevalence	3
Overweight/obesity by education	4
Overweight/obesity by region	5
Overweight/obesity by socio-economic group	6
Double burden of underweight & overweight	
% Infants exclusively breastfed 0-5 months	8



Obesity prevalence

Girls, 2015-2016

Overweight or obesity

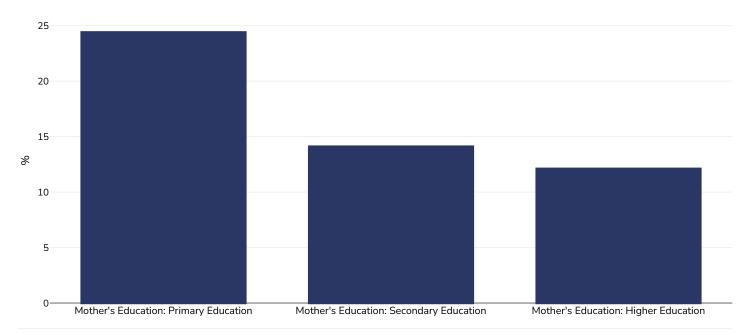




Overweight/obesity by education

0-5 years, 2015-2016

Overweight or obesity



Sample size: 1560

References: DHS: Armenia Demographic and Health Survey 2015-16. Rockville, Maryland, USA: National Statistical Service, Ministry of Health, and

Notes: UNICEF/WHO/World Bank Joint Child Malnutrition Estimates Expanded Database: Overweight (Survey Estimates), May 2023, New York.

For more information about the methodology, please consult https://data.unicef.org/resources/jme-2023-country-consultations/

Percentage of children under 5 years of age falling above 2 standard deviations (moderate and severe) from the median weight-for-height of the reference population.

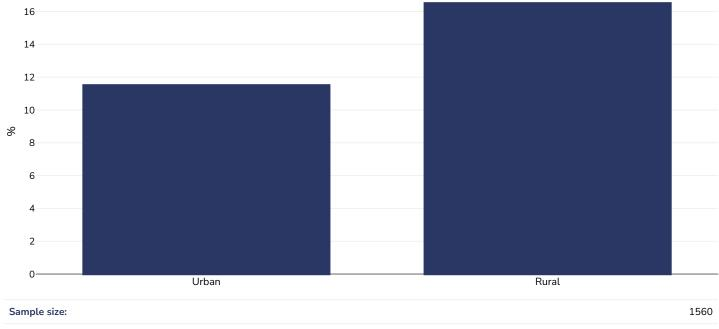
Definitions: =>+2SD



Overweight/obesity by region

0-5 years, 2015-2016

Overweight or obesity



References: DHS: Armenia Demographic and Health Survey 2015-16. Rockville, Maryland, USA: National Statistical Service, Ministry of Health, and

Notes:

UNICEF/WHO/World Bank Joint Child Malnutrition Estimates Expanded Database: Overweight (Survey Estimates), May 2023, New York.

For more information about the methodology, please consult https://data.unicef.org/resources/jme-2023-country-consultations/
Percentage of children under 5 years of age falling above 2 standard deviations (moderate and severe) from the median weight-forheight of the reference population.

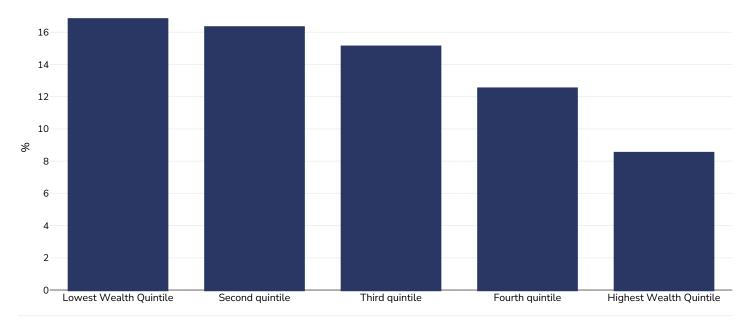
Definitions: =>+2SD



Overweight/obesity by socio-economic group

0-5 years, 2015-2016

Overweight or obesity



Sample size: 1560

References:

 $DHS: Armenia\ Demographic\ and\ Health\ Survey\ 2015-16.\ Rockville,\ Maryland,\ USA:\ National\ Statistical\ Service,\ Ministry\ of\ Health,\ and\ Maryland,\ USA:\ National\ Statistical\ Service,\ Ministry\ of\ Health,\ and\ Maryland,\ USA:\ National\ Statistical\ Service,\ Ministry\ of\ Health,\ and\ Maryland,\ USA:\ National\ Statistical\ Service,\ Ministry\ of\ Health,\ and\ Maryland,\ M$

ICF

Notes:

UNICEF/WHO/World Bank Joint Child Malnutrition Estimates Expanded Database: Overweight (Survey Estimates), May 2023, New York.

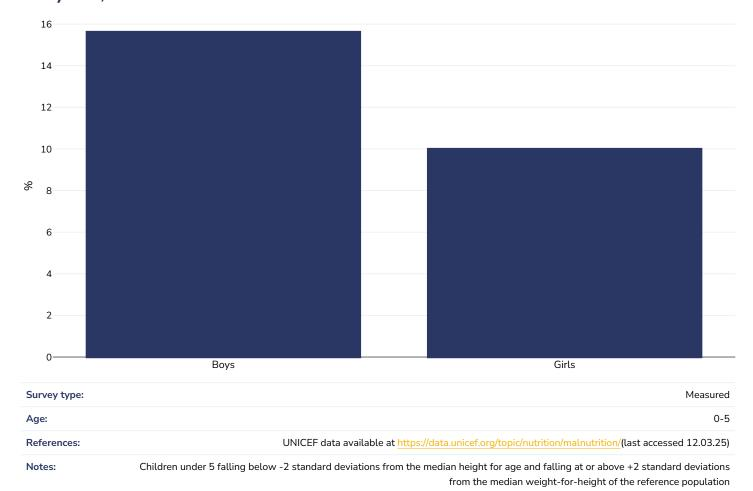
For more information about the methodology, please consult https://data.unicef.org/resources/jme-2023-country-consultations/
Percentage of children under 5 years of age falling above 2 standard deviations (moderate and severe) from the median weight-forheight of the reference population.

Definitions: =>+2SD



Double burden of underweight & overweight

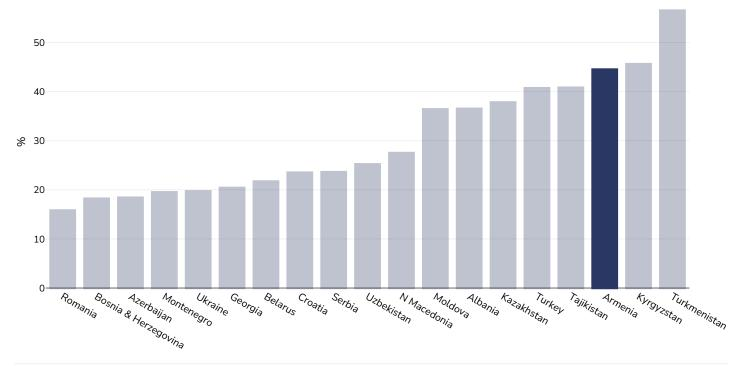
0-5 years, 2015-2016





% Infants exclusively breastfed 0-5 months

0-5 years, 1996-2023



References:

Armenia Demographic and Health Survey 2015-16. Rockville, Maryland, USA: National Statistical Service, Ministry of Health, and ICF

Notes:

Full details are available. Original citation United Nations Children's Fund, Division of Data, Analysis, Planning and Monitoring (2023).

Global UNICEF Global Databases: Infant and Young Child Feeding: Exclusive breastfeeding, New York, October 2023.

PDF created on June 25, 2025