

# Report card Portugal



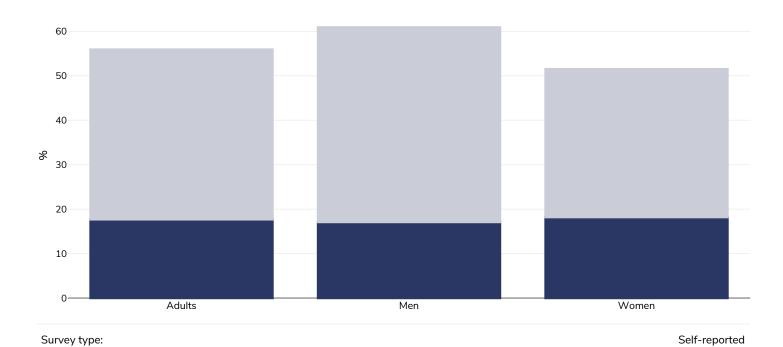
Contents	Page
Obesity prevalence	2
Trend: % Adults living with obesity, 1995-2015	4
Trend: % Adults living with overweight or obesity, 1995-2015	5
Trend: % Children living with overweight or obesity, 2016-2020	6
Trend: % Adults living with overweight or obesity, 1999-2019	9
Trend: % Adults living with obesity, 1999-2019	11
Overweight/obesity by age and education	13
Overweight/obesity by education	16
Overweight/obesity by age	19
Overweight/obesity by region	21
Overweight/obesity by age and region	24
Overweight/obesity by age and socio-economic group	26
Overweight/obesity by socio-economic group	29
Overweight/obesity by age and limited activity	33
Insufficient physical activity	36
Sugar consumption	42
Estimated per capita sugar sweetened beverages intake	43
Prevalence of at least daily carbonated soft drink consumption	44
Prevalence of confectionery consumption	45
Prevalence of sweet/savoury snack consumption	46
Estimated per capita fruit intake	47
Prevalence of less than daily fruit consumption	48
Prevalence of less than daily vegetable consumption	49
Estimated per-capita processed meat intake	50
Estimated per capita whole grains intake	51
Mental health - depression disorders	52
Mental health - anxiety disorders	53
Oesophageal cancer	54
Breast cancer	56
Colorectal cancer	57
Pancreatic cancer	59
Gallbladder cancer	61
Kidney cancer	63
Cancer of the uterus	65
Raised blood pressure	66
Raised cholesterol	69
Raised fasting blood glucose	72
Diabetes prevalence	74
Contextual factors	75



# **Obesity prevalence**

### Adults, 2019





Age: 18+

Area covered: National

References: Eurostat 2019. Data available at

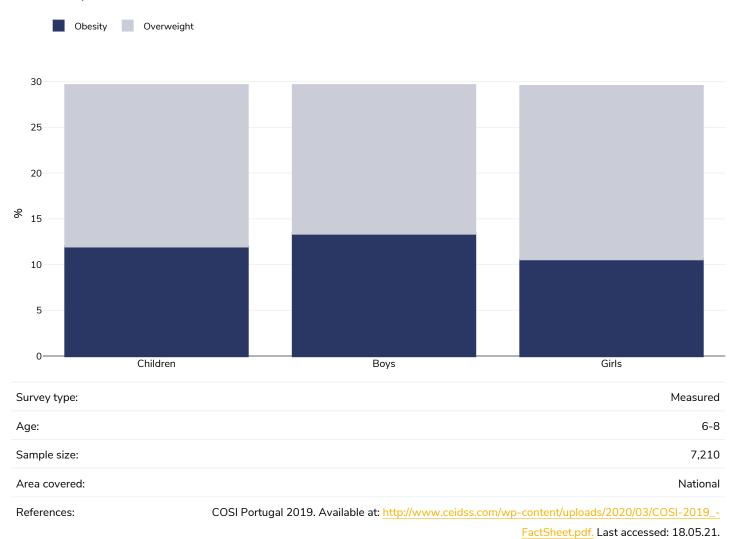
https://appsso.eurostat.ec.europa.eu/nui/show.do?dataset=hlth\_ehis\_bm1i&lang=en (last accessed 09.08.21)

 $Unless \ otherwise \ noted, \ overweight \ refers \ to \ a \ BMI \ between \ 25kg \ and \ 29.9kg/m^2, \ obesity \ refers \ to \ a \ BMI \ greater \ than \ 30kg/m^2.$ 



### Children, 2019

Cutoffs:

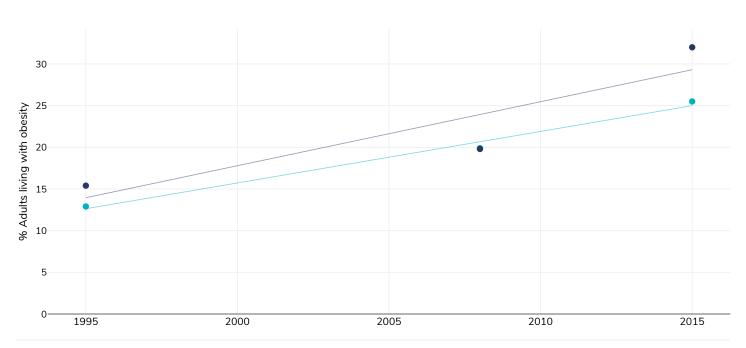


WHO



### % Adults living with obesity, 1995-2015





Survey type: Measured

References:

1995: L do Caromo et al. Overweight and obesity in Portugal. Obesity Reviews 2008;9:11-19 2008: Sardinha LB, Santos DA, Silva AM, Coelho-e-Silva MJ, Raimundo AM, Moreira H, et al. (2012) Prevalence of Overweight, Obesity, and Abdominal Obesity in a Representative Sample of Portuguese Adults. PLoS ONE 7(10): e47883. doi:10.1371/journal.pone.0047883

2015: Gaio, V. et al. (2017) 'Prevalence of overweight and obesity in Portugal: Results from the First Portuguese Health
Examination Survey (INSEF 2015)', Obesity Research & Clinical Practice, ISSN 1871-403X. Available at:

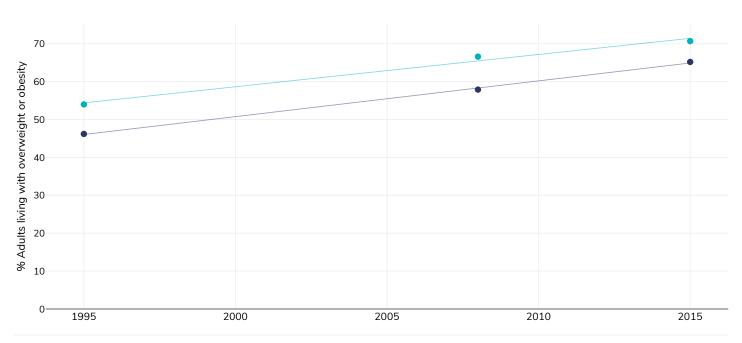
<a href="https://doi.org/10.1016/j.orcp.2017.08.002">https://doi.org/10.1016/j.orcp.2017.08.002</a> (Accessed: 7 November 2017).

Unless otherwise noted, overweight refers to a BMI between 25kg and 29.9kg/m², obesity refers to a BMI greater than 30kg/m².



### % Adults living with overweight or obesity, 1995-2015

Overweight or obesity, Men
 Overweight or obesity, Women



Survey type: Measured

References:

1995: L do Caromo et al. Overweight and obesity in Portugal. Obesity Reviews 2008;9:11-19 2008: Sardinha LB, Santos DA, Silva AM, Coelho-e-Silva MJ, Raimundo AM, Moreira H, et al. (2012) Prevalence of Overweight, Obesity, and Abdominal Obesity in a Representative Sample of Portuguese Adults. PLoS ONE 7(10): e47883. doi:10.1371/journal.pone.0047883

2015: Gaio, V. et al. (2017) 'Prevalence of overweight and obesity in Portugal: Results from the First Portuguese Health
Examination Survey (INSEF 2015)', Obesity Research & Clinical Practice, ISSN 1871-403X. Available at:

<a href="https://doi.org/10.1016/j.orcp.2017.08.002">https://doi.org/10.1016/j.orcp.2017.08.002</a> (Accessed: 7 November 2017).

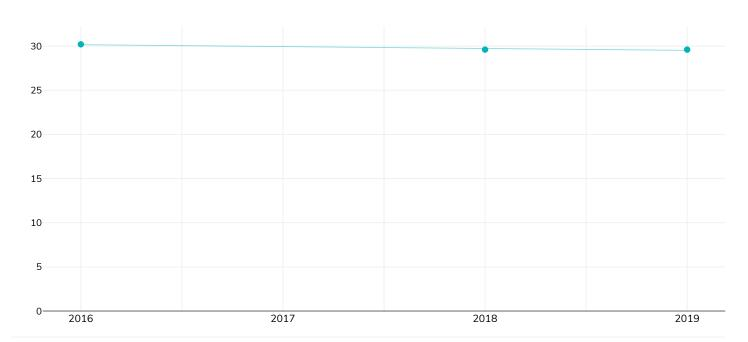
Unless otherwise noted, overweight refers to a BMI between 25kg and 29.9kg/m², obesity refers to a BMI greater than 30kg/m².



### % Children living with overweight or obesity, 2016-2020

#### **Boys**

Overweight or obesity



Survey type: Measured

References:

2016: COSI Portugal 2016. Childhood Obesity Surveillance Initiative. Available from:

http://repositorio.insa.pt/bitstream/10400.18/4857/8/COSI%202016\_V2\_fev2018.pdf [Accessed 15 April 2019].

2018: Report on the fifth round of data collection, 2018–2020: WHO European Childhood Obesity Surveillance Initiative (COSI). Copenhagen: WHO Regional Office for Europe; 2022. Licence: CC BY-NC-SA 3.0 IGO.

2019: COSI Portugal 2019. Available at: http://www.ceidss.com/wp-content/uploads/2020/03/COSI-2019\_-

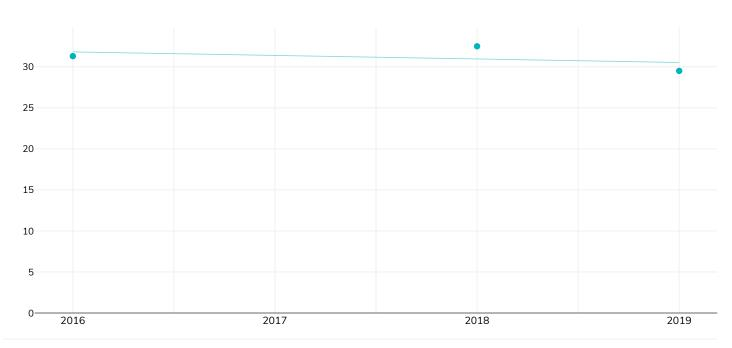
FactSheet.pdf. Last accessed: 18.05.21.

Definitions: WHO



#### **Girls**

#### Overweight or obesity



Survey type: Measured

References:

2016: COSI Portugal 2016. Childhood Obesity Surveillance Initiative. Available from:

 $\underline{\text{http://repositorio.insa.pt/bitstream/10400.18/4857/8/COSI\%202016\_V2\_fev2018.pdf} \ [Accessed \ 15 \ April \ 2019].$ 

2018: Report on the fifth round of data collection, 2018–2020: WHO European Childhood Obesity Surveillance Initiative (COSI). Copenhagen: WHO Regional Office for Europe; 2022. Licence: CC BY-NC-SA 3.0 IGO.

2019: COSI Portugal 2019. Available at: http://www.ceidss.com/wp-content/uploads/2020/03/COSI-2019\_-

FactSheet.pdf. Last accessed: 18.05.21.

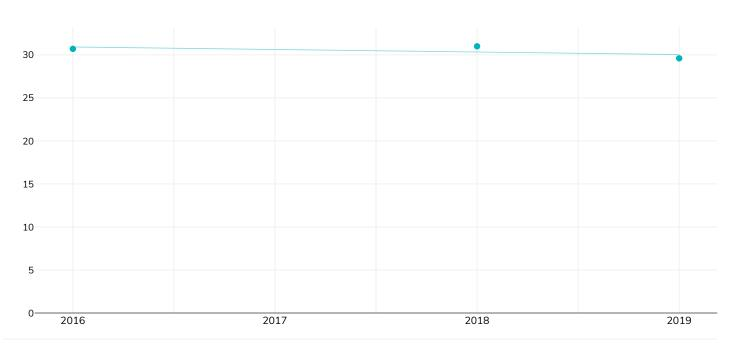
Definitions:

WHO



### Boys and girls

Overweight or obesity



Survey type: Measured

References:

2016: COSI Portugal 2016. Childhood Obesity Surveillance Initiative. Available from:

 $\underline{\text{http://repositorio.insa.pt/bitstream/10400.18/4857/8/COSI\%202016\_V2\_fev2018.pdf} \ [Accessed \ 15 \ April \ 2019].$ 

2018: Report on the fifth round of data collection, 2018–2020: WHO European Childhood Obesity Surveillance Initiative (COSI). Copenhagen: WHO Regional Office for Europe; 2022. Licence: CC BY-NC-SA 3.0 IGO.

2019: COSI Portugal 2019. Available at: <a href="http://www.ceidss.com/wp-content/uploads/2020/03/COSI-2019\_-">http://www.ceidss.com/wp-content/uploads/2020/03/COSI-2019\_-</a>

FactSheet.pdf. Last accessed: 18.05.21.

Definitions:

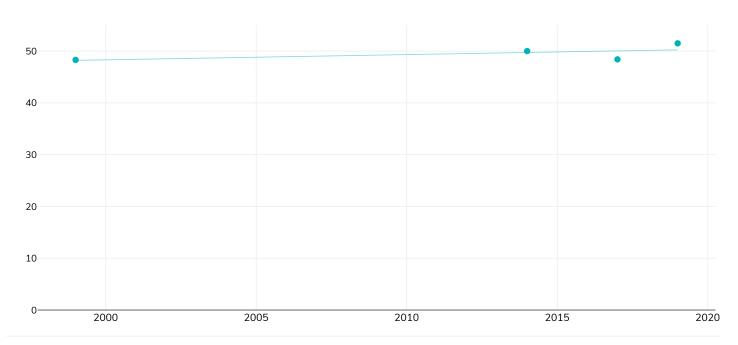
WHO



# % Adults living with overweight or obesity, 1999-2019

### Women

Overweight or obesity



Survey type: Self-reported

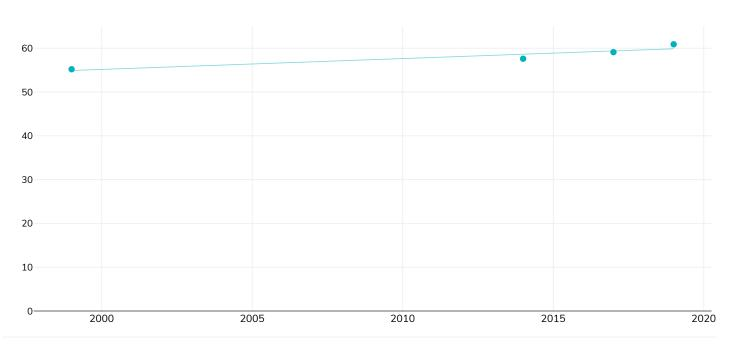
References:

For full details of references visit https://data.worldobesity.org/



### Men

Overweight or obesity



Survey type: Self-reported

References:

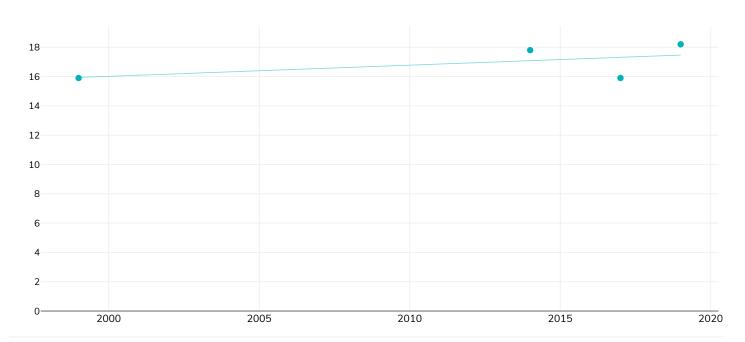
For full details of references visit https://data.worldobesity.org/



# % Adults living with obesity, 1999-2019

#### Women

Obesity



Survey type: Self-reported

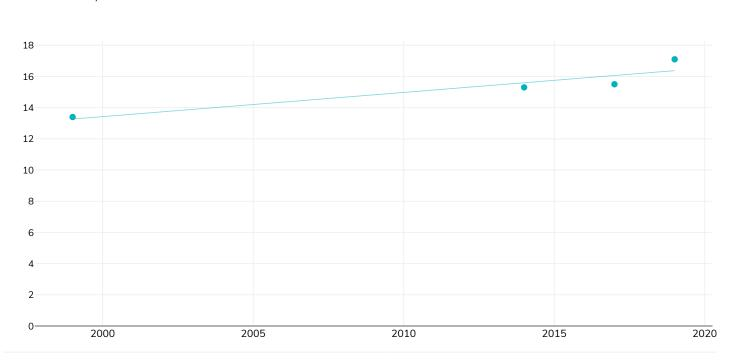
References:

For full details of references visit https://data.worldobesity.org/



#### Men





Survey type: Self-reported

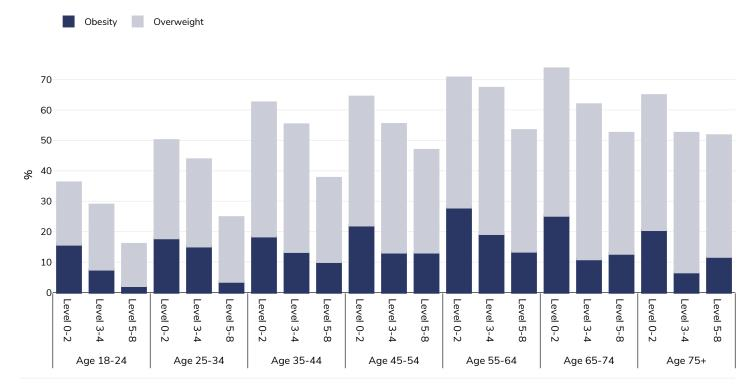
References:

For full details of references visit https://data.worldobesity.org/



# Overweight/obesity by age and education

### Adults, 2019



Survey type: Self-reported
Area covered: National

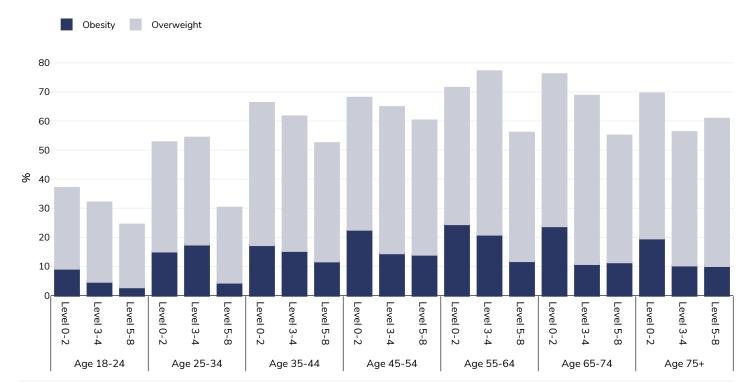
References:

Eurostat 2019. Available at <a href="https://appsso.eurostat.ec.europa.eu/nui/show.do?dataset=hlth\_ehis\_bm1e&lang=en">https://appsso.eurostat.ec.europa.eu/nui/show.do?dataset=hlth\_ehis\_bm1e&lang=en</a>

(last accessed 09.08.21).



### Men, 2019



Survey type: Self-reported

Area covered: National

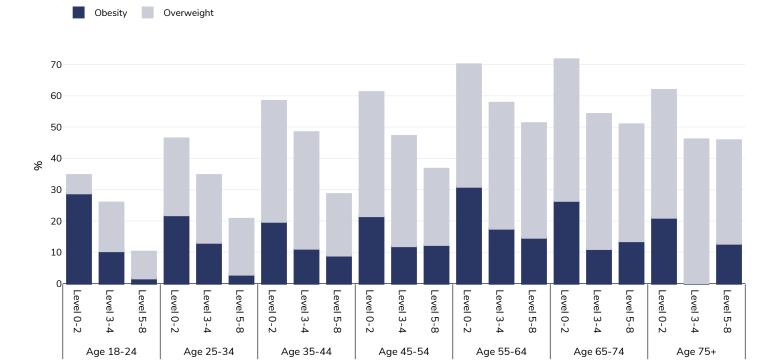
References:

Eurostat 2019. Available at <a href="https://appsso.eurostat.ec.europa.eu/nui/show.do?dataset=hlth\_ehis\_bm1e&lang=en">https://appsso.eurostat.ec.europa.eu/nui/show.do?dataset=hlth\_ehis\_bm1e&lang=en</a>

(last accessed 09.08.21).



### Women, 2019



Survey type: Self-reported

Area covered: National

References:

Eurostat 2019. Available at <a href="https://appsso.eurostat.ec.europa.eu/nui/show.do?dataset=hlth\_ehis\_bm1e&lang=en">https://appsso.eurostat.ec.europa.eu/nui/show.do?dataset=hlth\_ehis\_bm1e&lang=en</a>

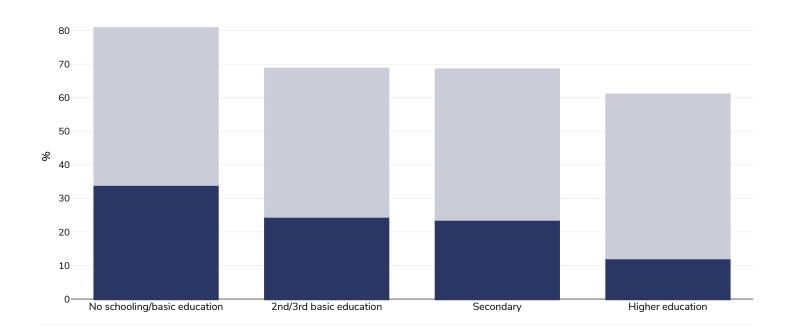
(last accessed 09.08.21).



# Overweight/obesity by education

### Men, 2015





Survey type: Age: 25-74 Female = 2580 Male = 2235 Sample size:

National Area covered:

References: Gaio, V. et al. (2017) 'Prevalence of overweight and obesity in Portugal: Results from the First Portuguese Health Examination Survey (INSEF 2015)', Obesity Research & Clinical Practice, ISSN 1871-403X. Available at:

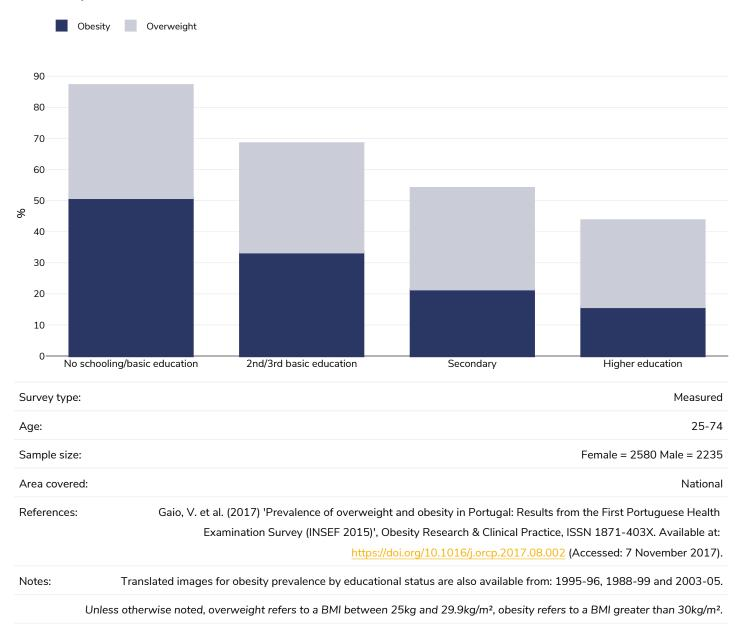
https://doi.org/10.1016/j.orcp.2017.08.002 (Accessed: 7 November 2017).

Measured

Notes: Translated images for obesity prevalence by educational status are also available from: 1995-96, 1988-99 and 2003-05.

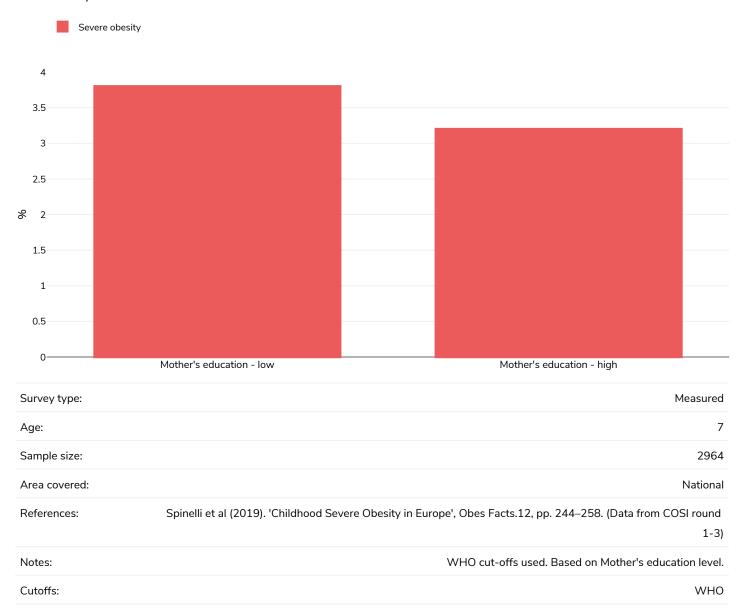


### Women, 2015





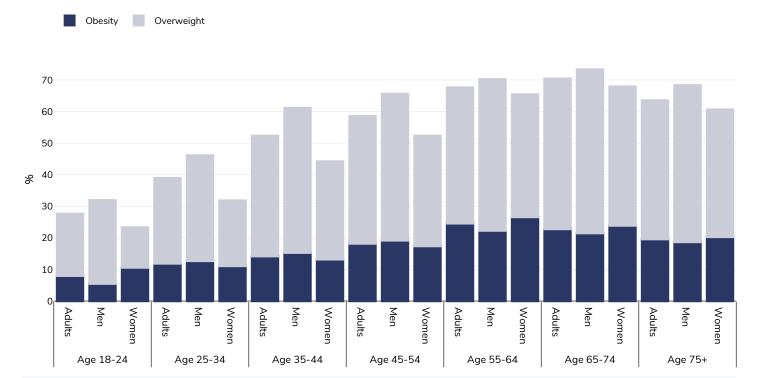
### Children, 2007-2013





# Overweight/obesity by age

### Adults, 2019



Survey type: Self-reported

Area covered: National

References:

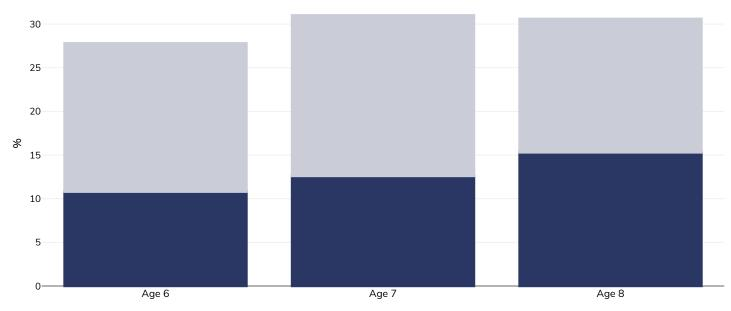
Eurostat 2019. Available at https://appsso.eurostat.ec.europa.eu/nui/show.do?dataset=hlth\_ehis\_bm1i&lang=en

(last accessed 09.08.21).



### Children, 2019





Survey type: Measured
Sample size: 7,210
Area covered: National

References:

COSI Portugal 2019. Available at: http://www.ceidss.com/wp-content/uploads/2020/03/COSI-2019\_-

FactSheet.pdf. Last accessed: 18.05.21.



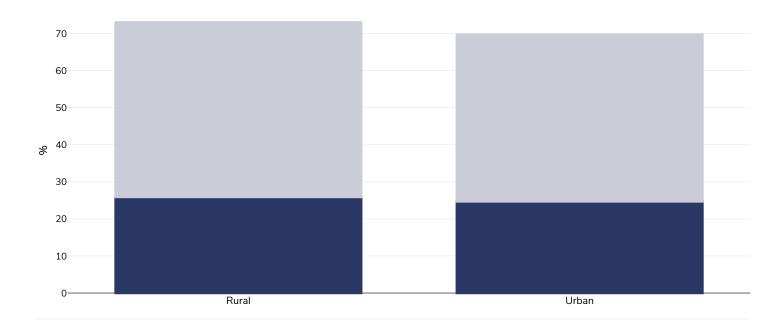
# Overweight/obesity by region

### Men, 2015

Survey type:

References:





Age:	25-74
Sample size:	4819
Area covered:	National

Gaio, V. et al. (2017) 'Prevalence of overweight and obesity in Portugal: Results from the First Portuguese Health Examination Survey (INSEF 2015)', Obesity Research & Clinical Practice, ISSN 1871-403X. Available at:

https://doi.org/10.1016/j.orcp.2017.08.002 (Accessed: 7 November 2017).

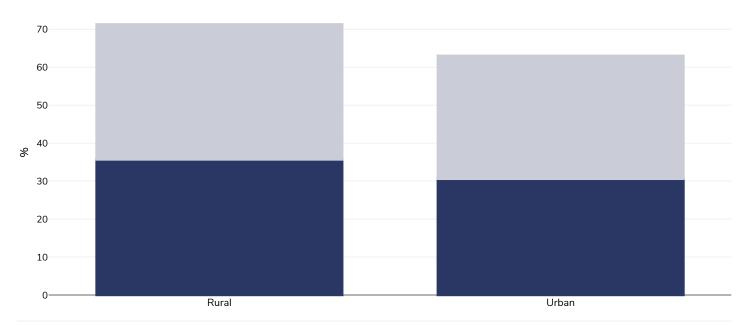
Measured

Notes: Female = 2583, Male = 2236



# Women, 2015





Survey type:	Measured
Age:	25-74
Sample size:	4819
Area covered:	National

References:

Gaio, V. et al. (2017) 'Prevalence of overweight and obesity in Portugal: Results from the First Portuguese Health Examination Survey (INSEF 2015)', Obesity Research & Clinical Practice, ISSN 1871-403X. Available at:

https://doi.org/10.1016/j.orcp.2017.08.002 (Accessed: 7 November 2017).

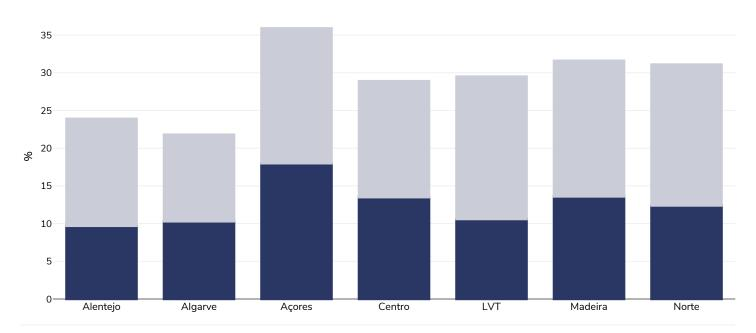
Notes:

Female = 2583, Male = 2236



# Children, 2019



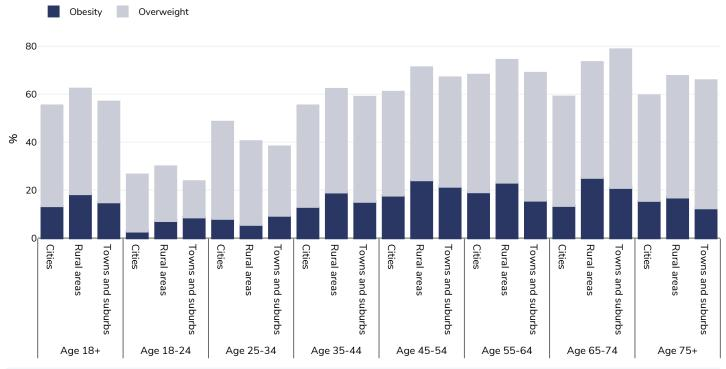


Survey type:	Measured
Age:	6-8
Sample size:	7,210
Area covered:	National
References:	COSI Portugal 2019. Available at:



# Overweight/obesity by age and region

### Men, 2014



Survey type:

Area covered:

National

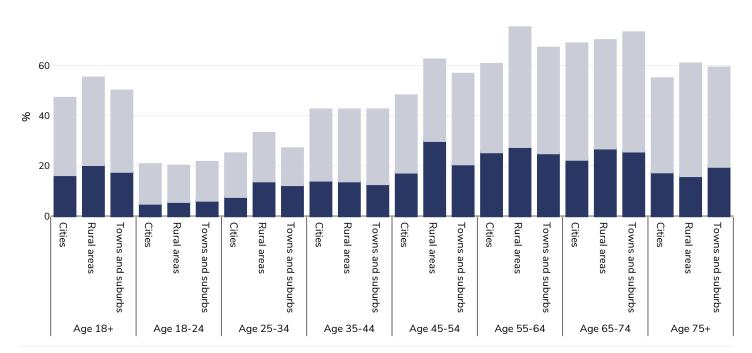
References:

2014 Eurostat Database: <a href="http://appsso.eurostat.ec.europa.eu/nui/show.do?dataset=hlth\_ehis\_bm1e&lang=en">http://appsso.eurostat.ec.europa.eu/nui/show.do?dataset=hlth\_ehis\_bm1e&lang=en</a> (last accessed 25.08.20)



### Women, 2014





Survey type: Self-reported

Area covered: National

References:

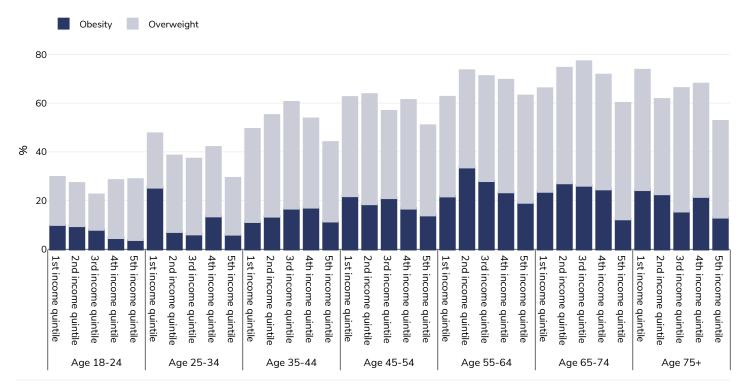
2014 Eurostat Database:http://appsso.eurostat.ec.europa.eu/nui/show.do?dataset=hlth\_ehis\_bm1e&lang=en (last

accessed 25.08.20)



### Overweight/obesity by age and socio-economic group

### Adults, 2019



Survey type: Self-reported

Area covered: National

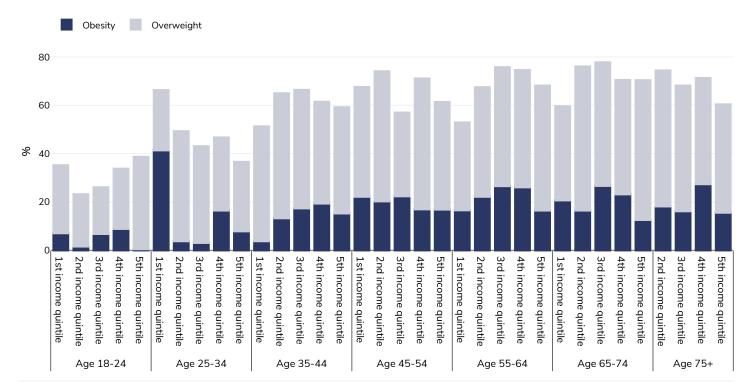
References:

Eurostat 2019. Available at <a href="https://appsso.eurostat.ec.europa.eu/nui/show.do?dataset=hlth\_ehis\_bm1i&lang=en">https://appsso.eurostat.ec.europa.eu/nui/show.do?dataset=hlth\_ehis\_bm1i&lang=en</a>

(last accessed 09.08.21).



### Men, 2019



Survey type: Self-reported

Area covered: National

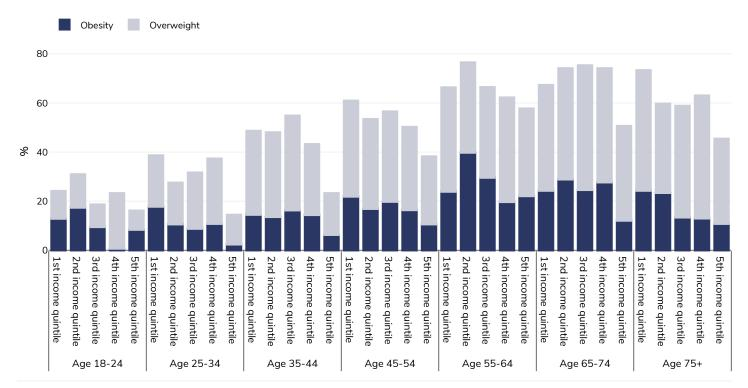
References:

Eurostat 2019. Available at https://appsso.eurostat.ec.europa.eu/nui/show.do?dataset=hlth\_ehis\_bm1i&lang=en

(last accessed 09.08.21).



#### Women, 2019



Survey type: Self-reported

Area covered: National

References:

Eurostat 2019. Available at https://appsso.eurostat.ec.europa.eu/nui/show.do?dataset=hlth\_ehis\_bm1i&lang=en

(last accessed 09.08.21).



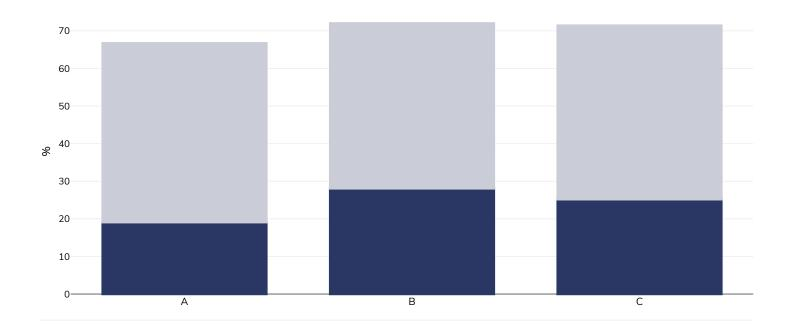
# Overweight/obesity by socio-economic group

### Men, 2015

Survey type:

Notes:





Age:	25-74
Sample size:	4667

Area covered: National

References: Gaio, V. et al. (2017) 'Prevalence of overweight and obesity in Portugal: Results from the First Portuguese Health

Examination Survey (INSEF 2015)', Obesity Research & Clinical Practice, ISSN 1871-403X. Available at:

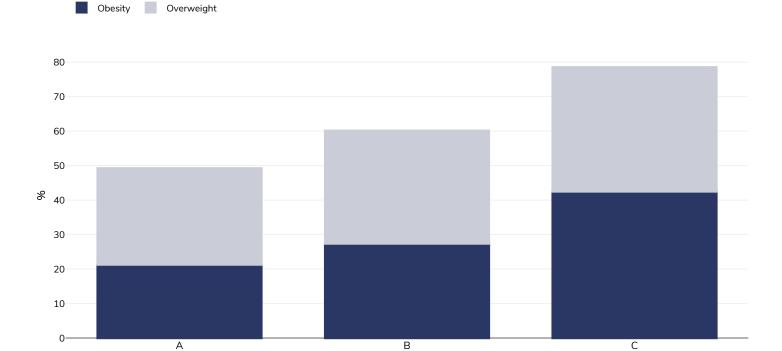
<a href="https://doi.org/10.1016/j.orcp.2017.08.002">https://doi.org/10.1016/j.orcp.2017.08.002</a> (Accessed: 7 November 2017).

Female = 2510 Male = 2157 Socioeconomic status based on the following occupational activities: A = Armed Forces, Managers and Professionals B = Technicians & Associate Professionals, Clerical Support Workers, Services & Sales Workers C = Skilled Agricultural Workers, Craft & Related Trades Workers, Plant & Machine Operators, Elementary occupations, Housewives, Students

Measured



### Women, 2015



Survey type:	Measured
Age:	25-74
Sample size:	4667
Area covered:	National

References:

Gaio, V. et al. (2017) 'Prevalence of overweight and obesity in Portugal: Results from the First Portuguese Health Examination Survey (INSEF 2015)', Obesity Research & Clinical Practice, ISSN 1871-403X. Available at: <a href="https://doi.org/10.1016/j.orcp.2017.08.002">https://doi.org/10.1016/j.orcp.2017.08.002</a> (Accessed: 7 November 2017).

Notes:

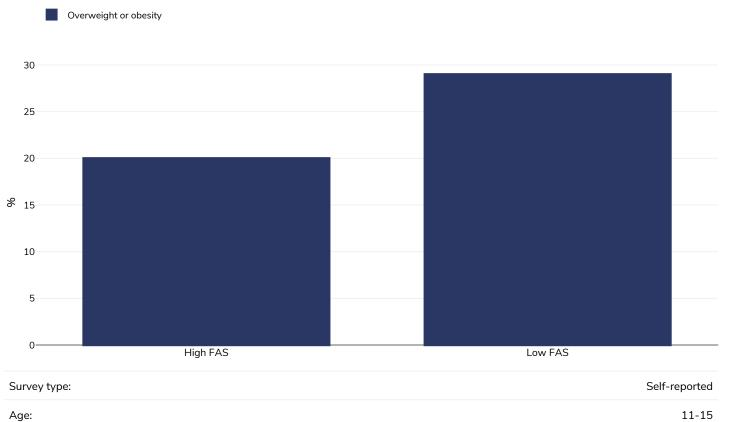
Female = 2510 Male = 2157 Socioeconomic status based on the following occupational activities: A = Armed Forces,
Managers and Professionals B = Technicians & Associate Professionals, Clerical Support Workers, Services & Sales
Workers C = Skilled Agricultural Workers, Craft & Related Trades Workers, Plant & Machine Operators, Elementary
occupations, Housewives, Students



### Boys, 2017-2018

Notes:

Definitions:



Sample size:	5839
Area covered:	National
References: World Health Organization (2020). Spotlight on adolescent health and well-being - Findings from the 2017/2018 H  Behaviour in School-aged Children (HBSC) survey in Europe and Canada. Availab	

https://apps.who.int/iris/bitstream/handle/10665/332091/9789289055000-eng.pdf. Last accessed: 25.05.21.

HBSC Family Affluence Scale (FAS) - "HBSC uses an alternative measure, the Family Affluence Scale, which asks young people about material assets such as family cars, number of foreign holidays, computers, bathrooms and dishwashers in the household, holidays and having a bedroom to oneself. The scale, which enables users to add up how many of these assets a young person has in their home compared with other adolescents in their country/region, has been shown to provide a valid indicator of relative affluence."

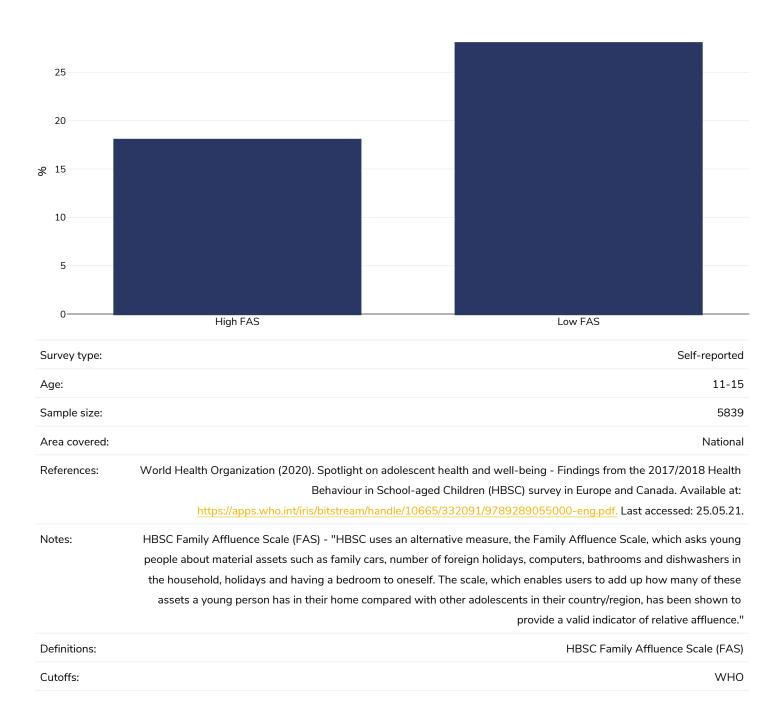
HBSC Family Affluence Scale (FAS)

Cutoffs: WHO



#### Girls, 2017-2018

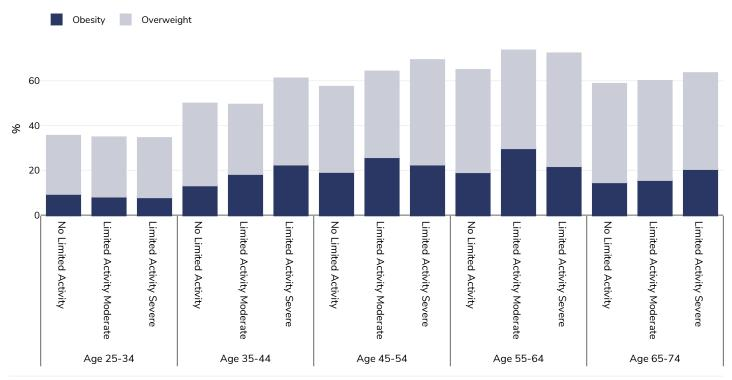
Overweight or obesity





# Overweight/obesity by age and limited activity

### Adults, 2014



Survey type:

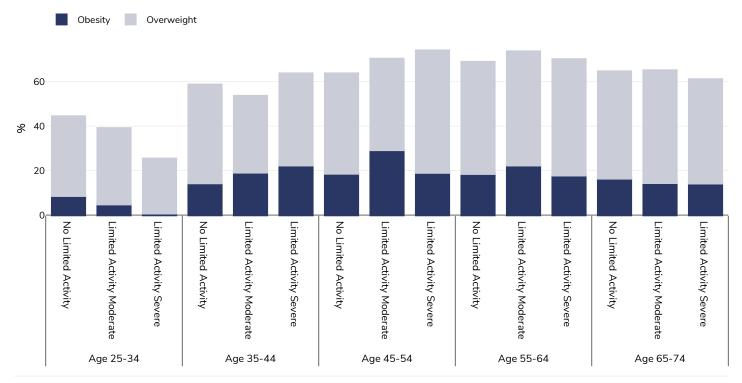
Area covered:

References:

Eurostat 2014 available at <a href="https://appsso.eurostat.ec.europa.eu/nui/submitViewTableAction.do">https://appsso.eurostat.ec.europa.eu/nui/submitViewTableAction.do</a> (last accessed 06.10.21)



### Men, 2014



Survey type: Self-reported

Area covered: National

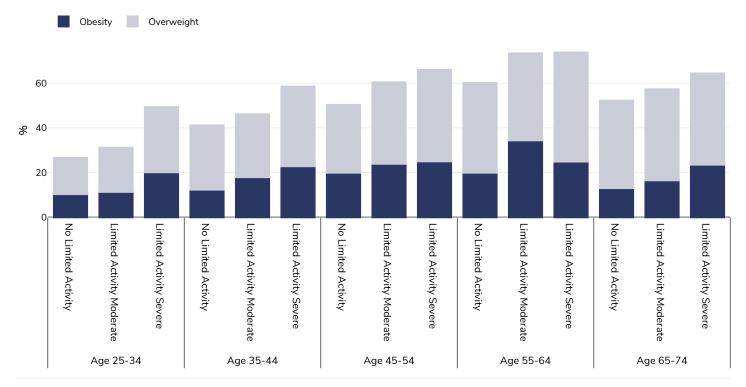
References:

 $Eurostat\ 2014\ available\ at\ {\color{blue} \underline{https://appsso.eurostat.ec.europa.eu/nui/submitViewTableAction.do}}\ (last\ accessed\ available\ at\ {\color{blue} \underline{https://appsso.eurostat.ec.europa.eu/nui/submitViewTableAction.do}}$ 

06.10.21)



### Women, 2014



Survey type: Self-reported

Area covered: National

References:

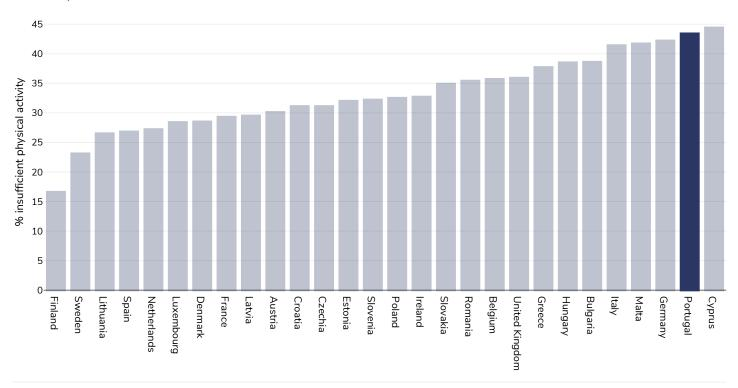
Eurostat 2014 available at <a href="https://appsso.eurostat.ec.europa.eu/nui/submitViewTableAction.do">https://appsso.eurostat.ec.europa.eu/nui/submitViewTableAction.do</a> (last accessed

06.10.21)



# Insufficient physical activity

### Adults, 2016



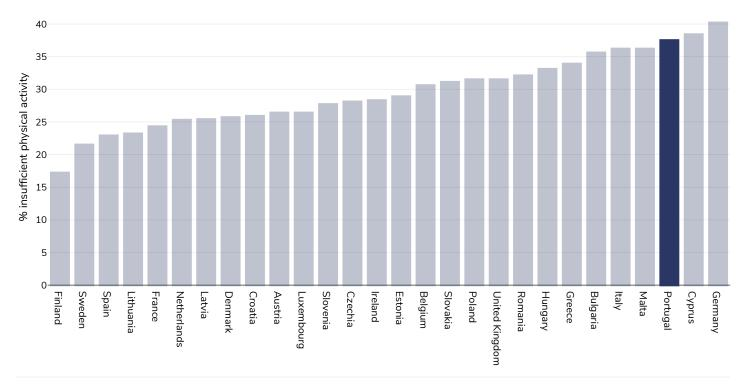
References:

Guthold R, Stevens GA, Riley LM, Bull FC. Worldwide trends in insufficient physical activity from 2001 to 2016: a pooled analysis of 358 population-based surveys with 1.9 million participants. Lancet 2018 <a href="http://dx.doi.org/10.1016/S2214-">http://dx.doi.org/10.1016/S2214-</a>

109X(18)30357-7

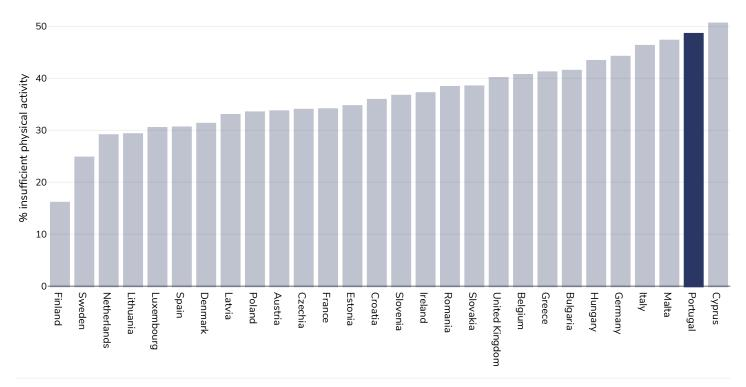


#### Men, 2016



References: Guthold R, Stevens GA, Riley LM, Bull FC. Worldwide trends in insufficient physical activity from 2001 to 2016: a pooled analysis of 358 population-based surveys with 1.9 million participants. Lancet 2018 <a href="http://dx.doi.org/10.1016/S2214-109X">http://dx.doi.org/10.1016/S2214-109X</a>(18)30357-7

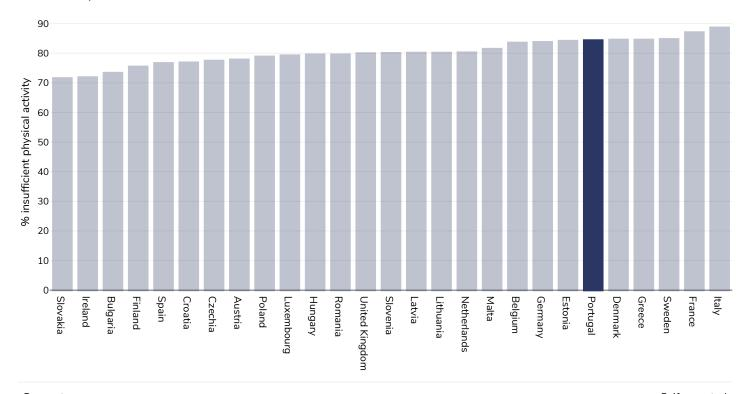




References: Guthold R, Stevens GA, Riley LM, Bull FC. Worldwide trends in insufficient physical activity from 2001 to 2016: a pooled analysis of 358 population-based surveys with 1.9 million participants. Lancet 2018 <a href="http://dx.doi.org/10.1016/S2214-109X">http://dx.doi.org/10.1016/S2214-109X</a>(18)30357-7



#### Children, 2016



Survey type: Self-reported
Age: 11-17

References:

Global Health Observatory data repository, World Health Organisation,

https://apps.who.int/gho/data/node.main.A893ADO?lang=en (last accessed 16.03.21)

Notes:

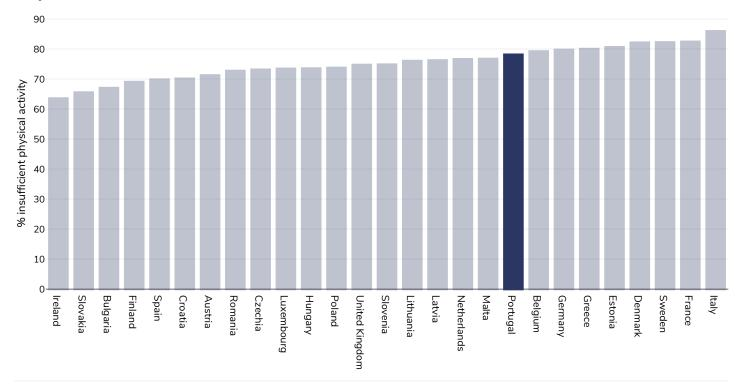
% of school going adolescents not meeting WHO recommendations on Physical Activity for Health, i.e. doing less than 60 minutes of moderate- to vigorous-intensity physical activity daily.

Definitions:

% Adolescents insufficiently active (age standardised estimate)



#### Boys, 2016



Survey type:	Self-reported
Age:	11-17

References:

Global Health Observatory data repository, World Health Organisation,

https://apps.who.int/gho/data/node.main.A893ADO?lang=en (last accessed 16.03.21)

Notes:

% of school going adolescents not meeting WHO recommendations on Physical Activity for Health, i.e. doing less than 60 minutes of moderate- to vigorous-intensity physical activity daily.

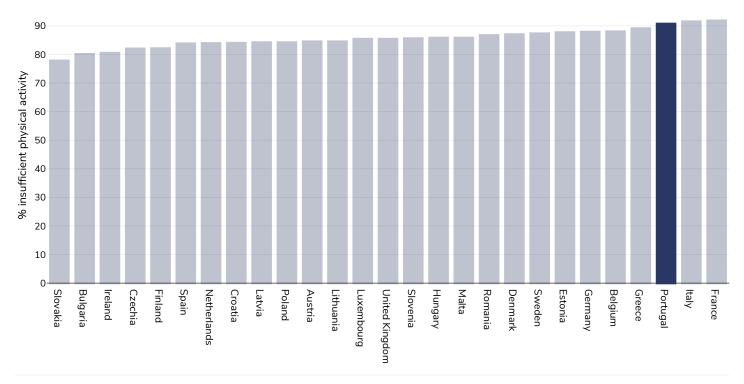
Definitions:

% Adolescents insufficiently active (age standardised estimate)



## Girls, 2016

Definitions:



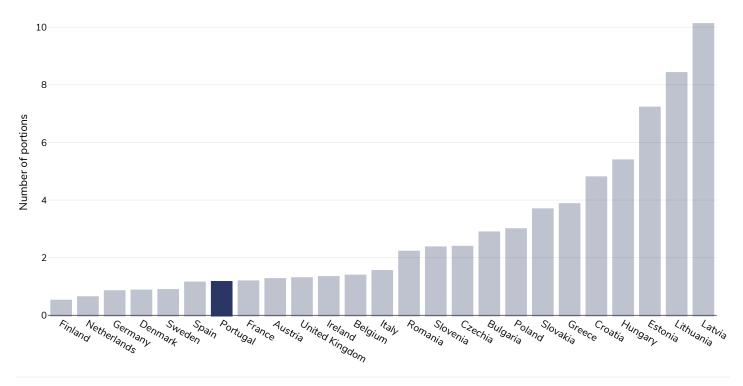
Survey type:	Self-reported
Age:	11-17
References:	Global Health Observatory data repository, World Health Organisation, <a href="https://apps.who.int/gho/data/node.main.A893ADO?lang=en">https://apps.who.int/gho/data/node.main.A893ADO?lang=en</a> (last accessed 16.03.21)
Notes:	% of school going adolescents not meeting WHO recommendations on Physical Activity for Health, i.e. doing less than 60 minutes of moderate- to vigorous-intensity physical activity daily.

% Adolescents insufficiently active (age standardised estimate)



# Sugar consumption

#### Adults, 2016



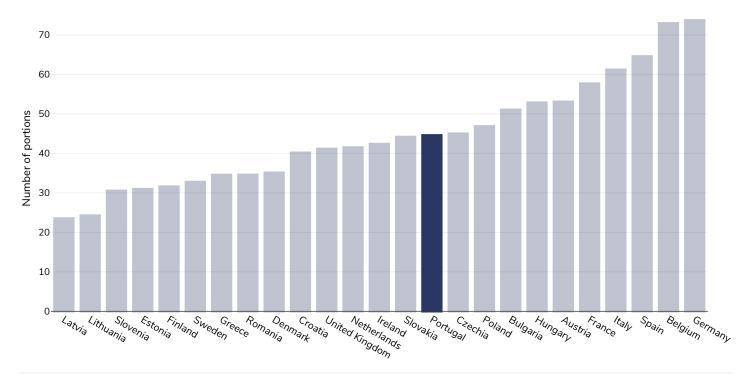
References: Source: Euromonitor International

Definitions: Sugar consumption (Number of 500g sugar portions/person/month)



# Estimated per capita sugar sweetened beverages intake

#### Adults, 2016



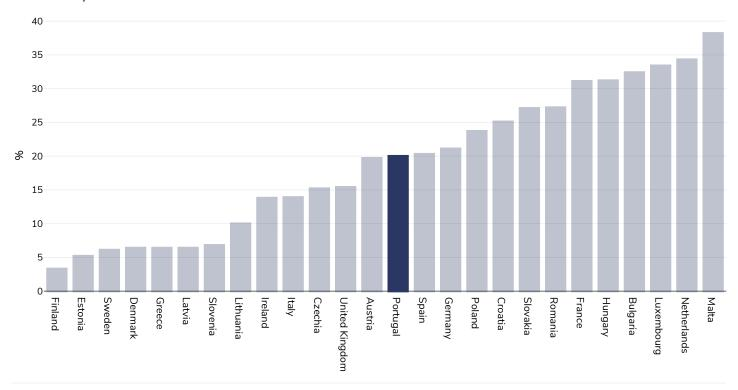
References:

Source: Euromonitor International



## Prevalence of at least daily carbonated soft drink consumption

#### Children, 2014



Survey type: Measured

References:

World Health Organization. (2017). Adolescent obesity and related behaviours: Trends and inequalities in the who european region, 2002-2014: observations from the Health Behavior in School-aged Children (HBSC) WHO collaborative cross-national study (J. Inchley, D. Currie, J. Jewel, J. Breda, & V. Barnekow, Eds.). World Health Organization. Sourced from

Food Systems Dashboard <a href="http://www.foodsystemsdashboard.org">http://www.foodsystemsdashboard.org</a>

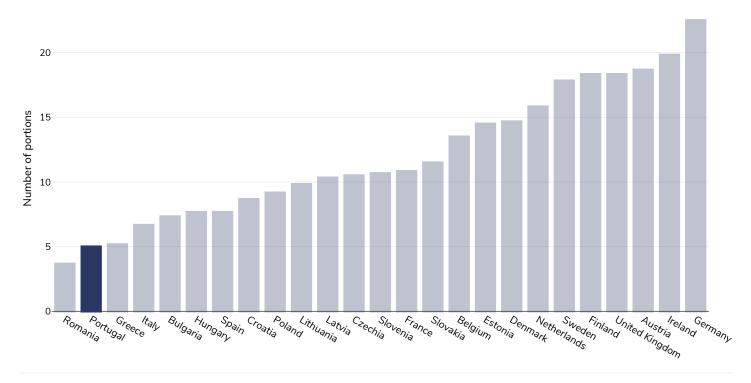
Notes: 15-year-old adolescents

Definitions: Prevalence of at least daily carbonated soft drink consumption (% of at least daily carbonated soft drink consumption)



# Prevalence of confectionery consumption

#### Adults, 2016



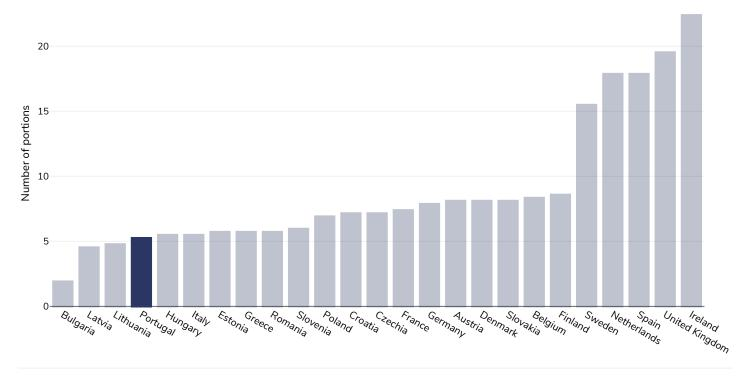
References: Source: Euromonitor International

Definitions: Prevalence of confectionery consumption (Number of 50g confectionery portions/person/month)



# Prevalence of sweet/savoury snack consumption

#### Adults, 2016



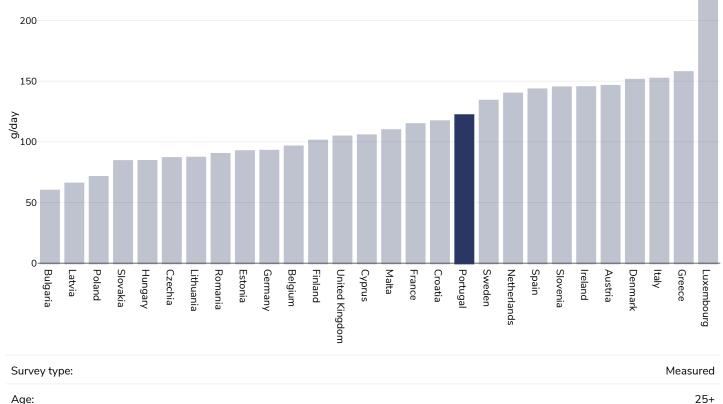
References: Source: Euromonitor International

Definitions: Prevalence of sweet/savoury snack consumption (Number of 35g sweet/savoury snack portions/person/month)



# Estimated per capita fruit intake

#### Adults, 2017



Age:

References:

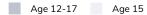
Global Burden of Disease, the Institute for Health Metrics and Evaluation <a href="http://ghdx.healthdata.org/">http://ghdx.healthdata.org/</a>
Definitions:

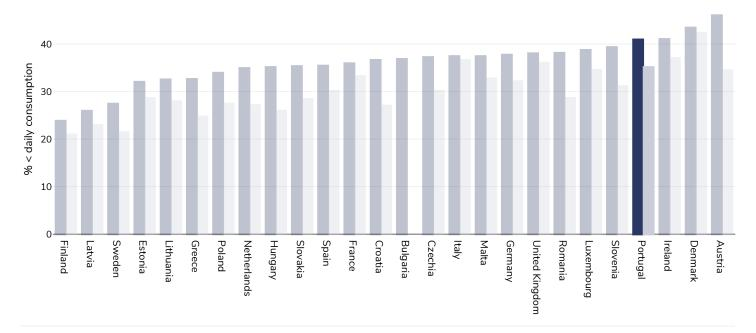
Estimated per-capita fruit intake (g/day)



# Prevalence of less than daily fruit consumption

#### Children, 2014





Survey type: Measured

References:

Global School-based Student Health Surveys. Beal et al (2019). Global Patterns of Adolescent Fruit, Vegetable, Carbonated Soft Drink, and Fast-food consumption: A meta-analysis of global school-based student health surveys. Food and Nutrition Bulletin. <a href="https://doi.org/10.1177/0379572119848287">https://doi.org/10.1177/0379572119848287</a>. Sourced from Food Systems Dashboard

 $\underline{\text{http://www.foodsystemsdashboard.org/food-system}}$ 

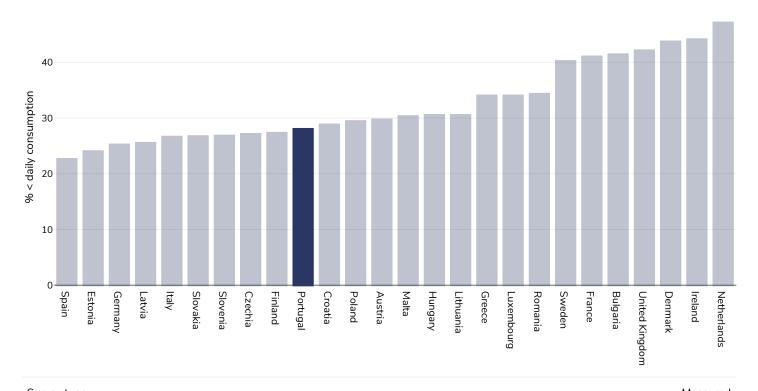
Definitions:

Prevalence of less-than-daily fruit consumption (% less-than-daily fruit consumption)



# Prevalence of less than daily vegetable consumption

#### Children, 2014



Survey type: Measured

Age: 12-17

References:

Beal et al. (2019). Global Patterns of Adolescent Fruit, Vegetable, Carbonated Soft Drink, and Fast-food consumption: A meta-analysis of global school-based student health surveys. Food and Nutrition Bulletin.

 $\underline{\text{https://doi.org/10.1177/0379572119848287}} \text{ sourced from Food Systems Dashboard}$ 

 $\underline{\text{http://www.foodsystemsdashboard.org/food-system}}$ 

Definitions:

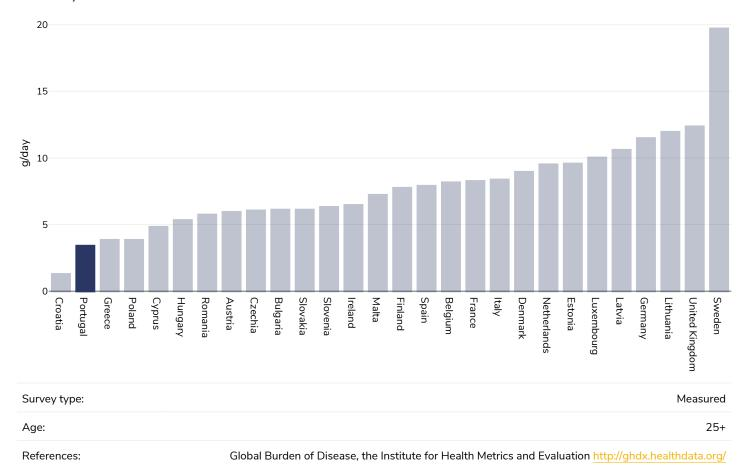
Prevalence of less-than-daily vegetable consumption (% less-than-daily vegetable consumption)



# Estimated per-capita processed meat intake

#### Adults, 2017

Definitions:

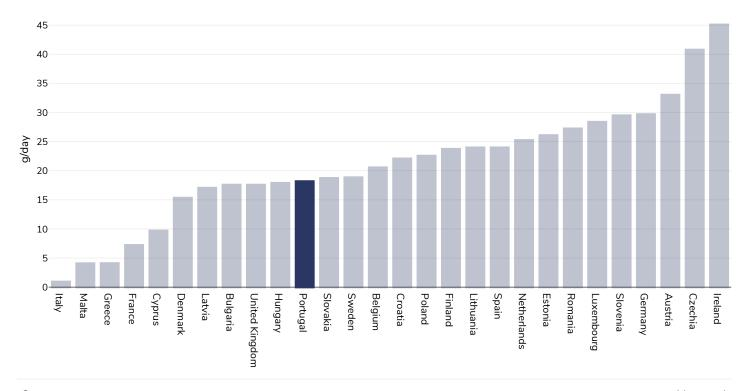


Estimated per-capita processed meat intake (g per day)



# Estimated per capita whole grains intake

## Adults, 2017

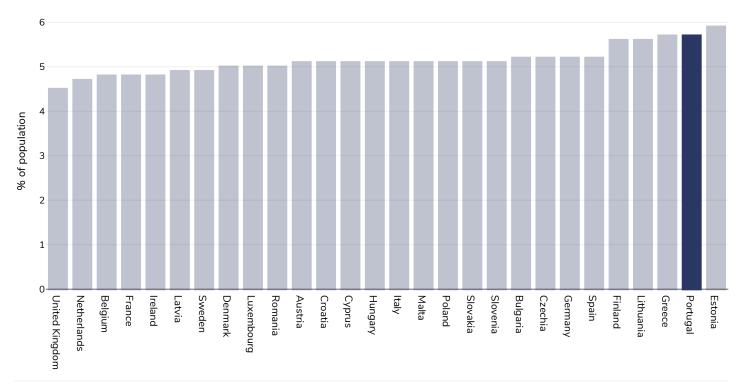


Survey type:	Measured
Age:	25+
References:	Global Burden of Disease, the Institute for Health Metrics and Evaluation <a href="http://ghdx.healthdata.org/">http://ghdx.healthdata.org/</a>
Definitions:	Estimated per-capita whole grains intake (g/day)



# Mental health - depression disorders

#### Adults, 2015



References:

Prevalence data from Global Burden of Disease study 2015 (<a href="http://ghdx.healthdata.org">http://ghdx.healthdata.org</a>) published in: Depression and Other Common Mental Disorders: Global Health Estimates. Geneva: World Health Organization; 2017. Licence: CC BY-NC-SA 3.0 IGO.

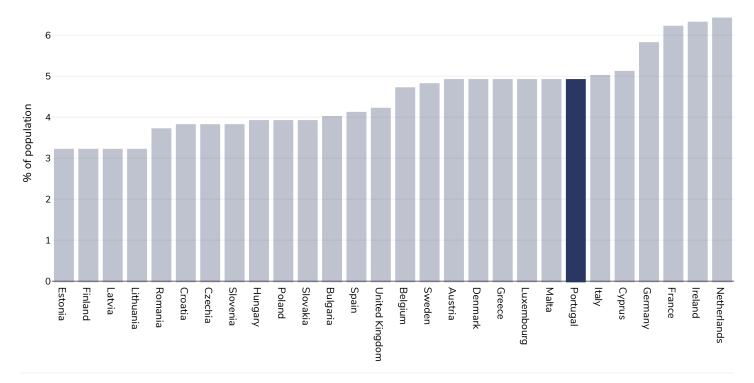
Definitions:

% of population with depression disorders



# Mental health - anxiety disorders

#### Adults, 2015



References:

Prevalence data from Global Burden of Disease study 2015 (<a href="http://ghdx.healthdata.org">http://ghdx.healthdata.org</a>) published in: Depression and Other Common Mental Disorders: Global Health Estimates. Geneva: World Health Organization; 2017. Licence: CC BY-NC-SA 3.0 IGO.

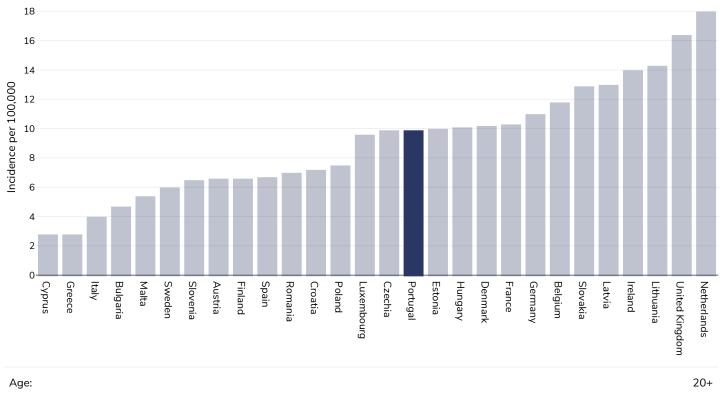
Definitions:

% of population with anxiety disorders



# Oesophageal cancer

#### Men, 2020



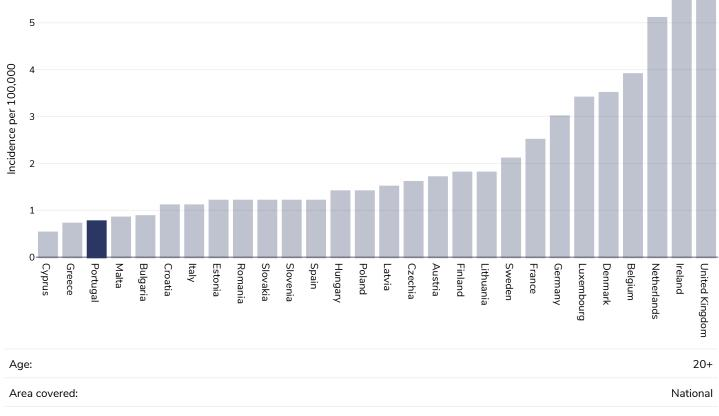
Area covered: National

Ferlay J, Ervik M, Lam F, Colombet M, Mery L, Piñeros M, Znaor A, Soerjomataram I, Bray F (2020). Global Cancer References: Observatory: Cancer Today. Lyon, France: International Agency for Research on Cancer. Available from:

https://gco.iarc.fr/today, accessed 10.01.2287

Definitions: Age-standardized indicence rates per 100 000





References:

Ferlay J, Ervik M, Lam F, Colombet M, Mery L, Piñeros M, Znaor A, Soerjomataram I, Bray F (2020). Global Cancer Observatory: Cancer Today. Lyon, France: International Agency for Research on Cancer. Available from:

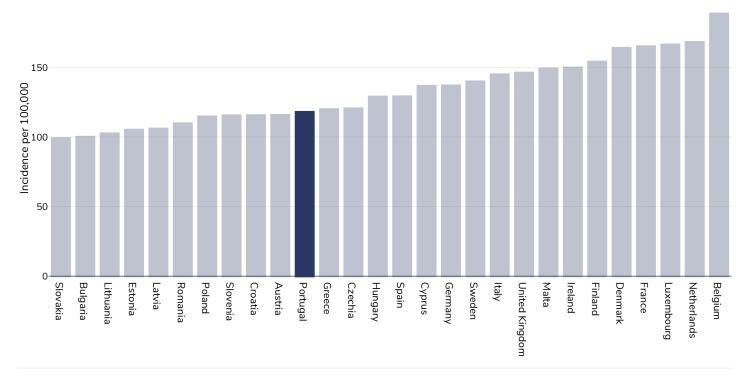
https://gco.iarc.fr/today, accessed 10.01.2287

Definitions:



#### **Breast cancer**

#### Women, 2020



Age: 20+

Area covered: National

References:

Ferlay J, Ervik M, Lam F, Colombet M, Mery L, Piñeros M, Znaor A, Soerjomataram I, Bray F (2020). Global Cancer Observatory: Cancer Today. Lyon, France: International Agency for Research on Cancer. Available from:

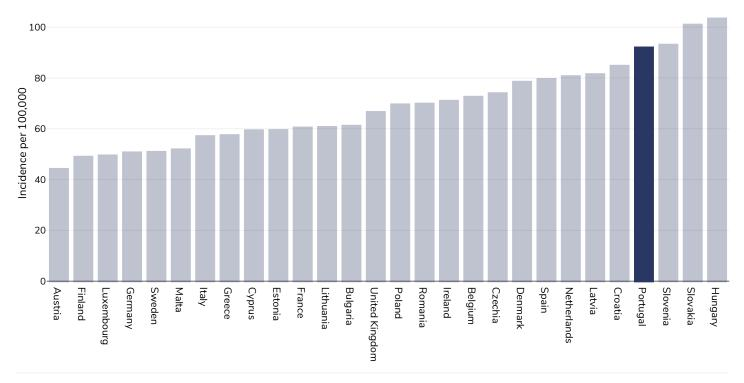
https://gco.iarc.fr/today, accessed 10.01.2287

Definitions:



#### **Colorectal cancer**

#### Men, 2020



Age: 20+

Area covered: National

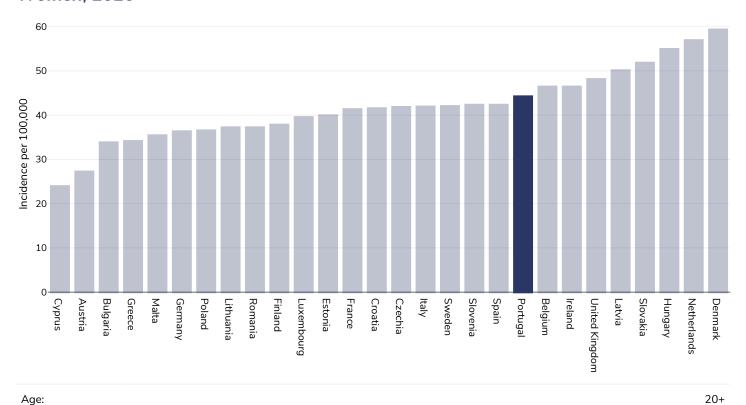
References:

Ferlay J, Ervik M, Lam F, Colombet M, Mery L, Piñeros M, Znaor A, Soerjomataram I, Bray F (2020). Global Cancer Observatory: Cancer Today. Lyon, France: International Agency for Research on Cancer. Available from:

https://gco.iarc.fr/today, accessed 10.01.2287

Definitions:





Age:

National Area covered:

References:

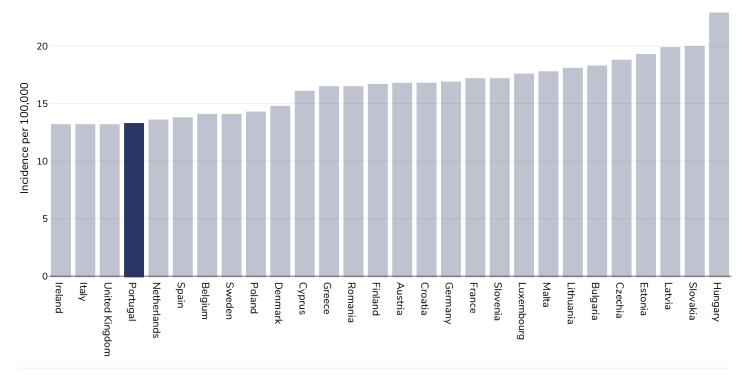
Definitions:

Ferlay J, Ervik M, Lam F, Colombet M, Mery L, Piñeros M, Znaor A, Soerjomataram I, Bray F (2020). Global Cancer Observatory: Cancer Today. Lyon, France: International Agency for Research on Cancer. Available from: https://gco.iarc.fr/today, accessed 10.01.2287



#### Pancreatic cancer

#### Men, 2020



Age: 20+

Area covered: National

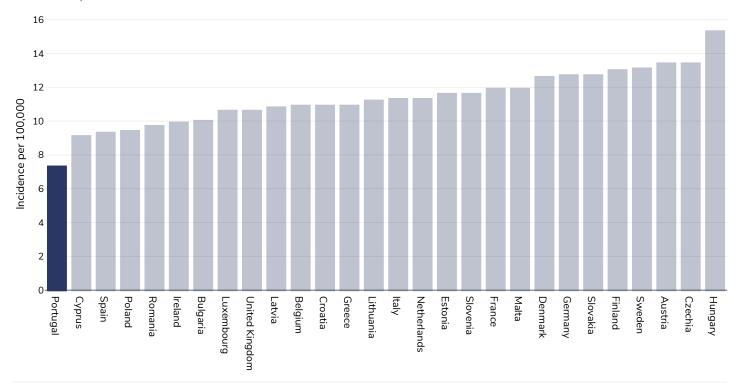
References:

Ferlay J, Ervik M, Lam F, Colombet M, Mery L, Piñeros M, Znaor A, Soerjomataram I, Bray F (2020). Global Cancer Observatory: Cancer Today. Lyon, France: International Agency for Research on Cancer. Available from:

https://gco.iarc.fr/today, accessed 10.01.2287

Definitions:





Age: 20+

Area covered: National

References:

Ferlay J, Ervik M, Lam F, Colombet M, Mery L, Piñeros M, Znaor A, Soerjomataram I, Bray F (2020). Global Cancer Observatory: Cancer Today. Lyon, France: International Agency for Research on Cancer. Available from:

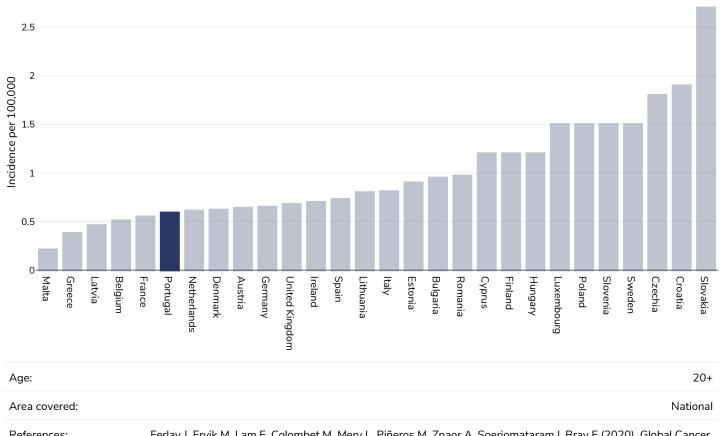
https://gco.iarc.fr/today, accessed 10.01.2287

Definitions:



#### Gallbladder cancer

#### Men, 2020



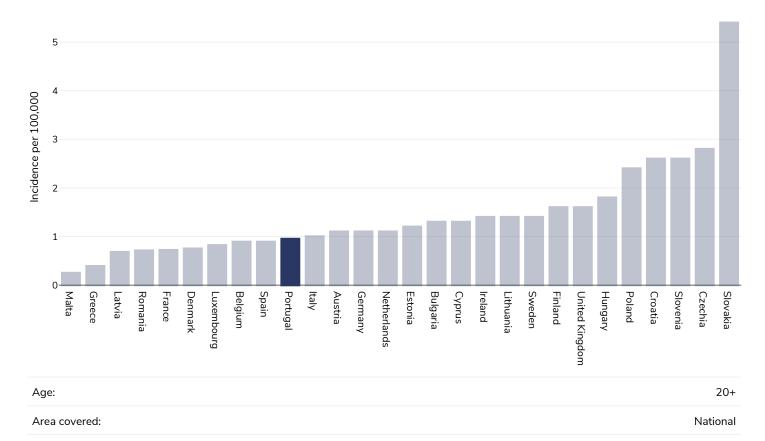
References:

Ferlay J, Ervik M, Lam F, Colombet M, Mery L, Piñeros M, Znaor A, Soerjomataram I, Bray F (2020). Global Cancer Observatory: Cancer Today. Lyon, France: International Agency for Research on Cancer. Available from:

https://gco.iarc.fr/today, accessed 10.01.2287

Definitions:





References:

Ferlay J, Ervik M, Lam F, Colombet M, Mery L, Piñeros M, Znaor A, Soerjomataram I, Bray F (2020). Global Cancer Observatory: Cancer Today. Lyon, France: International Agency for Research on Cancer. Available from:

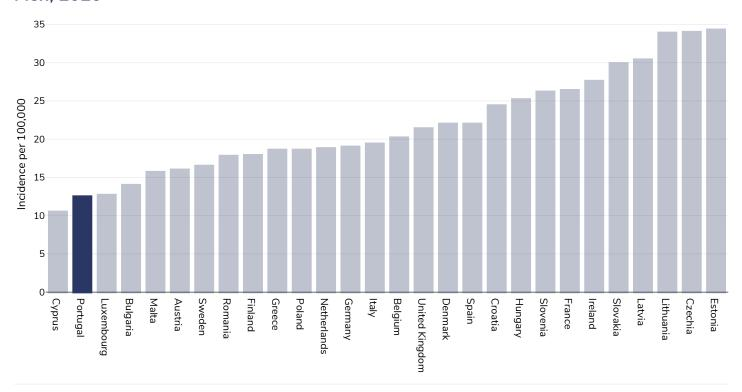
https://gco.iarc.fr/today, accessed 10.01.2287

Definitions:



## Kidney cancer

#### Men, 2020



Age: 20+

Area covered: National

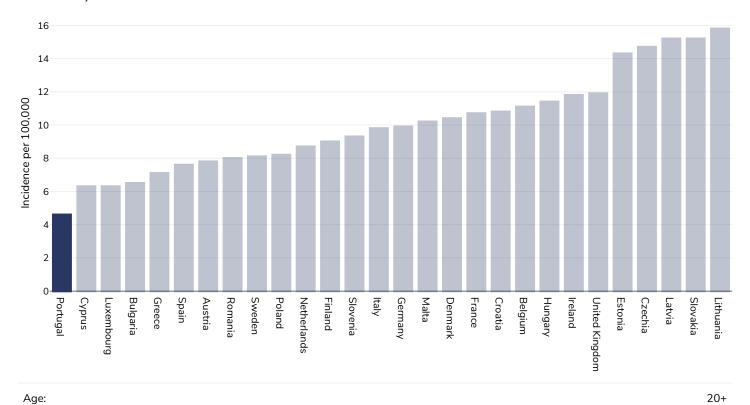
References:

Ferlay J, Ervik M, Lam F, Colombet M, Mery L, Piñeros M, Znaor A, Soerjomataram I, Bray F (2020). Global Cancer Observatory: Cancer Today. Lyon, France: International Agency for Research on Cancer. Available from:

https://gco.iarc.fr/today, accessed 10.01.2287

Definitions:





References:

Area covered:

Ferlay J, Ervik M, Lam F, Colombet M, Mery L, Piñeros M, Znaor A, Soerjomataram I, Bray F (2020). Global Cancer Observatory: Cancer Today. Lyon, France: International Agency for Research on Cancer. Available from:

https://gco.iarc.fr/today, accessed 10.01.2287

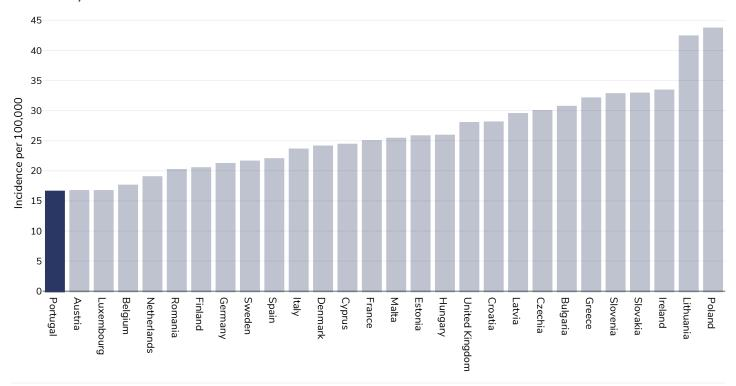
National

Definitions:



#### Cancer of the uterus

#### Women, 2020



Age: 20+

Area covered: National

References:

Ferlay J, Ervik M, Lam F, Colombet M, Mery L, Piñeros M, Znaor A, Soerjomataram I, Bray F (2020). Global Cancer Observatory: Cancer Today. Lyon, France: International Agency for Research on Cancer. Available from:

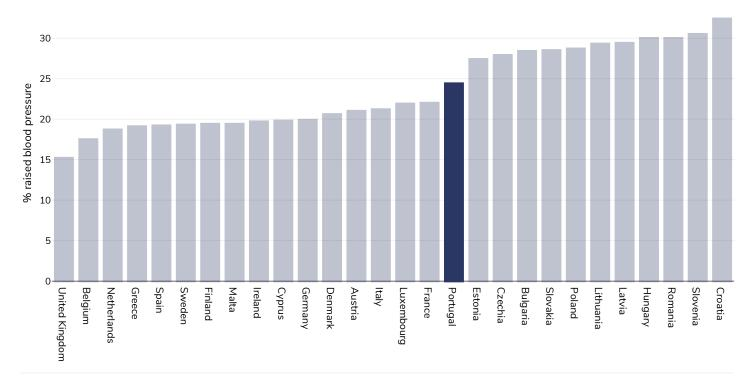
https://gco.iarc.fr/today, accessed 10.01.2287

Definitions:



# Raised blood pressure

#### Adults, 2015



References:

Global Health Observatory data repository, World Health Organisation,

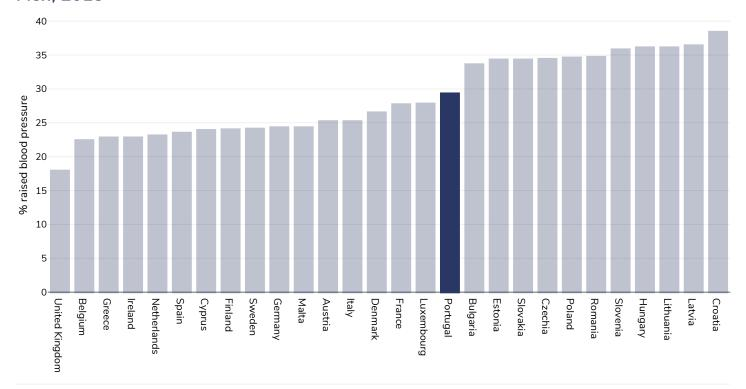
http://apps.who.int/gho/data/node.main.A875?lang=en

Definitions:

Age Standardised estimated % Raised blood pressure 2015 (SBP>=140 OR DBP>=90).



#### Men, 2015



References:

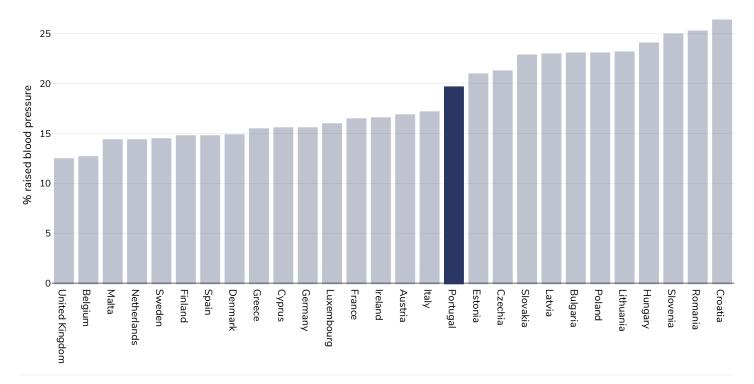
Global Health Observatory data repository, World Health Organisation,

http://apps.who.int/gho/data/node.main.A875?lang=en

Definitions:

Age Standardised estimated % Raised blood pressure 2015 (SBP>=140 OR DBP>=90).





References:

Global Health Observatory data repository, World Health Organisation,

http://apps.who.int/gho/data/node.main.A875?lang=en

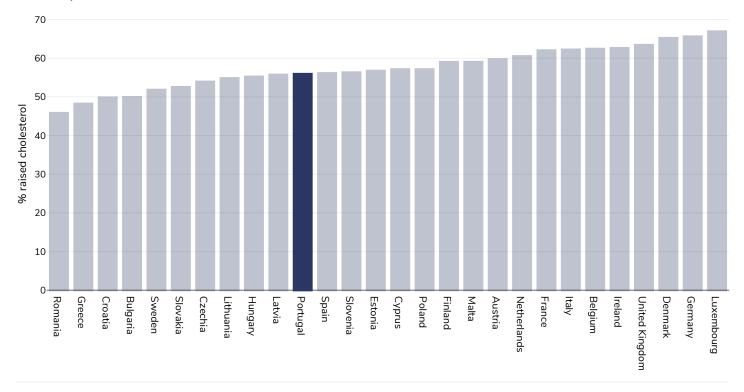
Definitions:

Age Standardised estimated % Raised blood pressure 2015 (SBP>=140 OR DBP>=90).



#### Raised cholesterol

#### Adults, 2008



References:

Global Health Observatory data repository, World Health Organisation,

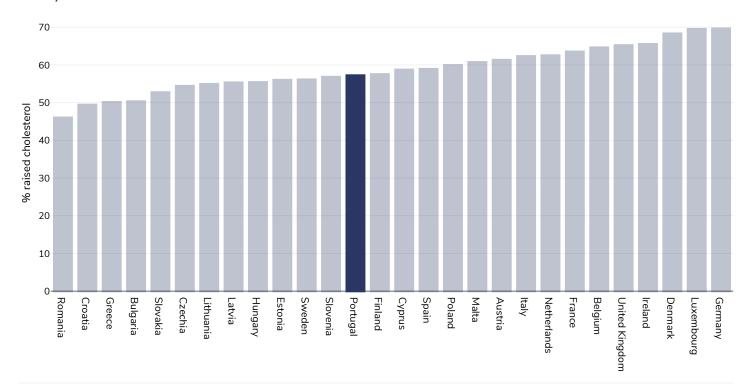
http://apps.who.int/gho/data/node.main.A885

Definitions:

% Raised total cholesterol (>= 5.0 mmol/L) (age-standardized estimate).



#### Men, 2008



References:

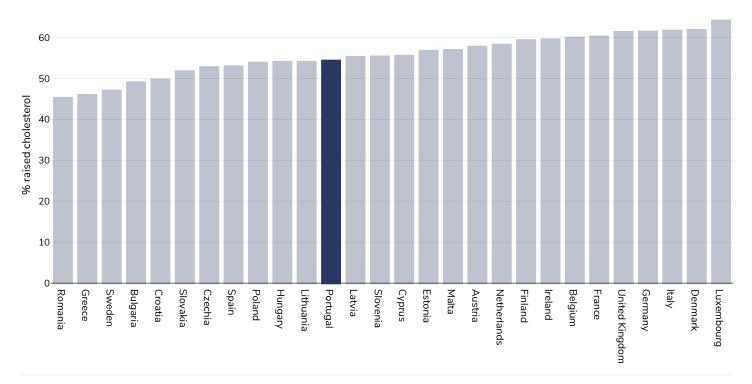
Global Health Observatory data repository, World Health Organisation,

http://apps.who.int/gho/data/node.main.A885

Definitions:

% Raised total cholesterol (>= 5.0 mmol/L) (age-standardized estimate).





References:

Global Health Observatory data repository, World Health Organisation,

http://apps.who.int/gho/data/node.main.A885

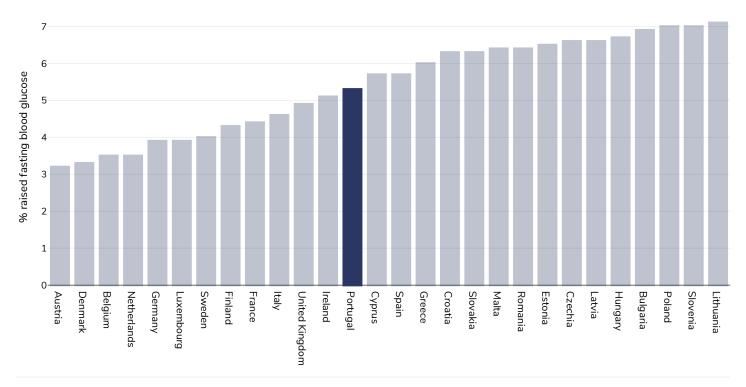
Definitions:

% Raised total cholesterol (>= 5.0 mmol/L) (age-standardized estimate).



# Raised fasting blood glucose

#### Men, 2014



References:

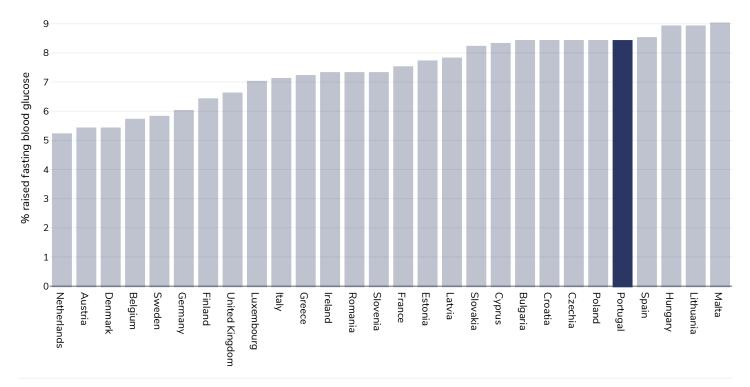
Global Health Observatory data repository, World Health Organisation,

http://apps.who.int/gho/data/node.main.A869?lang=en

Definitions:

Age Standardised % raised fasting blood glucose (>= 7.0 mmol/L or on medication).





References:

Global Health Observatory data repository, World Health Organisation,

http://apps.who.int/gho/data/node.main.A869?lang=en

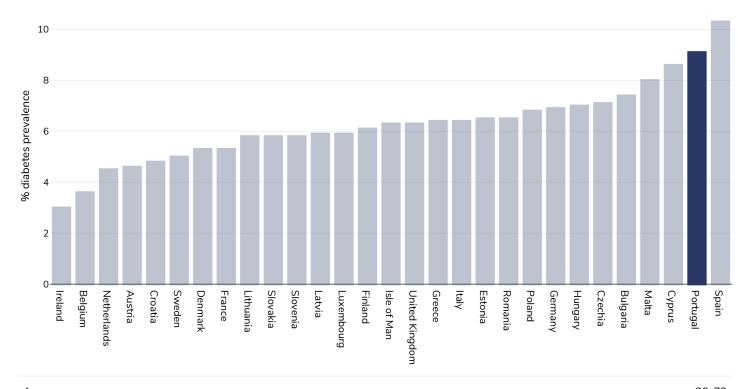
Definitions:

Age Standardised % raised fasting blood glucose (>= 7.0 mmol/L or on medication).



# **Diabetes prevalence**

#### Adults, 2021



Age: 20-79

Area covered: National

References: Reproduced with kind permission International Diabetes Federation. IDF Diabetes Atlas, 10th edn. Brussels,

Belgium:International Diabetes Federation, 2021. http://www.diabetesatlas.org

Definitions: Age-adjusted comparative prevalence of diabetes, %



## **Contextual factors**

**Disclaimer:** These contextual factors should be interpreted with care. Results are updated as regularly as possible and use very specific criteria. The criteria used and full definitions are available for download at the bottom of this page.



#### Labelling

Is there mandatory nutrition labelling?	<b>✓</b>
Front-of-package labelling?	✓v
Back-of-pack nutrition declaration?	<b>✓</b>
Color coding?	✓v
Warning label?	×





# Regulation and marketing

Are there fiscal policies on unhealthy products?	<b>~</b>
Tax on unhealthy foods?	×
Tax on unhealthy drinks?	<b>~</b>
Are there fiscal policies on healthy products?	X
Subsidy on fruits?	×
Subsidy on vegetables?	×
Subsidy on other healthy products?	×
Mandatory limit or ban of trans fat (all settings)?	<b>~</b>
Mandatory limit of trans fats in place (all settings)?	<b>~</b>
Ban on trans-fats or phos in place (all settings)?	×
Are there any mandatory policies/marketing restrictions on the promotion of unhealthy food/drinks to children?	<b>~</b>
Mandatory restriction on broadcast media?	<b>~</b>
Mandatory restriction on non-broadcast media?	<b>~</b>
Voluntary policies/marketing restrictions on the promotion of unhealthy food/drinks to children?	×
Are there mandatory standards for food in schools?	X
Are there any mandatory nutrient limits in any manufactured food products?	<b>~</b>
Nutrition standards for public sector procurement?	<b>~</b>





# Political will and support

National obesity strategy or nutrition and physical activity national strategy?	<b>~</b>
National obesity strategy?	×
National childhood obesity strategy?	×
Comprehensive nutrition strategy?	~
Comprehensive physical activity strategy?	<b>~</b>
Evidence-based dietary guidelines and/or RDAs?	<b>✓</b>
National target(s) on reducing obesity?	<b>~</b>
Guidelines/policy on obesity treatment?	<b>~</b>
Promotion of breastfeeding?	<b>~</b>
Monitoring and surveillance	
Monitoring of the prevalence and incidence for the main obesity-related NCDs and risk factors?	<b>~</b>
Within 5 years?	~
Governance and resource	
Multi-sectoral national co-ordination mechanism for obesity or nutrition (including obesity)?	×

Key











Unknown

Last updated June 23, 2023

PDF created on May 18, 2024